

# **Converged Personal Network Service Requirements**

Candidate Version 1.0 –17 November 2009

Open Mobile Alliance OMA-RD-CPNS-V1\_0-20091117-C

Use of this document is subject to all of the terms and conditions of the Use Agreement located at http://www.openmobilealliance.org/UseAgreement.html.

Unless this document is clearly designated as an approved specification, this document is a work in process, is not an approved Open Mobile Alliance<sup>TM</sup> specification, and is subject to revision or removal without notice.

You may use this document or any part of the document for internal or educational purposes only, provided you do not modify, edit or take out of context the information in this document in any manner. Information contained in this document may be used, at your sole risk, for any purposes. You may not use this document in any other manner without the prior written permission of the Open Mobile Alliance. The Open Mobile Alliance authorizes you to copy this document, provided that you retain all copyright and other proprietary notices contained in the original materials on any copies of the materials and that you comply strictly with these terms. This copyright permission does not constitute an endorsement of the products or services. The Open Mobile Alliance assumes no responsibility for errors or omissions in this document.

Each Open Mobile Alliance member has agreed to use reasonable endeavours to inform the Open Mobile Alliance in a timely manner of Essential IPR as it becomes aware that the Essential IPR is related to the prepared or published specification. However, the members do not have an obligation to conduct IPR searches. The declared Essential IPR is publicly available to members and non-members of the Open Mobile Alliance and may be found on the "OMA IPR Declarations" list at <a href="http://www.openmobilealliance.org/ipr.html">http://www.openmobilealliance.org/ipr.html</a>. The Open Mobile Alliance has not conducted an independent IPR review of this document and the information contained herein, and makes no representations or warranties regarding third party IPR, including without limitation patents, copyrights or trade secret rights. This document may contain inventions for which you must obtain licenses from third parties before making, using or selling the inventions. Defined terms above are set forth in the schedule to the Open Mobile Alliance Application Form.

NO REPRESENTATIONS OR WARRANTIES (WHETHER EXPRESS OR IMPLIED) ARE MADE BY THE OPEN MOBILE ALLIANCE OR ANY OPEN MOBILE ALLIANCE MEMBER OR ITS AFFILIATES REGARDING ANY OF THE IPR'S REPRESENTED ON THE "OMA IPR DECLARATIONS" LIST, INCLUDING, BUT NOT LIMITED TO THE ACCURACY, COMPLETENESS, VALIDITY OR RELEVANCE OF THE INFORMATION OR WHETHER OR NOT SUCH RIGHTS ARE ESSENTIAL OR NON-ESSENTIAL.

THE OPEN MOBILE ALLIANCE IS NOT LIABLE FOR AND HEREBY DISCLAIMS ANY DIRECT, INDIRECT, PUNITIVE, SPECIAL, INCIDENTAL, CONSEQUENTIAL, OR EXEMPLARY DAMAGES ARISING OUT OF OR IN CONNECTION WITH THE USE OF DOCUMENTS AND THE INFORMATION CONTAINED IN THE DOCUMENTS.

© 2009 Open Mobile Alliance Ltd. All Rights Reserved. Used with the permission of the Open Mobile Alliance Ltd. under the terms set forth above.

# **Contents**

1. SCOPE	(INFORMATIVE)	5
2. REFER	ENCES	6
	RMATIVE REFERENCES	
	ORMATIVE REFERENCES	
	NOLOGY AND CONVENTIONS	
	NVENTIONS	
	FINITIONS	
	DUCTION (INFORMATIVE)	
	LEVANT ACTORS IN THE CONTEXT OF CPNS	
5. RELEA	SE DESCRIPTION (INFORMATIVE)	11
5.1 VE	RSION 1.0	11
6. REQUI	REMENTS (NORMATIVE)	12
6.1 Hid	GH-LEVEL FUNCTIONAL REQUIREMENTS	12
6.1.1	Security	
6.1.2	Charging	14
6.1.3	Administration and Configuration	
6.1.4	Quality of Service	15
6.1.5	Interoperability	15
6.1.6	Privacy	
<b>6.2</b> Ov	ERALL SYSTEM REQUIREMENTS	16
APPENDIX	A. CHANGE HISTORY (INFORMATIVE)	17
	PROVED VERSION HISTORY	
	AFT/CANDIDATE VERSION 1.0 HISTORY	
APPENDIX	,	
	LTIPLE DELIVERY CONTENT CHANNELS FROM A PN GW (MOBILE HANDSET) TO A PN DEVICE	
B.1.1	Short Description	
B.1.2	Market benefits	
	TENDED PERSONAL AREA NETWORKS	
B.2.1	Short Description	
B.2.2	Market benefits	
B.3 Co B.3.1	NTENT DELIVERY TO A PN DEVICE	
	Market benefits	
	OVIDING MULTIPLE SERVICES SIMULTANEOUSLY FOR MULTIPLE PN DEVICES	
B.4.1	Short Description	
B.4.2	Market benefits	
	RVICE GROUP	
B.5.1	Short Description	
B.5.2	Market benefits	
B.6 Lo	CAL-AREA PEER-TO-PEER NETWORKS	
B.6.1	Short Description	27
B.6.2	Market benefits	27
B.7 Usi	ER STATISTICS	28
B.7.1	Short Description	
B.7.2	Market benefits	28
	TESTATION OF PERSONAL USER PROPERTIES	
B.8.1	Short Description	
B.8.2	Market benefits	30

B.9 REMOTE PNE CONNECTION	30
B.9.1 Short Description	
B.9.2 Market benefits	
B.10 ZONE BASED SERVICE	
B.10.1 Short Description	
APPENDIX C. MAPPING OF DEFINITIONS	35
Figures	
Figure 1 CPNS Enabler- Actors diagram	10
Figure 2: High level diagram showing the flow between cellular network and WPAN using multiple channels.	22
Figure 3: High level diagram showing the flow for contents delivery between cellular network and WPAN	24
Figure 4: High level diagram showing the flow for simultaneous multiple Services between cellular network at WPAN	
Figure 5: High level diagram showing the flow for the Service Group between cellular network and WPAN	26
Figure 6 User Statistics	28
Figure 7 Example Message Transaction Flow	29
Figure 8: High level diagram showing Remote PNE connection	31
Figure 9 High level diagram showing the flow for Zone Based Service	33
Tables	
Table 1: High-Level Functional Requirements	13
Table 2: High-Level Functional Requirements – Security Items	13
Table 3: High-Level Functional Requirements – Authentication Items	14
Table 4: High-Level Functional Requirements – Authorization Items	14
Table 5: High-Level Functional Requirements – Data Integrity Items	14
Table 6: High-Level Functional Requirements – Confidentiality Items	14
Table 7: High-Level Functional Requirements – Charging Items	15
Table 8: High-Level Functional Requirements – Administration and Configuration Items	15
Table 9: High-Level Functional Requirements – Quality of Service Items	
Table 10: High-Level Functional Requirements – Interoperability Items	
Table 11: High-Level Functional Requirements – Privacy Items	
Table 12: Overall System Requirements	16

# 1. Scope

# (Informative)

This Requirement Document (RD) contains use cases and defines the requirements for the Converged Personal Network Service-CPNS.

The CPNS Enabler enables CPNS entities in a personal network (PN) to consume services within that PN, services from and to other PNs, and services provided by service providers outside the PN.

### 2. References

### 2.1 Normative References

[RFC2119] "Key words for use in RFCs to Indicate Requirement Levels", S. Bradner, March 1997,

URL:http://www.ietf.org/rfc/rfc2119.txt

### 2.2 Informative References

IOMA – CPNSI Converged Personal Network Service (CPNS) BoF - 27 Mar 2008

URL: http://www.openmobilealliance.org/

[OMADICT] "Dictionary for OMA Specifications", Version 2.7, Open Mobile Alliance<sup>TM</sup>,

OMA-ORG-Dictionary-V2 7, URL:http://www.openmobilealliance.org/

[OMA – Presence] "Presence", Open Mobile Alliance<sup>TM</sup>, OMA-TS-Presence\_SIMPLE-V2\_0-20081223-C

URL: http://www.openmobilealliance.org/

[OMA – Privacy] "Privacy", Open Mobile Alliance<sup>TM</sup>, OMA-RRP-Privacy-V1\_0-20070807-A

URL: http://www.openmobilealliance.org/

[3GPP TS 22.004] 3GPP TS 22.004 V8.0.0 (2006-12) "General on supplementary services (Release 8)"

[3GPP TR 21.905] "Vocabulary for 3GPP Specifications"

E.g. 3GPP TR 21.905 (Release 9)

http://www.3gpp.org/ftp/Specs/html-info/21905.htm

[3GPP TR 22.944] "Report on service requirements for UE functionality split".

E.g. 3GPP TS 22.994 (Release 8)

http://www.3gpp.org/ftp/Specs/html-info/22004.htm

[3GPP TS 22.004] "General on supplementary services"

E.g. 3GPP TS 22.004 (Release 8)

http://www.3gpp.org/ftp/Specs/html-info/22004.htm

[3GPP TS 22.101] "Service aspects; Service principles"

E.g. 3GPP TS 22.101 (Release 9)

http://www.3gpp.org/ftp/Specs/html-info/22101.htm

[3GPP TS 22.105] "Service aspects; Services and service capabilities"

E.g. 3GPP TS 22.105 (Release 9)

http://www.3gpp.org/ftp/Specs/html-info/22105.htm

[3GPP TS 22.259] "Service requirements for Personal Network Management (PNM); Stage 1"

E.g. 3GPP TS 22.259 (Release 9)

http://www.3gpp.org/ftp/Specs/html-info/22259.htm

[3GPP TS 23.259] "Personal Network Management (PNM); Procedures and information flows"

E.g. 3GPP TS 23.259 (Release 9)

http://www.3gpp.org/ftp/Specs/html-info/23259.htm

[3GPP TS 24.259] Personal Network Management (PNM); Stage 3

E.g. 3GPP TS 24.259 (Release 8)

http://www.3gpp.org/ftp/Specs/html-info/24259.htm

### 3. Terminology and Conventions

#### 3.1 Conventions

The key words "MUST", "MUST NOT", "REQUIRED", "SHALL", "SHALL NOT", "SHOULD", "SHOULD NOT", "RECOMMENDED", "MAY", and "OPTIONAL" in this document are to be interpreted as described in [RFC2119].

All sections and appendixes, except "release description", "Scope" and "Introduction", are normative, unless they are explicitly indicated to be informative.

The definitions from OMA CPNS partly overlap the definitions in other standards bodies, in particular the 3GPP PNM work (as defined in 3GPP TS 22.259, TS 23.259, TS 24.259). A mapping of the OMA definitions to the definitions in 3GPP can be found in Appendix C.

#### **Definitions** 3.2

A Device [OMADICT] which can operate in different Modes simultaneously in the Personal Network. **CPNS Device** 

CPNS Devices are assumed to have capabilities to process, store and/or render content, as well as to have

communication interfaces that enable them to perform in different Modes in Personal Networks.

Is a functional entity that provides resources to CPNS entities either in response to requests or in a Push **CPNS Server** 

mode. In addition, it interacts with other external entities, such as Content Provider Server etc., for the

purpose of service provisioning.

**CPNS** User The CPNS User is the person who uses CPNS Service using PNE(s)

**Delivery Channels** Channels used for delivering customized content between PN GW and PNE(s) or between PNE(s)

themselves.

**External Entity** An entity not specified by the CPNS Enabler

**Interactive Service** Interactive Service is the Service in which the user continuously interacts by providing inputs in order to

change the content in real time

Mode There are three identified Modes for CPNS Devices: PN GW, CPNS Server and PNE. The Modes CPNS

Devices can operate in depend on their capabilities.

**Overlay Network** A virtual network which is built on top of an existing underlying network. Nodes in an Overlay Network

can reach each other through multiple physical or logical links in the underlying network.

PAN Personal Area Network

Peer-to-Peer Network A network of connected PNE(s) where:

The PNE(s) form an Overlay Network, and

The process of establishing and maintaining connectivity between PNE(s) is handled mainly by the

PNE(s) themselves, and

The PNE(s) can both offer and receive Services.

A collection of devices available to a CPNS User to consume and produce Services. All devices within a Personal Network (PN)

PN can be linked to a PN GW. A PN is a non-static collection and will vary over time. A PN consists at a minimum of a device acting in PN GW mode and another device acting in PNE mode.

Personal Network Element (PNE)

A functional entity making up a Personal Network. It may be used either to consume or provide content and/or Services (simultaneously or separately).

Personal Network Gateway (PN GW) A functional entity which by interconnecting entities that reside in personal networks and wide area networks, instantiates a converged network that provides CPNS services. A PN GW at the device level enables a PNE to connect to a CPNS Server as well as other PNE in a same or another PN. This implies using a global network, such as a mobile network. At the service level, the PN GW manages the service access to and from PNEs, and the communication of capabilities information and statistics to the CPNS

**PN Inventory** List of PN(s) and devices belonging to a PN or multiple PNs

Service See [OMA-DICT]

A selection from the portfolio of offerings made available by a Service Provider.

**Service Group** A set of PNE(s) and PN-GW(s) that share Services, data and applications between themselves

**Zone** Specific geographic area

**Zone based service** The certain CPNS service to be provided in a specific zone where the zone PN GW covers

**Zone PN GW** The PN GW which provides a unique service/content in a zone

### 3.3 Abbreviations

**CPNS** Converged Personal Network Service

ME Mobile Equipment
MT Mobile Termination
OMA Open Mobile Alliance

PLMN Public Land Mobile Network
PNE Personal Network Element
PNM Personal Network Management

TE Terminal Equipment
UE User Equipment

**USIM** Universal Subscriber Identity Module

### 4. Introduction

### (Informative)

Users are increasingly connecting their devices to short-range Personal Networks (PNs) such as home networks, in-car networks and body area networks. Connecting these PNs to other networks can greatly extend the accessibility of the devices, or *Personal Network Elements* (PNE(s)), in the PNs, enabling a number of compelling Services, including access by PNE(s) to Services outside the PN (e.g. a Bluetooth-connected Personal Media Player (PMP) uses your cell phone's WAN connection to receive a video streamed from the Internet).

The goal of the OMA Converged Personal Network Services (CPNS) enabler is to provide application-layer support for ubiquitous access to Services in a *converged network*, which is a collection of individual networks that are interconnected by means of *PN Gateway* (PN GW) devices (in the example above, the cell phone assumes the role of a PN GW that converges the Bluetooth and cellular networks to enable video to be streamed to the PMP from a network server).

The CPNS Enabler facilitates access by devices in a PN to application or content Services that are available either locally in one or more other PNE(s), or residing in other networks, including other PNs or network elements accessed via a cellular or other WAN technology. The main objective of the enabler is to allow the PNE(s) that are part of the PN to access Services outside of the PN and for those PNE(s) to offer Services to PNE(s) in other networks. The CPNS Enabler provides a wide range of functionality to support converged-network Services, including (but not limited to) end-to-end management of Service sessions, Service publication and discovery, tailoring of Service characteristics based on PNE capabilities, remote management of PNE configuration data and firmware/software, collection of CPNS usage statistics, security and charging.

This enabler considers the interfaces and interactions between the key entities of the CPNS Enabler.

The main CPNS Enabler entities are:

- CPNS Server
- PN GW
- PNE

<u>CPNS Server</u> is an entity of CPNS Enabler that replies to requests from PN GW and ensures that the appropriate application is selected and appropriate content is provided to the PNE(s)

<u>PN GW</u> serves as an intermediary entity between the PNE(s) and other networks that forwards the requests from the PNE(s) to the other networks and the other way around

<u>PNE(s)</u> are PN entities that are connected to the PN GW and between each other and are used for rendering the content received from the PN GW or from each other. PNE(s) can also offer content and other Services to PNE(s) in the same PN and to entities in other networks.

The CPNS Enabler will support both the PN-to-cellular/WAN model and the Peer-to-Peer model.

Note: It is relevant to emphasise that the CPNS Enabler entities are described here more in the context of functionality than as physical network elements. For example, the CPNS Service discovery functionality could reside in the CPNS Server in PN-to-WAN/Cellular implementations, and in the PN GW in Peer-to-Peer implementations

### 4.1 Relevant Actors in the context of CPNS

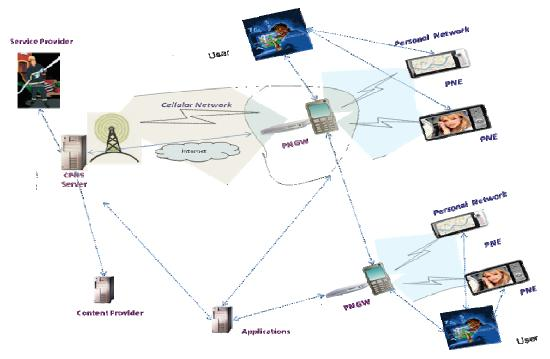


Figure 1 CPNS Enabler- Actors diagram

The <u>Content Provider</u> provides content to CPNS Users via the CPNS Enabler.

The <u>Service Provider</u> provides the CPNS Service to CPNS Users. Service Provider manages the CPNS Enabler User Profile data, based on different information, such as user related, device related and Service related information. Service Provider configures and maintains the CPNS Enabler and may have some other roles such as providing billing Service, subscription etc.

The Applications which may reside on the device and on the network provide functions to support the CPNS.

The <u>CPNS User</u> consumes the content provided by the Content Provider. The CPNS User exposes, modifies his/her CPNS User information, device information, context and preferences.

# 5. Release description

# (Informative)

#### 5.1 Version 1.0

This first version specifies the CPNS requirements and describes some Use Cases.

The CPNS Enabler facilitates access by PNE(s) to services/contents that are available either locally or residing in other networks, including those offered by other devices or network elements accessible via a cellular or other WAN technology.

This first version introduces the CPNS Enabler, specifies the definitions of each actor and specifies the main Requirements (High-Level Functional requirements, Security, Charging, Administration, Configuration, Usability, Interoperability and Privacy).

# 6. Requirements

# (Normative)

# 6.1 High-Level Functional Requirements

Label	Description	Release
CPNS-HLF-001	The CPNS Enabler SHALL be able to assure that multiple Delivery Channels are supported by CPNS entities in parallel.	CPNS 1.0
CPNS-HLF-002	The CPNS Enabler SHALL enable the CPNS User to manage these different multiple channels, i.e. to stop, start and switch between them.	CPNS 1.0
CPNS-HLF-003	The CPNS Enabler SHALL enable a CPNS entity to advertise the Services it offers, and discover and access the Services that are offered by other CPNS entities which belong to the same or different PNs.	CPNS 1.0
CPNS-HLF-004	The CPNS Enabler SHOULD allow CPNS Devices for changing Modes (e.g. in case that they are behaving as PNE(s) or PN Gateways) adaptively in terms of performing functions for the efficient use of device resources.	CPNS 1.0
	<b>Informational Note</b> : In the context of this requirement, a CPNS Device is considered capable of changing Modes.	
CPNS-HLF-005	It SHOULD be possible for the CPNS Enabler to be informed about the current operational Mode of the CPNS Devices (e.g. behavior as PNE or PN Gateway) so that the network resources can be utilized more efficiently.	CPNS 1.0
CPNS-HLF-006	The CPNS Enabler SHALL support the functionality for managing the Service history of the PNE(s) (e.g. used for charging, resuming, and gathering statistics of Services).	CPNS 1.0
CPNS-HLF-007	The CPNS Enabler SHALL find out the device capabilities of the PN GW(s) and PNE(s).	CPNS 1.0
CPNS-HLF-008	The CPNS Enabler SHALL be able to provision the PN gateway and the PNE(s).	CPNS 1.0
CPNS-HLF-009	The CPNS Enabler SHALL be able to request application, content and Services from the content provider or Service provider based on capabilities of PN GWs and PNE(s).	CPNS 1.0
CPNS-HLF-010	The CPNS Enabler SHALL be able to specify the destination of Services when using CPNS Service (e.g., requesting, transmitting).	CPNS 1.0
CPNS-HLF-011	The CPNS Enabler SHALL be able to create a Service Group for the PNE(s).	CPNS 1.0
CPNS-HLF-012	The CPNS Enabler SHALL be able to invite the PNE(s) for a Service Group.	CPNS 1.0
CPNS-HLF-013	The CPNS Enabler SHALL enable PNE(s) to provide data during the Interactive Service.	CPNS 1.0
CPNS-HLF-014	The CPNS Enabler SHALL support aggregation and distribution of data for the Interactive Service in the same Service Group.	CPNS 1.0
CPNS-HLF-015	The CPNS Enabler MAY use the work of other standards organisations when relevant for CPNS, as appropriate.	CPNS 1.0
CPNS-HLF-016	The CPNS Enabler SHALL support the PN to make its status (including willingness, reachability etc) available to other interested CPNS entities.	CPNS 1.0
CPNS-HLF-017	The CPNS Enabler SHOULD have the ability to utilize the capabilities of a Presence Enabler for status information (including willingness, reachability etc).	CPNS 1.0
CPNS-HLF-018	The CPNS Enabler SHOULD support subscription to the status (including willingness, reachability, etc) of other users' PNs and be notified about status changes of those PNs.	CPNS 1.0
CPNS-HLF-019	The CPNS Enabler SHALL be able to support simultaneous delivery to different PNEs	CPNS 1.0
CPNS-HLF-020	CPNS Enabler SHOULD enable seamless switching of PNE(s) while providing or consuming Services. The switching can be triggered by events like (not limited to) battery exhaustion, user willingness.	CPNS 1.0

CPNS-HLF-021	CPNS Enabler SHOULD enable seamless switching of PN-Gateways. The switching can be triggered by events like (not limited to) battery exhaustion, user willingness.	CPNS 1.0
CPNS-HLF-022	The CPNS Enabler SHALL support deployment of applications relevant to CPNS.	CPNS 1.0
CPNS-HLF-023	The CPNS Enabler SHALL support the registration of PN and devices and Services in the PN.	CPNS 1.0
CPNS- HLF-024	The CPNS Enabler SHALL support storing and maintaining the information of Services and PN Inventory.	CPNS 1.0
CPNS- HLF-025	The CPNS Enabler SHALL support delivery of the information of devices and PN Inventory, when requested.	CPNS 1.0
CPNS- HLF-026	The CPNS Enabler SHALL support the zone based Service.	CPNS 1.0
CPNS- HLF-027	The CPNS Enabler SHALL support the periodic search to discover the PNE(s) in a zone if the CPNS User has opted in to be discovered by Zone PN GW.	CPNS 1.0
CPNS- HLF-028	The CPNS Enabler SHALL enable the zone PN GW to advertise its existence and Service to PNE(s), when entering the zone.	CPNS 1.0
CPNS- HLF-029	The CPNS Enabler SHALL enable to provide Service(s) through the zone PN GW without request from the PNE.	CPNS 1.0
CPNS- HLF-030	The CPNS Enabler SHALL provide mechanisms to share Services, data and applications only among members of the Service Group.	CPNS 1.0
CPNS- HLF-031	The CPNS Enabler SHALL be able to remove a PNE from a Service Group.	CPNS 1.0
CPNS- HLF-032	The CPNS Enabler SHALL be able to remove a Service Group.	CPNS 1.0
CPNS-HLF-033	The CPNS Enabler SHALL be able to support forwarding of content from one PNE to another or to multiple PNE(s).	CPNS 1.0
CPNS-HLF-034	The CPNS Enabler SHALL support device management functionalities for PNE and PN GW by interacting with device management server, in collaboration with CPNS Server.	CPNS 1.0
CPNS-HLF-035	The device management for PNE(s) SHALL be performed through PN GW.	CPNS 1.0
CPNS-HLF-036	The CPNS Enabler SHALL be able to identify CPNS entities, PN(s) and Service Group(s).	CPNS 1.0
CPNS-HLF-037	The CPNS Enabler SHOULD support delivery of copyright-protected contents to PNE(s).	CPNS 1.0
CPNS-HLF-038	The CPNS Enabler SHALL provide data to the specified PNE(s) in the same Service Group.	CPNS 1.0

**Table 1: High-Level Functional Requirements** 

## 6.1.1 Security

Label	Description	Release
CPNS-SEC-001	The CPNS Enabler SHALL support secure delivery of application and/or content Service data to the PNE(s).	CPNS 1.0
CPNS-SEC-002	The CPNS Enabler SHALL support various security mechanisms for each PNE and for each Service.	CPNS 1.0
CPNS-SEC-003	The CPNS Enabler SHALL be able to use keys needed to support confidentiality, integrity protection, and authenticity.	CPNS 1.0
CPNS-SEC-004	The CPNS Enabler SHALL support secure storage of data (e.g., validated user properties).	CPNS 1.0

Table 2: High-Level Functional Requirements – Security Items

#### 6.1.1.1 Authentication

Label	Description	Release
CPNS-AUC-001	The CPNS Enabler MUST be able to support the authentication of CPNS Users, CPNS entities and/or External Entities which request access to CPNS related information and/or Services.	CPNS 1.0
CPNS-AUC-002	The CPNS Enabler MAY support validation of certificates for certain use cases, such as the attestation of personal user information.	CPNS 1.0

Table 3: High-Level Functional Requirements – Authentication Items

### 6.1.1.2 Authorization

Label	Description	Release
CPNS-AUZ-001	The CPNS enabler SHALL be able to authorize the CPNS Users and CPNS Entities, e.g.	CPNS 1.0
	PN gateways, PNEs etc, when requesting access to CPNS services.	
CPNS-AUZ-002	The CPNS enabler SHALL be able to authorize the CPNS Users and CPNS Entities, e.g.	CPNS 1.0
	PN gateways, PNEs etc, when requesting access to CPNS services	

Table 4: High-Level Functional Requirements – Authorization Items

### 6.1.1.3 Data Integrity

Label	Description	Release
CPNS-DIT-001	The CPNS Enabler SHALL support integrity of data.	CPNS 1.0
CPNS-DIT-002	The CPNS Enabler SHALL support data integrity in protecting against accidental or intentional changes to CPNS-related data transmission, by ensuring that changes to the data are detectable.	CPNS 1.0

Table 5: High-Level Functional Requirements - Data Integrity Items

### 6.1.1.4 Confidentiality

Label	Description	Release
CPNS-CON-001	The CPNS Enabler SHALL support encryption of messages.	CPNS 1.0
CPNS-CON-002	The CPNS Enabler SHALL support decryption of messages.	CPNS 1.0
CPNS-CON-003	The CPNS Enabler SHALL support data confidentiality that ensures transmitted	CPNS 1.0
	information is not made available to unauthorised individuals or entities.	

Table 6: High-Level Functional Requirements - Confidentiality Items

### 6.1.2 Charging

Label	Description	Release
CPNS-CHG-001	The CPNS Enabler SHALL support means to charge differently for Service usage (within the same Service Group or individually; this also applies for simultaneous Service delivery), based on, for example, user identity, the users Service subscriptions, device type or capability, provided Service quality, and the type of the consumed Services; and	CPNS 1.0
	for acting in different roles, such as PN Gateway or PNE.	

CPNS-CHG-002	The charging MUST use standardized mechanisms.	CPNS 1.0
CPNS-CHG-003	The CPNS Enabler SHALL enable the charging for delivery of information to third	CPNS 1.0
	parties.	

Table 7: High-Level Functional Requirements – Charging Items

### 6.1.3 Administration and Configuration

Label	Description	Release
CPNS- ADM-001	The CPNS Users SHALL have the possibility of multiple subscriptions with different Service providers. For example, a CPNS User may own a mobile phone subscription with Service provider A, while the in-car communication unit has been supplied as part of an agreement of the car manufacturer with operator B, and the family's broadband access Services are delivered by operator C.	CPNS 1.0
CPNS-ADM-002	The CPNS Enabler SHALL be able to respond to queries for information about capabilities and usage statistics of PN(s) and PNE(s) from a Content Provider.	CPNS 1.0
CPNS-ADM-003	The CPNS Enabler SHOULD support collection of usage data from the CPNS Users and specific devices for the purpose of creating statistics.	CPNS 1.0
CPNS-ADM-004	The matching of PNE and PN capabilities and required capabilities MAY be automated, to facilitate the delivery of Services.	CPNS 1.0

Table 8: High-Level Functional Requirements – Administration and Configuration Items

### 6.1.4 Quality of Service

Label	Description	Release
CPNS- QoS-001	The CPNS Enabler SHOULD provide mechanisms to ensure that the quality of the user	CPNS 1.0
	experience is maintained.	

Table 9: High-Level Functional Requirements - Quality of Service Items

### 6.1.5 Interoperability

Label	Description	Release
CPNS- INT-001	The CPNS Enabler SHALL allow CPNS Users to access any Service (i.e. user-managed or operator-managed Services as well as 3rd party Services) on any suitable device (i.e. a device matching the capabilities required to consume the Service) and within any network island (e.g. home, car, hotspot, hotel, friend's place or office).	CPNS 1.0
CPNS- INT-002	The CPNS Enabler SHALL be able to interoperate with consumer electronics devices, which are using well-established and widely deployed standards other than those specified in the CPNS Enabler for device discovery, device profile, and multimedia Service delivery; and deliver multimedia Services to and from them.  Informational Note: This requirement will be further detailed as the interoperability functionality is defined during the technical specification phase.	CPNS 1.0

Table 10: High-Level Functional Requirements – Interoperability Items

### 6.1.6 Privacy

Label	Description	Release
CPNS-PRIV-001	The CPNS Enabler SHALL ensure user privacy.	CPNS 1.0
CPNS-PRIV-002	The privacy requirements in [OMA-Privacy] SHALL be applied to the CPNS Enabler.	CPNS 1.0
CPNS-PRIV-003	The CPNS User SHALL be able to configure privacy policies for the management of data pertaining to user's Personal Network.	CPNS 1.0
CPNS-PRIV-004	The CPNS Enabler SHALL support the CPNS Users to verify whether they accept the collection of their usage data.	CPNS 1.0
CPNS-PRIV-005	The CPNS Enabler SHALL support the CPNS Users to cancel the collection of their usage data.	CPNS 1.0
CPNS-PRIV-006	The CPNS Enabler SHALL be able to protect personal user information when transmitting and performing a test on it.	CPNS 1.0

Table 11: High-Level Functional Requirements - Privacy Items

# 6.2 Overall System Requirements

Label	Description	Release
CPNS-SYS-001	It SHALL be possible for CPNS Enabler to be deployed in Peer-to-Peer Networks.	CPNS 1.0
CPNS-SYS-002	The CPNS Enabler SHOULD support aggregation and reporting of the CPNS Users' usage data into anonymized usage statistics at predefined intervals and/or asynchronously.	CPNS 1.0
CPNS-SYS-003	The CPNS Enabler SHOULD support reporting of statistics to authorized receiving parties.	CPNS 1.0

**Table 12: Overall System Requirements** 

# Appendix A. Change History

# (Informative)

# A.1 Approved Version History

Reference	Date	Description	
n/a	n/a	No prior version -or- No previous version within OMA	
OMA-xxyyz-V1_0-20021001-A	01 Oct 2002	Initial document to address the basic starting point	
		Ref TP Doc# OMA-TP-2002-1234-xxyyzForApproval	
OMA-xxyyz-V1_1-20030405-A	05 Apr 2003	description of changed	
		Ref TP Doc# OMA-TP-2003-0321-xxyyzV1_1forApproval	

# A.2 Draft/Candidate Version 1.0 History

Document Identifier	Date	Sections	Description
OMA-RD-CPNS-V1_0	28 Oct 2008		Skeleton
	6 Jan 2009		CR added:
		6.1	OMA-REQ-CPNS-2008-0020R02-CR_CPNS_Functional_Modules
		B.1; 6.2	OMA-REQ-CPNS-2008-0032-
			CR_Use_Case_Multiple_applications_from_PN_Gateway_Devices_to_a_P
			N_Device
		B.2	OMA-REQ-CPNS-2008-0035-CR_Extended_PAN_Use_Case
		6.1	OMA-REQ-CPNS-2008-0045R01-CR_CPNS_RD_Functional_Modules
	7 Jan 2009		CR added
	/ Jan 2009	6.2	OMA-REO-CPNS-2008-0032R01-
		0.2	CR_Use_Case_Multiple_applications_from_PN_Gateway_Devices_to_a_P N_Device
			OMA-REQ-CPNS-2008-0035R01-CR Extended PAN Use Case
	15 Jan 2009	3.2; 3.3; 3.1;	OMA-REQ-CPNS-2008-0018R03-INP_3GPP_PNM_DEF
	13 Jan 2009	Appendix C	OMA-REQ-CLINS-2000-0018R03-INL_SGL1_LINM_DEL
		B.3 Added; 6.2; 6.2.1; 6.2.1.2; 6.2.2;	OMA-REQ-CPNS-2008-0046R03-CR_Content_Delivery_to_a_PN_Device
		B.4 Added; 6.2; 6.2.1; 6.2.2;	OMA-REQ-CPNS-2008-0047R03- CR_Simultaneous_Multiple_Services_for_Multiple_PN_Devices
		B.5 Added; 6.2; 6.2.2;	OMA-REQ-CPNS-2008-0048R03-CR_Group_Service
		4; 6.2; 6.2.2; 6.2.3; 6.2.5; 2.2	OMA-REQ-CPNS-2008-0037R02-CR_CR_RD_PNM_UC_REQ
	26 Jan 2009	3.3	Update the Abbreviations (alphabetical order)
		6.2	Update the numbers of CPNS -HLF (001 and 018)
		6.2.1	Update the numbers of CPNS -SEC (002 and 003)
		6.2.1.2	Modify the name (CPNS -AUT). Update the numbers (001).
		6.2.2	Modify the name (CPNS CHG). Update the numbers (001 to 004).
		6.2.3	Modify the name (CPNS -ADM). Update the numbers (001 to 002).
		6.2.4	Modify the name (CPNS-USE).
		6.2.5	Modify the name (CPNS-INT). Update the number of CHG (001 to 002).
		6.2.6	Modify the name (CPNS-PRV)
		6.3	Modify the name (CPNS-SYS)
	29 Jan 2009	6.2.1	Remove the CPNS-SEC-001 and update the number (001 to 002).

Document Identifier	Date	Sections	Description
	19 Feb 2009	6.2; 6.2.6	OMA-REQ-CPNS-2009-0017R01-CR_CPNS_Presence_Requirements
		3.2; B.6; 6.3	OMA-REQ-CPNS-2008-0034R04-CR_Peer_to_Peer_Use_Case
		6.2.4	OMA-REQ-CPNS-2009-0022R01-CR_User_Experience_UC
		6.2.6	OMA-REQ-CPNS-2009-0026R01-CR_Privacy
		6.2.1; 6.2.3	OMA-REQ-CPNS-2009-0028R02-CR_Service_Provider_Authentication
		6.2.2; 6.2.3;	OMA-REQ-CPNS-2009-0030R01-CR_Statistics.zip
		6.2.6; 6.3;	
		B.6.	
		6.2; 6.2.1.2	OMA-REQ-CPNS-2009-0032R02-CR_Additional_Requirements
		6.2; 6.2.1.2;	
		6.2.1.1; 6.2.2;	Editor modifications
		6.2.3; 6.2.6;	
		6.3	
	5 mars 2009	6.2	OMA-REQ-CPNS-2009-0012R01-
			CR_Simultaneous_Multiple_Services_for_Multiple_PN_Devices
		6.2.4	Editor modifications
	10 Mars 2009	6.2	OMA-REQ-CPNS-2009-0015R02-CR_Switching
	24 April 2009	All chapters	Editor modifications
	27 April 2009	4; 4.1	OMA-REQ-CPNS-2009-0051R01-
			CR_Introduction_for_CPNS_RD_Merging_2009_0019_and_2009_0013
		6.1	OMA-REQ-CPNS-2009-0011R02-CR_CPNS_RD_Functional_Modules
		6.2; 6.2.1;	OMA-REQ-CPNS-2009-0003R04-CR_Use_Case_Attestation
		6.2.1.1;	
		6.2.1.3; 6.2.1.4; 6.2.3;	
		6.2.6; B.8	
		6.2.5	OMA-REQ-CPNS-2009-0042R03-CR_Cool_and_useful
		0.2.3	
		62	OMA-REQ-CPNS-2009-0010R03-
		6.2	CR_Use_case_legacy_mobile_phone_to_device_with_camera_function.zip
			OMA-REQ-CPNS-2009-0018R03-
		6.2	CR_Additional_Service_Discovery_Requirement
		B.9; 6.2; 3.2	OMA-REQ-CPNS-2009-0076R01-CR_Remote_PNE_connection
			OMA-REQ-CPNS-2009-0078R01-
		6.2.1.3; 6.2.1.4	CR_Proposed_Requirements_on_Data_Integrity_and_Confidentiality
			Editor modifications: Group Service -> Service Group
	1535 2000	B.5	
	15 May 2009	6.2; 3.2; B10	OMA-REQ-CPNS-2009-0076R02-CR_Remote_PNE_connection
	18 May 2009	6.2	OMA-REQ-CPNS-2009-0085R01- CR_Proposed_High_Level_Requirements_Changes
	26 May 2009	3.2	OMA-REQ-CPNS-2009-0076R02-CR Remote PNE connection
	20 may 2007	6.2.1.1; 3.2	OMA-REQ-CPNS-2009-0077R05-CR_Proposed_Requirements_Changes
		5; 5.1	Editorial addition: revision chapter
	27 Mar. 2000		Editor modifications: Use only the "Service Group" and remove "Group
	27 May 2009	6.2; 6.2.2	Service" and "Group"
	2 June 2009	6.2; B.11	OMA-REQ-CPNS-2009-0038R02-CR_Zone_Based_Service
	5 June 2009	B.1; B.3; B.4;	Converte all pictures in JPEG format and remove the B.9 USe Case (same
		B.5; B.7; B.9; B.10	as B.8; mistake in the document)
	7 June 2009	6.2; 6.2.1.2;	OMA-REQ-CPNS-2009-0044R05-
		6.2.1.3;	CR_Additional_Requirements_for_Group_Service.doc
		6.1.1.4	
		3.2	OMA-REQ-CPNS-2009-0091R01-CR_Server_Definition_CR_to_RD
	10 June 2009	6.2	OMA-REQ-CPNS-2009-0090-CR_Proposed_HLF-010_Change
		3.2	OMA-REQ-CPNS-2009-0081R03-CR_Definition_Service_Group
		6.2	OMA-REQ-CPNS-2009-0072R03-CR_Remove_Group_Service

<b>Document Identifier</b>	Date	Sections	Description
			•
	6 July 2009	6.2	RDRR 20090623 ID=A086
	-	6.2	RDRR 20090623 ID=A093
		6.2	RDRR 20090623 ID=A097
		6.2	RDRR 20090623 ID=A100
		6.2	RDRR 20090623 ID=A112
		6.2	RDRR 20090623 ID=A117
		6.2	RDRR 20090623 ID=A124
		6.2	RDRR 20090623 ID=A125
		6.2.2.1.1	RDRR 20090623 ID=A126
		6.2.2	RDRR 20090623 ID=A213
	7 July 2009	6.2	RDRR 20090623 ID=A142
	15 July 2009	6.2.5	RDRR 20090715 ID=A135
		6.2.6	RDRR 20090715 ID=A136
	10 Aug 2009	6.2.1	RDRR 20090810 ID=A200
		6.2.2	RDRR 20090810 ID=A210
		6.2.3	RDRR 20090810 ID=A171
	29 Aug 2009	6.2	OMA-REQ-CPNS-2009-0106R01-
			CR_to_address_CPNS_RD_review_comment_A140_to_look_at_HLF_001
			_and_HLF_002_
		3.2; 4.1; 6.2; B 1.2; B 2; B.2.1; B.2.2; B.3.2; B.4.2; B.5.2; B.6.1; B.6.2; 7.1; B.7.2; B.8.1; B.8.2; B.9.1; 10.2; C	OMA-REQ-CPNS-2009-0119R01-CR_resolution_for_CPNS_RDRR_comment_A040_to_unify_equivalent_us er_related_terms
		6.2	OMA-REQ-CPNS-2009-0109R01- CR_to_address_CPNS_review_comment_A0185_to_provide_a_requiremen t_on forwarding capability OMA-REQ-CPNS-2009-0138R01-CR_Close RDRR Comment A103, A104, A105, A121, A161 and A183
		6.2	OMA-REQ-CPNS-2009-0114R03-CR_to_address_CPNS_review_comment_A058_to_clarify_HLF-010.
		6.2.1	OMA-REQ-CPNS-2009-0132R01- CR_Resolution_of_RDRR_Comments_A165_A167_and_A202
		6.2.3	OMA-REQ-CPNS-2009-0134-CR_Resolution_of_RDRR_Comment_A134 . OMA-REQ-CPNS-2009-0105R01-
		3.2	CR_to_address_CPNS_RD_review_comment_A077
		3.2	OMA-REQ-CPNS-2009-0121R04-CR_CR_to_close_A042
		6.2	OMA-REQ-CPNS-2009-0139R01-CR_close RDRR Comment A163

Document Identifier	Date	Sections	Description
	8 Sept 2009	6.2	OMA-REQ-CPNS-2009-0120R01-CR_CR_to_close_A049
			OMA-REQ-CPNS-2009-0122-CR_CR_to_close_A041
		6.2.2	OMA-REQ-CPNS-2009-0123-CR_CR_to_close_A065
		6.2.3	OMA-REQ-CPNS-2009-0124-CR CR to close A067
		6.2	OMA-REQ-CPNS-2009-0128R02-CR_resolution_for_AI_048
		6.2	OMA-REQ-CPNS-2009-0129R01-CR_resolution_for_A079
		6.2	OMA-REQ-CPNS-2009-0115R01-
			CR_to_address_CPNS_review_comment_A054_to_clarify_HLF- 006-005
		6.2.6	OMA-REQ-CPNS-2009-0125R01- CR_to_address_CPNS_review_comments_A177_A216_A217,A218_to_me rge Priv_001_and_Priv_007_requirements
		3.2	OMA-REQ-CPNS-2009-0105R02-
		6.2	CR_to_address_CPNS_RD_review_comment_A077
		0.2	OMA-REQ-CPNS-2009-0137R01-CR_close RDRR Comment A160
		(2	OMA-REQ-CPNS-2009-0103R02-
		6.2	CR_Delivery_of_copyright_protected_contents
		6.2	OMA-REQ-CPNS-2009-0111-CR_resolution_for_A078
		4	OMA-REQ-CPNS-2009-0099R02-CR_CPNS_Introduction.doc
	10 Sept 2009	6.2	
			OMA-REQ-CPNS-2009-0122-CR_CR_to_close_A041
		6.2.1	OMA-REQ-CPNS-2009-0132R01-
		6.2; 3.2	CR_Resolution_of_RDRR_Comments_A165_A167_and_A202
			OMA-REQ-CPNS- 2009-0141R01-
		All chapters	CR_resolution_for_CPNS_RD_review_comment_A045
		2.2	Editor modifications
			OMA-REQ-CPNS-2009-0146-CR_close RDRR Comments on Informative 3GPP Reference
	18 Sept 2009	All chapters	Editorial modifications CR161
	21 Sept 2009	All chapters 6.2.1.3	CR 156: Editorial modifications: mode -> Mode; PN Gateway Device -> PN GW;
			Action CPNS-2009-A087
		6.2	16 Sept meeting: SDO -> standards organisations
	23 Sept 2009	3.2	CR147R01 (A037, A038)
	23 Sept 2009		
		6.2	Swap the HLF-017 and HLF-018 (A184)
	25.0 . 2000	6.2.1.2	Remove AUZ-002; CR 157 (A206)
	25 Sept 2009	6.2.1.3	0163-CR_to_address_CPNS_review_comment_A130_to_remove_DIT003
		6.2.1.3	0164-CR_to_address_CPNS_Action087_to_modify_DIT001
		6.2.1.1	In the RD 20090925 the CPNS-AUC-003 is removed (CR167; CR176).
		6.1 and all 6.2	The Modularization section is removed and the left column (CR168)
		6.2	Modifications of the HLF-003 and HLF-025, remove HLF-015 (CR107 for A101)
	29 Sept 2009	4.1	CR119R01 CPNS User underligned; User definition;
	_		CPNS-HLF030: Editor mistake. Removed.
			CPNS-HLF031: Editor mistake.Removed.
			A126 -> Change "and/or" to "and" in the CPNS-AUC-002
		3.2	CR171R02 -> definition of the Personal Network.

Document Identifier	Date	Sections	Description
	1 Oct 2009	6.2	CR117R02 modification CPNS-HLF-028
		1; 2.2;	CR145R02 scope modifications; Informaion reference
		6.2.1.4	CR149 remove CPNS-CON-004
		3.2	CR150R02 CPNS definition; PNE; PN-GW.
		3.2	CR162R01 PN-GW definition.
		3.2	CR153R01: Service Group definition.
		3.2; 3.3	CR158R01 SDO and Standards Development Organization definitions
		6.2.6; 6.2.1.1	CR166R01 modifications of the PRIV-006
		6.2.4	CR174R01 replace "Usability" by "Quality of Service"
		6.2.1.2	CR177R02 modification of the AUZ-001
		6.2.3; 6.2.1	CR178 ADM-005 to SEC-SEC004
		6.3	CR179R01 modification of the CPNS-SYS-002
	2 Oct 2009	6.2.3	Editorial modifications: user -> CPSN User in ADM-001
		6.2	CR128R02 and minutes 148R01: forgot a modification in the HLF-024; CPNS Users'PNs -> user's PN
		С	Update of the CPNS User in "Mapping of Definitions"
		6.2.1.2	Editor mistake: AUZ-001
		3.2	CR175: Definition of the CPNS server.
		3.2	CR171R03: Definition of a Personal Network.
	6 Oct 2009	2.2	Add [OMA-CPNS] reference
		5.1	Some modifications in the second chapter (A070).
		6.2.1	Change "different" to "various"
		6.2.	Remove "for" in CPNS-HLF-013
	7 Oct 2009	3.2	CR175R01: Server definition modifications
		3.2	Mode definition: 3 -> 2 after Oct 7 meeting.
		6.2.1.1	CR166R01: modification of the CPNS-AUC-002 (PRIV-001/006 already done).
		3.2	CR139R01: and Zone, Zone Based service, Zone PN GW.
		3.3	CR158R02: Removed SDO abbreviations.
	19 Oct 2009	3.2	L.A.F2F meeting: Mode definition: replace "two" by "three" and add CPNS server in the definition.
		6.2	L.A.F2F meeting: CPNS-HLF-005: replace "i.e." by "e.g."
		3.3	Mistake editor: Removed SDO abbreviations.
	20 Oct 2009	All	Editorial clean-up
			Fixing OMA-REQ-CPNS-2009-0158R02-CR_Include_SDO_in_RD (not fully implemented)
			Removing section 6.1 Modularisation (n more in the RD template)
			Updated to the 2009 Template
Candidate Version OMA-RD-CPNS-V1_0	17 Nov 2009	N/A	Status changed to Candidate by TP ref # OMA-TP-2009-0513-INP_CPNS_V1_0_RD_for_Candidate_Approval

### Appendix B. Use Cases

(Informative)

# B.1 Multiple delivery content channels from a PN GW (Mobile Handset) to a PN Device

### **B.1.1** Short Description

A PN GW (Mobile Device) can serve as a hub that aggregates different types of content, such as data, video, audio etc as shown in the figure below and delivers via different Delivery Channels to a PN Device which supports more than one rendering application. An example would be, a PN Device in a car that can be used as a navigation system, an MP3 player, digital frame etc.

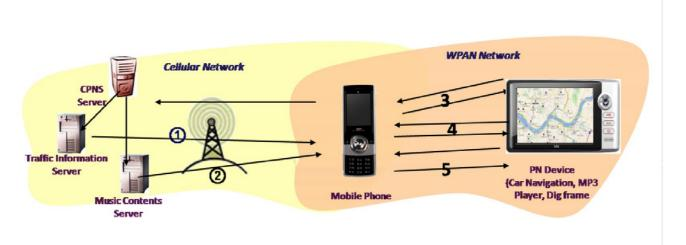


Figure 2: High level diagram showing the flow between cellular network and WPAN using multiple channels

#### Normal flow:

- 1. Jane is driving and suddenly hits the traffic. She has a navigation system, which is quite rich in features, thus supporting GPS, MP3 player, digital frame etc, but Jane does not have the traffic data Service as part of the GPS
- 2. She contacts the CPNS Server from her mobile to get the traffic data onto the PN Device (Navigation System in this case)
- 3. She got the traffic data, but congestion is so bad that she will be stuck in the traffic for a while
- 3. At the same time she wants to listen to some music downloaded on the same PN Device
- 4. While she is stuck in the traffic and can't do much she also wants to use the same PN Device as a digital frame to render some photos from her last holiday that she has in her Mobile Device. Please note that MP3 and Digital Frame can run both in parallel, or the PN Device can also split the display in half, to have one half for photo display and the other half for maps as part of the navigation system.

#### Actors:

- CPNS User
- CPNS Service Provider/Mobile Operator
- PN Device

- PN GW/Mobile Device
- CPNS Server

#### **B.1.2** Market benefits

Devices today are very rich-featured devices and support a number of applications and different rendering capabilities. Given this it is very important for the CPNS to support multiple content channels from a PN GW (Mobile Device) to a PN Device. Supporting this capability would enable the CPNS Users of a Personal Network to make use of the Service and PN Device more efficiently and seamlessly. In addition, this would also improve the user experience and the revenue range for the Service provider/mobile operator as well as for PN Device vendors.

### **B.2** Extended Personal Area Networks

This use case demonstrates the ability to network together a number of personal devices and allow authorized CPNS Users anytime, anywhere access to these devices.

### **B.2.1** Short Description

A CPNS User owns a number of devices such as a mobile phone, a PC, a music player, and an IP-enabled set-top box. These devices may be able to communicate among themselves without relying on a centralized infrastructure for orchestrating communications. The CPNS User can create a Personal Network of all his devices, add and remove devices from this network, securely access and control these devices from anywhere, and allow other CPNS Users access to his network. Communications among the devices can happen across multiple radio interfaces, multiple IP subnets, and multiple Service providers.

For instance, the CPNS User should be able to create a network consisting of his mobile phone, home PC, networked set-top box, and networked media player. He should be able to stream music from his media player to his mobile phone, and from all locations where the phone is connected to the Internet. He should be able to control his set-top box from his mobile phone. He should be able to view photos that reside on his mobile phone from his PC. All this may happen in a decentralized fashion.

#### **B.2.2** Market benefits

The main benefit of an extended personal area network is that CPNS Users now have access to all their personal devices, regardless of their location. As CPNS Users increasingly own multiple, Internet-enabled devices, this functionality can significantly enhance user experience. It is desirable to realize this in a decentralized fashion to reduce infrastructure and bandwidth costs that centralized architectures typically incur. By giving CPNS Users more control over how to connect their devices together, we encourage experimentation, which can be expected to lead to greater innovation

### **B.3** Content Delivery to a PN device

### **B.3.1** Short Description

A PN GW (mobile phone) which is located between the cellular network and WPAN receives a request for a certain Service from a PN device and conveys it to the CPNS Server. CPNS Server asks for the appropriate content to the application server considering the device information of PN device. Application server sends the content to the PN gateway (mobile phone) and it is delivered to the PN device.

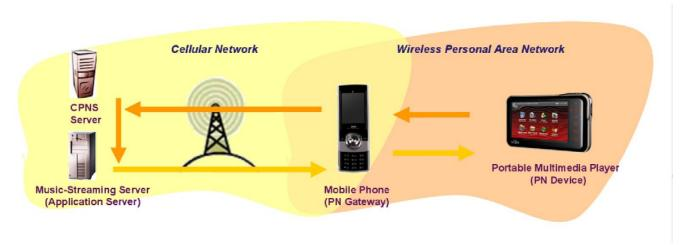


Figure 3: High level diagram showing the flow for contents delivery between cellular network and WPAN

#### Normal flow:

- 1. John wants to download high-quality music from music streaming server to enjoy. He has a PMP (Portable Media Player) which can not connect to the streaming server directly as it has no cellular communicating functionalities. And he has a mobile phone which can connect to the music server but with low-quality environments (ex. codec, speaker and memory..) to enjoy the music with.
- 2. The PMP sends a request for the music to a mobile phone and the mobile phone receives and checks its availability of the Service.
- 3. The mobile phone transfers a request to the CPNS Server. The CPNS Server asks music streaming server of the proper content considering the capabilities of the PMP.
- 4. The music streaming server sends the music to the mobile phone and the mobile phone transfers it to the PMP.

#### Actors:

- CPNS User
- CPNS Service Provider/Mobile Operator
- PN Device
- PN GW/Mobile Phone
- CPNS Server

#### B.3.2 Market benefits

- The CPNS User can extend the kind of Services to enjoy even if his personal device can't directly connect to the cellular network (WAN).
- The operator can improve the quality/quantity of Service as well as increase the revenue from data Services.
- The content/Service provider can enlarge the targeted devices and Services.
- The vendor can increase the volume of sales taking in the CPNS functionalities which can add new features.

# B.4 Providing Multiple Services Simultaneously for Multiple PN devices

### **B.4.1** Short Description

A PN GW (mobile phone) which is located between the cellular network and the WPAN is connecting to the multiple PN devices at the same time. The PN gateway receives different kinds of Service requests from multiple PN devices and sends it to the CPNS Server. The CPNS Server distinguishes the source between the data received and provides Services/contents connecting appropriate application servers. The PN gateway delivers the received data to the different destinations (PN devices).

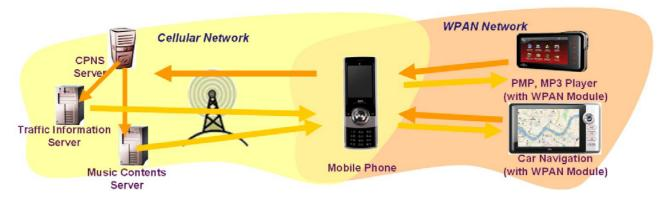


Figure 4: High level diagram showing the flow for simultaneous multiple Services between cellular network and WPAN

#### Normal flow:

- 1. Steve's PN device (Car Navigation System) sends a request for the traffic information to the PN gateway (mobile phone) and Jane's PN device (MP3) sends a request for the music download to the same PN gateway (mobile phone).
- 2. The PN gateway checks received requests and transfers it to the CPNS Server.
- 3. The CPNS Server finds out the appropriate application servers and requests proper contents/Services considering the capabilities/specifications of targeted PN devices.
- 4. The respective application servers send the contents to the PN gateway. The PN gateway delivers the traffic information to the Steve's PN device and delivers the music to the Jane's PN device simultaneously.

#### Actors:

- CPNS User
- CPNS Service Provider/Mobile Operator
- PN Device 1
- PN Device 2 (for different Service from PN device 1)
- PN GW/Mobile Phone
- CPNS Server

#### B.4.2 Market benefits

- The CPNS User can enjoy various Services in the different devices at the same time with only one PN gateway (mobile phone).
- The operator can improve the quality/quantity of Service provided as well as increase the revenue from those data Services. This scenario can decrease the amount of traffic in the network.
- The content/Service provider can enlarge the targeted devices and Services.
- The vendor can increase the volume of sales taking in the CPNS functionalities which can add new features.

### **B.5** Service Group

### **B.5.1** Short Description

A PN GW (mobile phone) which is located between the cellular network and the WPAN receives a request for a certain Service Group from a PN device. The centred mobile phone requests for the Service Group to the CPNS Server while the two devices (PN gateway and PN device) constructing a group. The CPNS Server asks for the Service Group connecting to the application server considering the device information of those two devices. Application server will provide the proper Service Group/contents to the PN gateway (mobile phone) and it will be delivered to the PN device which is in a same Service Group.

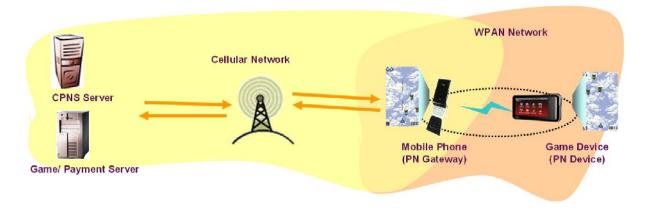


Figure 5: High level diagram showing the flow for the Service Group between cellular network and WPAN

#### Normal flow:

- 1. John and Steve want to play the same mobile network-game as a team using their own device respectively. So John creates a game and using his mobile as a PN GW.
- 2. It sends messages to invite the Steve's game device. And Steve executes the same game connecting to the PN gateway using WPAN techniques.
- 3. PN gateway connects to the CPNS Server to make up a group to start. The CPNS Server connects to the game server to provide proper group game Service.
- 4. The PN device transmits its game data to the PN gateway. And the PN gateway adds on its own data together and transmits to the CPNS Server at the same time.
- 5. The PN gateway receives the game data of a group from the CPNS Server, and takes the data designated to itself and forwards the data designated to the PN device to its destination.
- 6. During the game, Steve and John can use several charging options with the help of the CPNS Server.

#### Actors:

- CPNS User
- CPNS Service Provider/Mobile Operator
- PN Device
- PN GW/Mobile Phone
- CPNS Server

#### B.5.2 Market benefits

- Two CPNS Users seating beside can enjoy the same Service Group forming PAN, only using a one mobile connected to the cellular network.
- The operator can implement the effective way for the Service Group which can reduce the amount of traffic in the network. Also this will increase the revenue taken from data Services.
- The content/Service provider can enlarge the targeted devices and Services.
- The vendor can increase the volume of sales taking in the CPNS functionalities which can add new features.

### B.6 Local-Area Peer-to-Peer Networks

This use case demonstrates the ability to connect a number of devices that can communicate with each other over a short range using a Peer-to-Peer Network. The use case can also be extended so that the Peer-to-Peer Network is formed over a wide-area network.

### **B.6.1** Short Description

A number of CPNS Users come together at a particular location. They own devices that are equipped with one or more local-area networking technologies (e.g., 802.11 or Bluetooth). The devices form a Peer-to-Peer Network using these technologies so they can talk to one another. Even if all the devices are connected to the Internet, it is possible that they may be unable to reach each other over the Internet. Also, even if they can reach each other over the Internet, it may be beneficial to "offload" traffic to the local networks.

A Service or an application running on a device can discover and access Services running on other devices. For instance, all the devices should be able to run a ToDo list application that lets users share and modify a distributed ToDo list. Or, a CPNS User should be able to discover another CPNS User's videos and stream the videos over the Peer-to-Peer Network that is composed of local-area network technologies, without going over the Internet.

#### B.6.2 Market benefits

The benefits of Peer-to-Peer Networks are:

- Peer-to-Peer Networks enhance user experience by allowing CPNS Users to offer and access CPNS Services in a
  quick, easy-to-use fashion.
- Peer-to-Peer Networks increase the capabilities of local-network technologies. Because both these technologies are now very much widespread, enabling richer applications and Services over them is beneficial to the CPNS User and thus to the device manufacturer and application developer.
- Peer-to-Peer Networks can offload traffic from a wide-area network to local-area networks, reducing operational
  costs for an operator, and helping bring down tariffs for CPNS Users.

- Peer-to-Peer Networks do not require centralized entities, and therefore incur lower infrastructure and bandwidth costs.
- Local-area Peer-to-Peer Networks enable useful communications between devices and CPNS Users when Internet
  access is unavailable or is insufficient.

### **B.7** User Statistics

### **B.7.1** Short Description

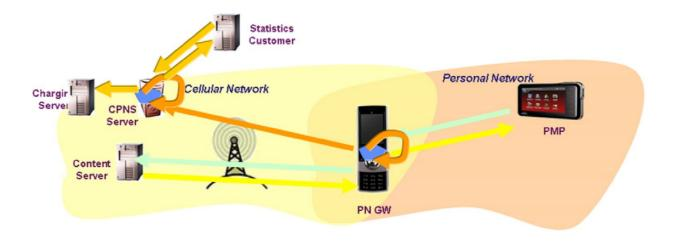


Figure 6 User Statistics

- Alice has signed up to provide statistics about her media usage in her PMP. She explicitly has to accept that statistics are collected, and can determine when it should be terminated herself, through a simple operation in the PN GW.
- When she uses the PMP to access media, the PN GW registers her usage.
- The PN GW only registers the usage of her PMP, not other devices.
- The PN GW reports the statistics once a month to the CPNS Server.
- The CPNS Server anonymizes the data and aggregates it with all other statistics from other CPNS Users
- An interested party wants to get information about the PMP usage.
- The interested party (Statistics Customer) is authenticated and authorized by the CPNS Server when it receives the request for information.
- The CPNS Server provides the statistics to the Statistics Customer when it has been authenticated and authorized.
- The Statistics Customer is charged for receiving the statistics
- The Statistics Customer uses the information to build a better PMP which Santa Claus gives to Alice next Christmas, if she has been a nice girl during the year.

#### B.7.2 Market benefits

Collecting and disseminating statistics in a secure way leads to a new sales object for operators, better ability for consumer electronics providers to create more appropriate devices, and CPNS Users to get greater satisfaction in their media consumption.

### **B.8** Attestation of Personal User Properties

### **B.8.1** Short Description

A CPNS Enabled Personal Network equipped with WPAN technology, cellular technology, and short range connectivity is ideally suited to deliver a common platform for attestation purposes (e.g. in a shop or towards a vending machine).

Attestation, in the context of CPNS, provides a method to selectively disclose personal user properties for secure submission from one PNE to another PNE and a mechanism to validate the personal user properties in the receiving PNE. The personal user properties are attested by an Attestation Service Provider. The messages exchanged between the PNE(s) are digitally signed by an Attestation Service Provider.

Attestation functionality may be required by law for certain types of purchases or for public administration in some countries. In the following an example is given in which a shop owner can easily check if the customer in front of him who is carrying a CPNS equipped cell phone with attestation capabilities is at least 21 years of age.

#### Actors (depending on use case):

- Shop Owner (here: Bob) / Vending Machine,
- Citizen / CPNS User / Cell Phone Owner (here: Alice),
- Attestation Service Provider (ASP) / Mobile Network Operator (MNO),
- Personal Network Gateway (PN GW)

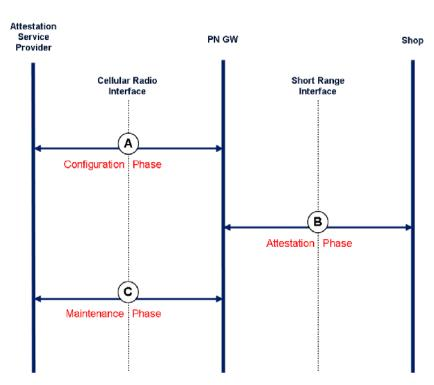


Figure 7 Example Message Transaction Flow

#### **Step A - Configuration Phase:**

The Attestation Service Provider stores validated user properties securely in one of Alice's Personal Network Elements.

#### **Step B - Attestation Phase:**

Customer *Alice* enters a shop with the intention to buy some alcoholic beverages that are sold under age restriction. The Personal Network Element *Alice* is carrying (e.g., her cell phone) is supportive of the CPNS attestation capability. Shop owner *Bob* uses a cash desk that also has CPNS attestation capabilities. Both devices (*Alice*'s Personal Network Element and *Bob*'s point-of-sale (POS) terminal) advertise their CPNS attestation capabilities in the PN. At check-out *Bob* specifies 'age ≥ 21' as *Alice*'s property he requests to be validated. *Alice* is prompted on her cell phone whether she wants to authorize the response to this specific attestation request. *Alice* agrees and types in her PIN into her cell phone in order to authenticate herself. Calculations are initiated in (e.g. a trusted execution environment of) one of *Alice*'s Personal Network Elements (e.g. her cell phone) and a reply is send back to *Bob* via *Alice*'s Personal Network Gateway indicating either a digitally signed 'yes' or 'no'; no further personal details of *Alice* are disclosed. *Bob* can proceed with the check-out procedure based on the reliable age attestation he has received from *Alice*'s Personal Network Gateway.

#### **Step C - Maintenance Phase:**

The CPNS User's properties, keys or certificates stored in a Personal Network Element may be updated. Also changes to protocols and algorithms used during the attestation process may be made by the Attestation Service Provider via the Personal Network Gateway.

#### **B.8.2** Market benefits

The CPNS User has control over the information she gives away and the Attestation Service Provider may choose to charge his customers (i.e. consumer and/or shop) for providing this special CPNS Service.

**Example 1:** A shop owner may perform checks (assisted by a mobile network operator) if someone who wants to buy liquor at a shop is old enough to do so ("local age verification").

**Example 2:** A web site owner may perform checks (assisted by a mobile network operator) if someone who wants to join an online community with access rights restricted to girls is indeed a girl ("remote gender verification").

**Example 3:** A citizen may proof her gender, marital status, etc. remotely via the Internet towards municipal authorities when applying for a new passport.

### **B.9** Remote PNE connection

### **B.9.1** Short Description

A CPNS User may have multiple Personal Networks and own a PNE in a Personal Network and another PNE in different Personal Network. These devices belonging to different Networks respectively may need to be connected between themselves using centralized device list information stored in CPNS Server for the delivery of contents. Upon initiation CPNS, a PN GW should register with the PNE information to the CPNS Server. The PN GW receives device information which the CPNS Server maintains and which is allowed to the CPNS User. Provided the device information, the CPNS User can create connection between the PNE(s).

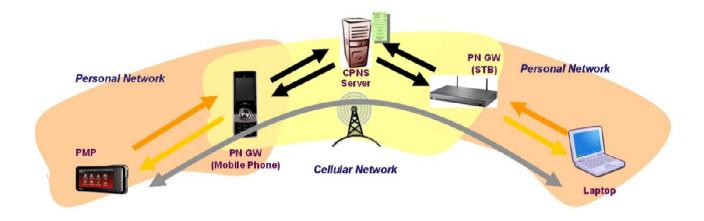


Figure 8: High level diagram showing Remote PNE connection

#### Pre-condition

- 1. Alice's laptop discovers and connects to a STB acting as PN Gateway.
- 2. The STB starts to use CPNS with registering to CPNS Server with laptop information.
- 3. CPNS Server stores the registration information on the STB with laptop information.
- 4. Alice buys a new PMP in the circuit city. The PMP does not have any music file or video clip.
- 5. Alice's PMP discovers and connects to a mobile phone acting as PN GW.
- 6. The mobile phone starts to use CPNS with registering to CPNS Server with PMP information.
- 7. CPNS Server stores the registration information on the mobile phone with PMP information.
- 8. CPNS Server manipulates the registration information on the PN GWs with PNE(s) information.

#### Normal flow:

- 1. Alice wants to download video clips from her laptop located in Home Network to the new PMP which she bought just before.
- 2. The PMP requests the device list to the CPNS Server through the mobile phone acting as a PN GW, in order to see which devices are available to communicate with.
- The PMP receives the device list.
- 4. Alice selects her laptop, if available.
- 5. The PMP establish connection to Alice's laptop.
- 6. The PMP downloads some video clips.
- 7. Alice enjoys the video clips in the new PMP.

#### Actors:

- CPNS User
- CPNS Service Provider/Mobile Operator
- PN Device

- PN GW/Mobile Phone, STB
- CPNS Server

#### B.9.2 Market benefits

- The CPNS User can connect a device to other devices located in different Personal Network in order to download contents or request Services.
- The operator can improve the quality/quantity of Service as well as increase the revenue from data Services.
- The vendor can increase the volume of sales taking in the CPNS functionalities which can add new features

### **B.10 Zone Based Service**

### **B.10.1 Short Description**

A PN GW searches its zone regularly to find out if some PNE which had been located outside of PN enters in. After entering into the coverage of that PN GW, the connection will be initiated by the PN GW to provide a certain Service/content selected from contents provider or Service provider.

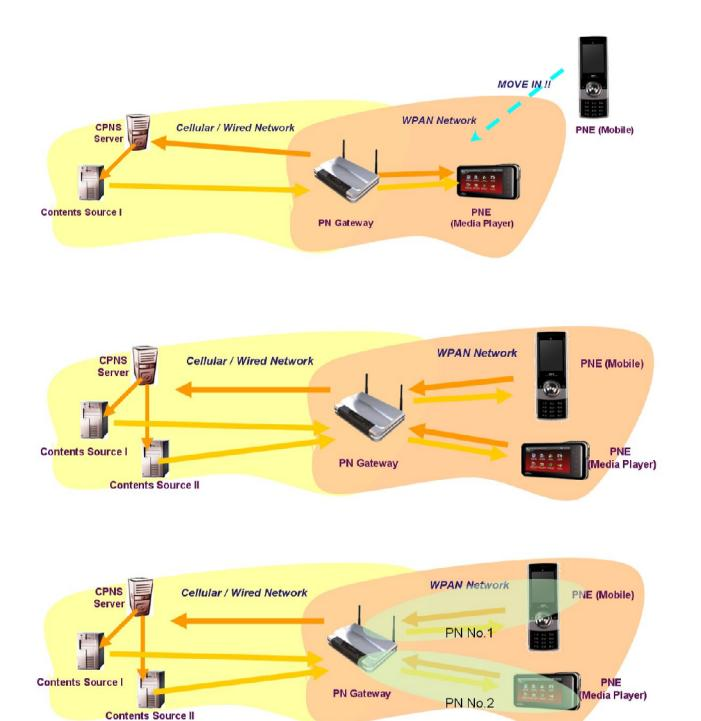


Figure 9 High level diagram showing the flow for Zone Based Service

#### Normal flow:

- 1. There is a PN gateway in a restaurant. The PN gateway has its own zone determined by its signalling abilities (e.g. 10~100m for Bluetooth) and searches it regularly to find a new customer enters.
- 2. When a new PNE is detected, PN GW and PNE make a connection and authenticate each other for a CPNS. CPNS Server also gets information about the CPNS User and device of the new PNE through the PN GW.

- 3. The CPNS Server and PN GW will check if the new PNE be available to be provided a new Service. (e.g. status of the device on/off, being served other Services, resource availabilities, S/W dependencies...).
- 4. When it is available, the CPNS Server sends a request to the source of Service/content to send data to the PN GW which will be delivered to the PNE. (e.g. English/Korean/Spanish menu of the restaurant for a specific person)

#### Actors:

- · CPNS User
- CPNS Service Provider/Mobile Operator
- PNE
- PN GW
- CPNS Server

#### B.10.2 Market benefits

- The content/Service provider can enlarge the targeted devices and Services. Also they can provide targeted Service focusing only on a certain areas/zones/places in easier and cheaper ways.
- The CPNS User can extend the kind of Services to enjoy without connecting to the WAN or paying for it.
- The operator can improve the quality/quantity of Service as well as increase the revenue form data Services.
- The vendor can increase the volume of sales taking in the CPNS functionalities which can add new features

# Appendix C. Mapping of definitions

In 3GPP PNM, similar terms to those used in CPNS are used. The terms used in TS 22.259 map to the CPNS definitions as follows.

Definition	OMA CPNS	3GPP PNM	Scope overlap
Personal Network	Personal Network (PN): A collection of devices available to a CPNS User to consume and produce Services. All devices within a PN can be linked to an individual. A PN is a non static collection and will vary over time.  There are two levels of a PN:  1. The device level, meaning all devices to which one person has access on a certain given time.  2. The Services level, meaning all Services that can successfully be delivered to a certain PN consisting of owned and borrowed devices.  A PN can be queried for available devices and their capabilities at a given moment.	Personal Network: A Personal Network (PN), in the context of Personal Network Management, consists of more than one Personal Network Element under the control of one PN-User providing access to the serving PLMNs. There shall be at least one Personal Network Element with a USIM subscription in a PN. Authentication of the user for each PLMN access is based on the USIM(s) of the PN. The Personal Network Elements are managed in a way that the user perceives a continuous secure connection regardless of their relative locations. The Personal Network Elements belonging to the PN-User's PN maybe registered to different PLMNs at a time. The PN-User controls the PN using facilities provided by the Personal Network Management (PNM).	Concepts overlap, but the CPNS Personal Network is wider in scope.
Personal Network Element	Personal Network Element: A Personal Network Element (PNE) is the basic component making up a Personal Network. A Personal Network Element can be handled as a single entity but physically it may be either a single device or a group of devices.	Personal Network Element: A Personal Network Element (PNE) is the basic component making up a PN-User's Personal Network. A Personal Network Element is handled as a single entity in PNM but physically it may be either a single device or a group of devices. The Personal Network Element may be a TE, MT, ME or even a complete UE.	Concepts overlap, but OMA definition does not contain 3GPP terminology.
Personal Network Gateway	Personal Network Gateway (PN GW): A Personal Network Gateway at the device level connects a PN to another PN. This may imply using a global	N/A	The UE in 3GPP corresponds to the PN GW in CPNS, although the UE does not have the interaction with the PN that the PN GW has.

	network, such as a mobile network. At the Service level, the PN GW manages the Service access to and from PNE(s), and the communication of capabilities information and statistics to Service Providers.		
CPNS User	CPNS User: The CPNS User is the person who uses the CPNS Service using PNE(s).	PN-User: For the purpose of Personal Network Management the PN-User is the person who owns the Personal Network Elements with respective subscriptions at one Service provider.	Concepts overlap
Personal Area Network	N/A	Personal Area Network: A Personal Area Network (PAN) is a local network of the PN-User. In the context of Personal Network Management, the PAN consists of at least one UE and may additionally comprise a number of MEs/MTs, with own radio access means that allow them to directly access the PLMN of the UE. The UE and locally connected additional MEs/MTs are the PNE(s) of the PAN. Alternatively the UE components, i.e TEs and MT, may be handled as separate PNE(s). The UE contains the single active USIM of the PAN.	The 3GPP PAN represents one aspect of the PN as defined in OMA (the Device Level).