

Device Management Architecture

Candidate Version 2.0 - 31 May 2012

Open Mobile Alliance OMA-AD-DM-V2_0-20120531-C Use of this document is subject to all of the terms and conditions of the Use Agreement located at http://www.openmobilealliance.org/UseAgreement.html.

Unless this document is clearly designated as an approved specification, this document is a work in process, is not an approved Open Mobile AllianceTM specification, and is subject to revision or removal without notice.

You may use this document or any part of the document for internal or educational purposes only, provided you do not modify, edit or take out of context the information in this document in any manner. Information contained in this document may be used, at your sole risk, for any purposes. You may not use this document in any other manner without the prior written permission of the Open Mobile Alliance. The Open Mobile Alliance authorizes you to copy this document, provided that you retain all copyright and other proprietary notices contained in the original materials on any copies of the materials and that you comply strictly with these terms. This copyright permission does not constitute an endorsement of the products or services. The Open Mobile Alliance assumes no responsibility for errors or omissions in this document.

Each Open Mobile Alliance member has agreed to use reasonable endeavors to inform the Open Mobile Alliance in a timely manner of Essential IPR as it becomes aware that the Essential IPR is related to the prepared or published specification. However, the members do not have an obligation to conduct IPR searches. The declared Essential IPR is publicly available to members and non-members of the Open Mobile Alliance and may be found on the "OMA IPR Declarations" list at <u>http://www.openmobilealliance.org/ipr.html</u>. The Open Mobile Alliance has not conducted an independent IPR review of this document and the information contained herein, and makes no representations or warranties regarding third party IPR, including without limitation patents, copyrights or trade secret rights. This document may contain inventions for which you must obtain licenses from third parties before making, using or selling the inventions. Defined terms above are set forth in the schedule to the Open Mobile Alliance Application Form.

NO REPRESENTATIONS OR WARRANTIES (WHETHER EXPRESS OR IMPLIED) ARE MADE BY THE OPEN MOBILE ALLIANCE OR ANY OPEN MOBILE ALLIANCE MEMBER OR ITS AFFILIATES REGARDING ANY OF THE IPR'S REPRESENTED ON THE "OMA IPR DECLARATIONS" LIST, INCLUDING, BUT NOT LIMITED TO THE ACCURACY, COMPLETENESS, VALIDITY OR RELEVANCE OF THE INFORMATION OR WHETHER OR NOT SUCH RIGHTS ARE ESSENTIAL OR NON-ESSENTIAL.

THE OPEN MOBILE ALLIANCE IS NOT LIABLE FOR AND HEREBY DISCLAIMS ANY DIRECT, INDIRECT, PUNITIVE, SPECIAL, INCIDENTAL, CONSEQUENTIAL, OR EXEMPLARY DAMAGES ARISING OUT OF OR IN CONNECTION WITH THE USE OF DOCUMENTS AND THE INFORMATION CONTAINED IN THE DOCUMENTS.

© 2012 Open Mobile Alliance Ltd. All Rights Reserved. Used with the permission of the Open Mobile Alliance Ltd. under the terms set forth above.

Contents

1.	SCOPE (INFORMATIVE)	4
2.	REFERENCES	5
2.		
2.		
3.	TERMINOLOGY AND CONVENTIONS	
3.	1 CONVENTIONS	6
3.	2 DEFINITIONS	6
3.	3 ABBREVIATIONS	6
4.	INTRODUCTION (INFORMATIVE)	7
4.	1 VERSION 1.2	7
4.	2 VERSION 1.3	8
4.	3 VERSION 2.0	8
5.	ARCHITECTURAL MODEL	9
5.	1 DEPENDENCIES	9
5.	2 ARCHITECTURAL DIAGRAM	9
5.	3 FUNCTIONAL COMPONENTS AND INTERFACES/REFERENCE POINTS DEFINITION	9
	5.3.1 Protocol Endpoints	9
	5.3.2 Interfaces	
5.	4 SECURITY CONSIDERATIONS	10
APP	PENDIX A. CHANGE HISTORY (INFORMATIVE)	
Α	.1 APPROVED VERSION HISTORY	12
Α	.2 DRAFT/CANDIDATE VERSION 2.0 HISTORY	12
APP	PENDIX B. FLOWS (INFORMATIVE)	13
B	.1 CLIENT INITIATED SESSION	13
B		
B	.3 UI INTERACTION USING WEB BROWSER COMPONENT	15

Figures

Figure 1: Device Management Architectural Diagram using interfaces	9
Figure 2: Client Initiated Management Call Flow	13
Figure 3: Server Initiated Management Call Flow	14
Figure 4: UI Interaction with Web Browser Call Flow	15

1. Scope

(Informative)

The scope of the Device Management architecture document is to define the architecture for the Device Management Next Generation (DM-NG) enabler. This document fulfils the functional capabilities and information flows needed to support this enabler as described in the Device Management requirements document [DM-RD]. The The scope of the Device Management architecture document is to define the architecture for the Device Management Next Generation (DM-NG)enabler. This document fulfils the functional capabilities and information flows needed to support this enabler as described in the Device Management requirements document fulfils the functional capabilities and information flows needed to support this enabler as described in the Device Management requirements document [DM-RD].

2. References

2.1 Normative References

[DMDICT]	"OMA Device Management Dictionary, Version 2.0". Open Mobile Alliance™. OMA-SUP-DM_Dictionary-v2_0. <u>URL:http://www.openmobilealliance.org</u>
[DM-RD]	"Device Management Requirements", Open Mobile Alliance™, OMA-RD-DM-V2_0, URL: <u>http://www.openmobilealliance.org/</u>
[RFC2119]	"Key words for use in RFCs to Indicate Requirement Levels", S. Bradner, March 1997, URL: <u>http://www.ietf.org/rfc/rfc2119.txt</u>

2.2 Informative References

[ARCH-PRINC] "OMA Architecture Principles", Version 1.2, Open Mobile Alliance™, OMA-ArchitecturePrinciples-V1_2, URL:http://www.openmobilealliance.org/

[OMADICT] "Dictionary for OMA Specifications", Version 2.8, Open Mobile AllianceTM, OMA-ORG-Dictionary-V2_8, <u>URL:http://www.openmobilealliance.org/</u>

3. Terminology and Conventions

3.1 Conventions

The key words "MUST", "MUST NOT", "REQUIRED", "SHALL", "SHALL NOT", "SHOULD", "SHOULD NOT", "RECOMMENDED", "MAY", and "OPTIONAL" in this document are to be interpreted as described in [**RFC2119**].

All sections and appendixes, except "Scope" and "Introduction", are normative, unless they are explicitly indicated to be informative.

3.2 Definitions

Kindly consult [DMDICT] for all definitions used in this document.

3.3 Abbreviations

Kindly consult [DMDICT] for all abbreviations used in this document.

4. Introduction

(Informative)

Device Management refers to the management of Device configuration and other managed objects of Devices from the point of view of the Management Authorities. Device Management includes, but is not restricted to setting initial configuration information in Devices, subsequent updates of persistent information in Devices, retrieval of management information from Devices, execute primitives on Devices, and processing events and alarms generated by Devices.

Device Management allows network operators, service providers or corporate information management departments to carry out the procedures of configuring devices on behalf of the end user (customer).

4.1 Version 1.2

Device management is the generic term used for technology that allows third parties to carry out the difficult procedures of configuring devices on behalf of the end user (customer). Third parties would typically be operators, service providers or corporate information management departments.

Through device management, an external party can remotely set parameters, conduct troubleshooting servicing of terminals, install or upgrade software. In broad terms, device management consists of three parts:

- Protocol and mechanism: The protocol used between a management server and a device
- Data model: The data made available for remote manipulation, for example browser and mail settings
- Policy: The policy decides who can manipulate a particular parameter, or update a particular object in the device

The specifications in the Device Management enabler Version 1.2 address the first part of device management above, the protocol and mechanism. More particularly, this enabler release addresses the management of devices by specifying a protocol and management mechanism that may be exposed by an OMA DM client and targeted by an OMA DM server.

The architecture of the Device Management enabler anticipates the needs of the market actors to differentiate their products through vendor-specific extensions while providing a core parameter set that can be relied upon in all terminals exposing this standardized interface.

The design of the architecture follows the OMA architecture principle [ARCH-PRINC] of Network Technology Independence by separating the bearer-neutral requirements from bearer-specific bindings. The described architecture also anticipates additional bearer and proxy types, as any are identified, without requiring a respecification of previously released documents. This preserves vendor and customer investment while supporting the scaling required by future innovations.

There are three parts to the object schema that provide break-points between more general and more specific parameters:

- A top level management object which is bearer-neutral;
- A set of bearer-specific parameters;
- Sub-tree(s) for exposing vendor-specific parameters.

By composing the management objects in this way, it becomes possible for a device management authority to:

- Target generic requirements that span all implementations;
- Focus on bearer-specific idiosyncrasies of a given networking environment;
- Activate terminal-specific behaviour by adjusting vendor-specific parameters.

In a wireless environment, the crucial element for device management protocol is the need to efficiently and effectively address the characteristics of devices including low bandwidth and high latency and to provide for support of these management operations remotely, over-the-air.

4.2 Version 1.3

OMA DM Version 1.3 reused the architecture from OMA DM Version 1.2. It does introduce new notification, transport protocols and a new DM Server to DM Server interface for delegation.

4.3 Version 2.0

OMA DM Version 2.0 reuses the Management Objects which is designed for DM Version 1.3 or earlier DM Protocols.OMA DM Version 2.0 introduces new Client-Server DM protocol based on HTTP following RESTful architectural design patterns.

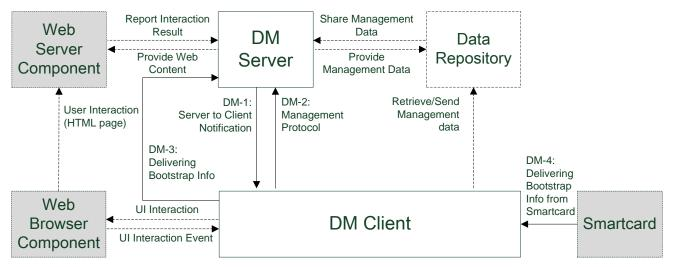
OMA DM Version 2.0 also introduces new user interaction method on Device Management using Web Browser Component.

5. Architectural Model

5.1 Dependencies

None..

5.2 Architectural Diagram



Legend					
	Components specified by this Enabler				
	Components not specified by this Enabler				
	Optional Components				
	Indicates Use of an interface exposed by an Enabler/Component. Enabler/Component offering or exposing interface is indicated by the arrowhead.				
Indicates Use of an interface out of the scope of this Enabler or already specified by other Enable Enabler/Component offering or exposing interface is indicated by the arrowhead.					
XYZ-n Name of the interface offered or exposed by Enabler/Component XYZ (following naming convension)					

Figure 1: Device Management Architectural Diagram using interfaces

5.3 Functional Components and Interfaces/reference points definition

5.3.1 Protocol Endpoints

5.3.1.1 DM Client

The DM Client is the abstract software component that conforms to the requirements for DM Clients specified in this enabler.

5.3.1.2 DM Server

The DM Server is the abstract software component that conforms to the requirements for DM Servers specified in this enabler.

5.3.1.3 Web Server Component

The Web Server Component is a optional logical server responsible to deliver web content for UI interaction with a Web Browser Component on the Device. The DM Server MAY request DM Client to access to this component using Web Browser Component. The DM Server also MAY receive the result of UI interaction from this component. This component is not specified in this enabler.

5.3.1.4 Web Browser Component

The Web Browser Component is an optional logical component responsible to provide UI interaction functionality for the DM Client. DM Client MAY trigger the Web Browser to process web contents provided by the Web Server Component. This component is not specified in this enabler

Informative Note: This component could be implemented as using a standalone web browser application or the browser window could be implemented as web browser component as part of the DM Client application.

5.3.1.5 Data Repository

The data repository is a logical Server, and the DM Client can retrieve and send management data to and from this component by using HTTP Methods or other transport protocols. The DM Server can exchange the management data with this entity

5.3.2 Interfaces

5.3.2.1 DM-1 Server-to-Client Notification

This provides an interface over which Servers may send device management notification to Clients to initiate a Device Management session.

5.3.2.2 DM-2 Device Management Protocol

This provides an interface over which Servers may send device management commands to Clients and Clients may return status and Alerts to Servers. This is an interface that is bearer neutral and offers many standardized bindings including HTTP and HTTPS.

This provides an interface to receive the device management commands from the DM Server for DM Client, over HTTP/HTTPS communication established from the DM Client to the DM Server.

The DM Client MAY report the execution status of the device management command and/or event notifications (Alerts in DM1.x) through this interface.

5.3.2.3 DM-3 Retrieving Bootstrap Information

This provides an interface to retrieve the bootstrap information.

5.3.2.4 DM-4 Delivering Bootstrap Information from Smartcard

The DM Client may be bootstrapped from data stored on a Smart Card. This data will contain the information needed by the DM Client to be bootstrapped. This is a one-way interface.

5.4 Security Considerations

DM 2.0 enabler requires a high level of security, due to the data that is being handled. If a DM Client were to be configured by a rogue DM Server, it is possible for the device to be ruined. If a rogue DM Client were to be configured by a DM Server,

it is possible for the data from that DM Client to propagate into the network (if the DM Client were masquerading as another device).

In the end, the service provider:

- provides mutual authentication between DM Server and DM Client.
- Supports mutual authentication between Data Repository and DM Client.
- does not allow un-authorized access from DM Server to DM Client.
- does not allow un-authorized access from DM Client to DM Server.
- provides secure communication channel between DM Server and DM Client.
- supports secure communication channel between Data Repository and DM Client.

Appendix A. Change History

(Informative)

A.1 Approved Version History

Reference	Date	Description
n/a	n/a	No prior version

A.2 Draft/Candidate Version 2.0 History

Document Identifier	Date	Sections	Description
Draft Versions OMA-AD-DM-V2 0	10 May 2011	All	New baseline as agreed in "OMA-DM-DMNG-2011-0014- INP_Baseline_AD"
	19 Jul 2011	5.2	Incorporated CR:
			OMA-DM-DMNG-2011-0033R01-CR_ArchitectualDiagram
	15 Aug 2011	5.3	Change 2 of 2011-0033R01 was not reflected, and incorporated.
	09 Sep 2011	5.3.1 and 5.3.2	Incorporated CR: OMA-DM-DMNG-2011-0039R01-CR_AD_Adding_Definitions
	02 Oct 2011	1, 4, 4.1 ,	Incorporated CR:
		4.2, 4.3, B.1	OMA-DM-DMNG-2011-0045R3-CR_ AD_UI_Interaction_Flow
			OMA-DM-DMNG-2011-0051R01-CR_AD_SecurityConsideration
			OMA-DM-DMNG-2011-0052R01-CR_AD_Scope_Introduction
	09 Nov 2011	Appendix B	Incorporated CRs:
			OMA-DM-DMNG-2011-0038R04-CR_AD_CallFlows
			OMA-DM-DMNG-20:11-0072R01-CR_AD_Bugfix
	10 Nov 2011	5.2	Incorporated CR:
		5.3.2.3 (new)	OMA-DM-DMNG-2011-0078-CR_AD_BootstrapInterface
	15 Dec 2011	5.2,	Incorporated CR:
		5.3.2.4 (new)	OMA-DM-DMNG-2011-84R04-CR_AD_Interfaces
			OMA-DM-DMNG-2011-85-CR_AD_Diagram_Legend_Fix
	1 Feb 2012	2.2, 5.5(new)	Applied 2012 template
		5.3.1.5	Incorporated CR:
			OMA-DM-DMNG-2011-0089-CR_AD_Management_Data_Interfaces
	20 Feb 2012	2.1, 3.2, 3.3	Incorporated CR:
			OMA-DM-DMNG-2012-0003R01-CR_AD_Bugfix
Candidate Version	06 Mar 2012	N/A	Status changed to Candidate by TP
OMA-AD-DM-V2_0			Ref # OMA-TP-2012-0080- INP_DM_NG_V1.0_AD_for_Candidate_approval
Draft Version	10 May 2012	2.1, 2.2	Incorporated CRs:
OMA-AD-DM-V2_0	-		OMA-DM-DMNG-2012-0030R01-CR_AD_Ref_Bug_Fix
			OMA-DM-DMNG-2012-0031-CR_Add_Missing_Ref
Candidate Version	31 May 2012	N/A	Status changed to Candidate by TP
OMA-AD-DM-V2_0			Ref # OMA-TP-2012-0214-INP_DMNG_AD_for_notification

Appendix B. Flows (informative)

B.1 Client Initiated Session

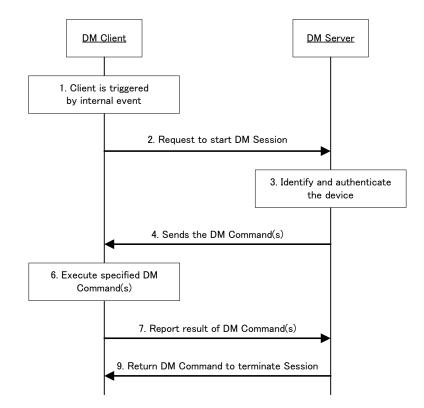


Figure 2: Client Initiated Management Call Flow

This call flow is triggered by internal device event.

- 1. The DM Client is triggered by internal event, such as scheduled timer.
- 2. The DM Client sends the request to the DM Server to start Client Initiated Session.
- 3. The DM Server identifies and authenticates the device.
- 4. The DM Server sends the DM Command(s) to the Device.
- 5. The DM Client executes specified DM Command(s).
- 6. The DM Client reports result of the DM Command operation(s).
- 7. The DM Server returns DM Command to the Device to terminate the management session.

B.2 Server Initiated Session

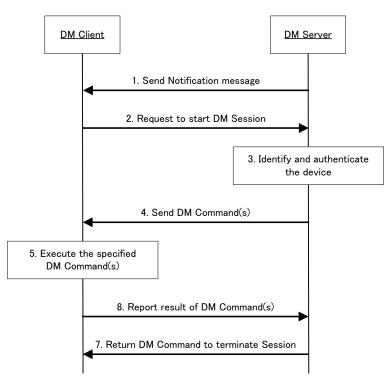


Figure 3: Server Initiated Management Call Flow

This call flow is triggered by a Notification message sent by DM Server:

- 1. The DM Server sends Notification message to the DM Client.
- 2. The DM Client starts Server Initiated Session.
- 3. The DM Server identifies and authenticates the device.
- 4. The DM Server sends the DM Command(s) to the Device.
- 5. The DM Client executes the specified DM Command(s).
- 6. The DM Client reports the result of the DM Command operation(s).
- 7. The DM Server returns DM Command to terminate the management session.

B.3 UI Interaction using Web Browser component

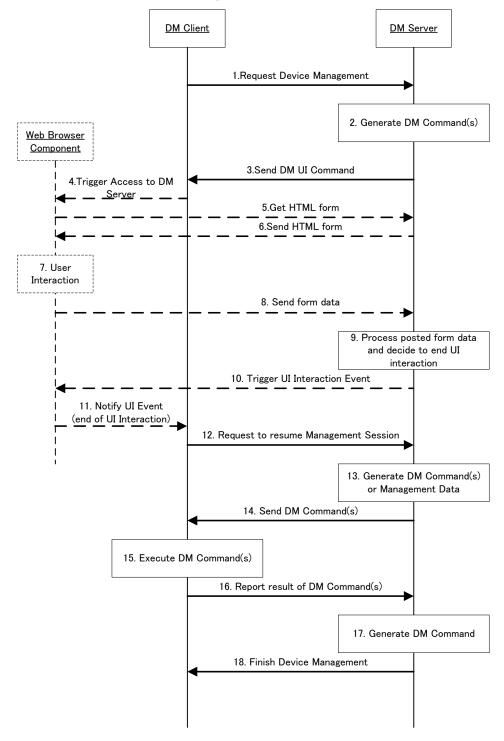


Figure 4: UI Interaction with Web Browser Call Flow

This call flow contains UI interaction using Web Browser component.

- 1. The DM Client sends the request to the DM Server to start Management Session.
- 2. The DM Server generates DM Command(s) internally.

- 3. The DM Server sends the DM Command(s) to be performed on the Device.
- 4. The DM Client triggers Web Browser to access the DM Server internally.
- 5. The Web Browser requests to get a HTML form document for UI interaction.
- 6. The DM Server sends a HTML form document to the Web Browser.
- 7. The Web Browser performs UI interaction with User internally.
- 8. The Web Browser sends form data to the DM Server.
- 9. The DM Server processes posted form data, and decides to end UI interaction.
- 10. The DM Server triggers the Web Browser to notify UI interaction event.
- 11. The Web Browser notifies the UI interaction event to the DM Client.
- 12. The DM Client requests to resume the Management Session.
- 13. The DM Server generates DM Command(s) internally.
- 14. The DM Server sends the DM Command(s) to be performed on the Device
- 15. The DM Client executes specified DM Command operation(s).
- 16. The DM Client reports result of the DM Command operation(s).
- 17. The DM Server generates DM Command internally.
- 18. The DM Server sends DM Command to the Device for finishing the Management Session.