

Push Access Protocol

Candidate Version 2.3 - 16 Mar 2010

Open Mobile Alliance OMA-TS-PAP-V2_3-20100316-C

Use of this document is subject to all of the terms and conditions of the Use Agreement located at http://www.openmobilealliance.org/UseAgreement.html.

Unless this document is clearly designated as an approved specification, this document is a work in process, is not an approved Open Mobile AllianceTM specification, and is subject to revision or removal without notice.

You may use this document or any part of the document for internal or educational purposes only, provided you do not modify, edit or take out of context the information in this document in any manner. Information contained in this document may be used, at your sole risk, for any purposes. You may not use this document in any other manner without the prior written permission of the Open Mobile Alliance. The Open Mobile Alliance authorizes you to copy this document, provided that you retain all copyright and other proprietary notices contained in the original materials on any copies of the materials and that you comply strictly with these terms. This copyright permission does not constitute an endorsement of the products or services. The Open Mobile Alliance assumes no responsibility for errors or omissions in this document.

Each Open Mobile Alliance member has agreed to use reasonable endeavors to inform the Open Mobile Alliance in a timely manner of Essential IPR as it becomes aware that the Essential IPR is related to the prepared or published specification. However, the members do not have an obligation to conduct IPR searches. The declared Essential IPR is publicly available to members and non-members of the Open Mobile Alliance and may be found on the "OMA IPR Declarations" list at http://www.openmobilealliance.org/ipr.html. The Open Mobile Alliance has not conducted an independent IPR review of this document and the information contained herein, and makes no representations or warranties regarding third party IPR, including without limitation patents, copyrights or trade secret rights. This document may contain inventions for which you must obtain licenses from third parties before making, using or selling the inventions. Defined terms above are set forth in the schedule to the Open Mobile Alliance Application Form.

NO REPRESENTATIONS OR WARRANTIES (WHETHER EXPRESS OR IMPLIED) ARE MADE BY THE OPEN MOBILE ALLIANCE OR ANY OPEN MOBILE ALLIANCE MEMBER OR ITS AFFILIATES REGARDING ANY OF THE IPR'S REPRESENTED ON THE "OMA IPR DECLARATIONS" LIST, INCLUDING, BUT NOT LIMITED TO THE ACCURACY, COMPLETENESS, VALIDITY OR RELEVANCE OF THE INFORMATION OR WHETHER OR NOT SUCH RIGHTS ARE ESSENTIAL OR NON-ESSENTIAL.

THE OPEN MOBILE ALLIANCE IS NOT LIABLE FOR AND HEREBY DISCLAIMS ANY DIRECT, INDIRECT, PUNITIVE, SPECIAL, INCIDENTAL, CONSEQUENTIAL, OR EXEMPLARY DAMAGES ARISING OUT OF OR IN CONNECTION WITH THE USE OF DOCUMENTS AND THE INFORMATION CONTAINED IN THE DOCUMENTS.

© 2010 Open Mobile Alliance Ltd. All Rights Reserved.

Used with the permission of the Open Mobile Alliance Ltd. under the terms set forth above.

Contents

1.	SCC	PPE	5
2.		FERENCES	
	2.1	NORMATIVE REFERENCES	
		INFORMATIVE REFERENCES	
3.	TER	RMINOLOGY AND CONVENTIONS	8
3	3.1	CONVENTIONS	8
3	3.2	DEFINITIONS	8
3	3.3	ABBREVIATIONS	9
4.	INT	RODUCTION (INFORMATIVE)	.10
5.	OPE	ERATIONS (NORMATIVE)	.11
5	5.1	PUSH SUBMISSION	.11
	5.2	RESULT NOTIFICATION	
5	5.3	PUSH CANCELLATION	
5	5.4	STATUS QUERY	.14
5	5.5	CLIENT CAPABILITIES QUERY	.14
6.	ADI	DRESSING (NORMATIVE)	.16
	5.1	MULTIPLE RECIPIENT ADDRESSING	
	5.2	MULTICAST/BROADCAST ADDRESSES.	
	5.3	SIP URIS	
7.		SSAGE FORMAT (NORMATIVE)	
	7.1	CONTROL ENTITY FORMAT	
-	7.2	CONTENT ENTITY FORMAT	
	7.3	CAPABILITIES ENTITY FORMAT	
	7.4	EXAMPLE (INFORMATIVE)	
8.		NTROL ELEMENTS & ATTRIBUTES (NORMATIVE)	
	3.1	THE PAP ELEMENT	
8	3.2	THE PUSH-MESSAGE ELEMENT	
	8.2.1		
	8.2.2	1 -	
ð	3.3	THE PUSH-RESPONSE ELEMENT	
	8.3.1 8.3.2	1 6	
	0.3.2 3.4	THE CANCEL-MESSAGE ELEMENT	
_	3. 4 3.5	THE CANCEL-RESPONSE ELEMENT	
C	8.5.1		
8	3.6	THE RESULTNOTIFICATION-MESSAGE ELEMENT	
	8.6.1		
	8.6.2	•	
8	3.7	THE RESULTNOTIFICATION-RESPONSE ELEMENT	
8	8.8	THE STATUSQUERY-MESSAGE ELEMENT	.29
8	3.9	THE STATUSQUERY-RESPONSE ELEMENT	
	8.9.1	1 4	
	3.10	THE CCQ-MESSAGE ELEMENT	
	3.11	THE CCQ-RESPONSE ELEMENT	
	3.12	THE BADMESSAGE-RESPONSE ELEMENT	
		STATUS CODES	
8		STATUS CODE DEFINITIONS	
	8.14		
	8.14		
	8.14		
	8.14	4.4 Service Failure 4xxx	.36

8.14.5 Mobile Client Abort 5xxx	36
9. VERSION CONTROL (NORMATIVE)	37
9.1 IDENTIFICATION OF VERSIONS SUPPORTED	
9.2 USE OF WAP-PAP-VER PROCESSING INSTRUCTION	
9.4 VERSION DISCOVERY CASES	
9.5 VERSION CONSISTENCY	
10. CAPABILITIES NEGOTIATION (NORMATIVE)	40
10.1 CAPABILITIES QUERY	40
10.2 SUBSCRIPTION	
10.3 ASSUMED CAPABILITIES	
11. PAP REFERENCE INFORMATION (NORMATIVE)	
11.1 DOCUMENT IDENTIFIERS	
11.1.1 SGML Public Identifier	
11.1.2 PAF Media Type	
12. EXAMPLES (INFORMATIVE)	
12.1 PUSH-MESSAGE EXAMPLE	
13. PUSH ACCESS PROTOCOL OVER HTTP (NORMATIVE)	
13.1 Addressing	
13.2 MESSAGE FORMAT	
13.3 EXAMPLE (INFORMATIVE)	
13.4 MESSAGE RESPONSES	
13.4.1 HTTP Response Codes	
APPENDIX A. CHANGE HISTORY (INFORMATIVE)	
A.1 APPROVED VERSION HISTORY	
APPENDIX B. STATIC CONFORMANCE REQUIREMENTS (NORMATIVE)	
B.1 PUSH PROXY GATEWAY FEATURES	
B.1.1 Validation	
B.1.2 Operations	
B.1.3 Semantics	50
Cian was	
Figures	
Figure 1. Push Architecture	10
Figure 2. Push Submission	11
Figure 3. Push Submission with Confirmation	
Figure 4. Push Cancellation	
Figure 5. Status Query Operation	
Figure 6. Client Capabilities Query Operation	15
Tables	
Table 1 - Status Codes	32

1. Scope

This specification defines the Push Access Protocol (PAP). The PAP is intended for use in delivering content from Push Initiators to push proxy gateways for subsequent delivery to devices, including laptops, cellular phones and pagers. Example messages include news, stock quotes, weather, traffic reports, and notification of events such as email arrival. With push functionality, users are able to get information without having to request that information. In many cases it is important for the user to get the information as soon as it is available.

The push access protocol is not intended for use over the air.

2. References

2.1 Normative References

[HTML4] "HTML 4.0 Specification, W3C Recommendation, revised on 24-Apr-1998", D. Raggett et al.,

April 24 1998. URL:http://www.w3.org/TR/1998/REC-html40-19980424

[ISO8601] "Data elements and interchange formats - Information interchange - Representation of dates and

times", International Organization For Standardization (ISO), 15-June-1988

"Data elements and interchange formats - Information interchange - Representation of dates and times, Technical Corrigendum 1", International Organization For Standardization (ISO) -

Technical Committee ISO/TC 154, 01-May-1991

[PushOTA] "Push OTA Protocol Specification". Open Mobile Alliance™. OMA-TS-PushOTA-V2_3.

URL:http://www.openmobilealliance.org/

[PPGServ] "Push Proxy Gateway Service", Open Mobile Alliance™. OMA-TS-PPGService-V2_3. URL:

http://www.openmobilealliance.org/

[PushArch] "Push Architectural Overview". Open Mobile AllianceTM. OMA-AD-Push-V2_3

URL:http://www.openmobilealliance.org/

[PushCBS] "Push Over the Air Technical Specification – CBS Adaptation". Open Mobile AllianceTM.

OMA-TS-Push_CBS_Adaptation-V1_0. URL:http://www.openmobilealliance.org/

[PushMsg] "Push Message Specification". Open Mobile AllianceTM. OMA-TS-Push_Message-V2_3.

URL:http://www.openmobilealliance.org/

[RFC1738] "Uniform Resource Locators (URL)", T. Berners-Lee, et al., December 1994.

URL: http://www.ietf.org/rfc/rfc1738.txt

[RFC2046] "Multipurpose Internet Mail Extensions (MIME) Part Two: Media Types", N. Freed, et al.

November 1996, URL: http://www.ietf.org/rfc/rfc2046.txt

[RFC2119] "Key words for use in RFCs to Indicate Requirement Levels". S. Bradner. March 1997.

URL: http://www.ietf.org/rfc/rfc2119.txt

[RFC2387] "The MIME Multipart/Related Content-type", E. Levinson, August 1998, URL:

http://www.ietf.org/rfc/rfc2387.txt

[RFC2616] "Hypertext Transfer Protocol – HTTP/1.1", R. Fielding, et al. June 1999, URL:

http://www.ietf.org/rfc/rfc2616.txt

[RFC4234] "Augmented BNF for Syntax Specifications: ABNF". D. Crocker, Ed., P. Overell. October 2005,

URL:http://www.ietf.org/rfc/rfc4234.txt

[RFC5627] "Obtaining and Using Globally Routable User Agent URIs (GRUUs) in the Session Initiation

Protocol (SIP)". J. Rosenberg, October 2009, URL:http://www.ietf.org/rfc/rfc5627.txt

[SCRRULES] "SCR Rules and Procedures", Open Mobile Alliance™, OMA-ORG-

SCR_Rules_and_Procedures, <u>URL:http://www.openmobilealliance.org/</u>

[UAPROF] "OMA User Agent Profile", Open Mobile AllianceTM, OMA-UAProf-v2_0. URL: <u>URL:</u>

http://www.openmobilealliance.org/

[WDP] "Wireless Datagram Protocol". WAP ForumTM

WAP-259-WDP. URL: http://www.openmobilealliance.org/

[WSP] "Wireless Session Protocol". WAP ForumTM

WAP-230-WSP. URL: http://www.openmobilealliance.org/

[XML] "Extensible Markup Language (XML) 1.0 (Second Edition)", W3C Recommendation 6-October-

2000. T. Bray, et al, 6-October-2000. URL: http://www.w3.org/TR/REC-xml

2.2 Informative References

[OMADICT] "Dictionary for OMA Specifications", Open Mobile AllianceTM,

OMA-ORG-Dictionary, URL:http://www.openmobilealliance.org/

[RDF] "Resource Description Framework (RDF) Model and Syntax Specification", W3C

Recommendation, 22-February-1999. URL: http://www.w3.org/TR/REC-rdf-syntax

[RFC822] "Standard for the Format of ARPA Internet Text Messages", D. Crocker, August 1982.

URL: http://www.ietf.org/rfc/rfc0822.txt

[RFC2246] "The TLS Protocol Version 1.0", T. Dierks, C. Allen. January 1999, URL:

http://www.ietf.org/rfc/rfc2246.txt

[RFC2396] "Uniform Resource identifiers (URI)", T. Berners-Lee, et al., August 1998.

URL: http://www.ietf.org/rfc/rfc2396.txt

3. Terminology and Conventions

3.1 Conventions

The key words "MUST", "MUST NOT", "REQUIRED", "SHALL", "SHALL NOT", "SHOULD", "SHOULD NOT", "RECOMMENDED", "MAY", and "OPTIONAL" in this document are to be interpreted as described in [RFC2119].

All sections and appendixes, except "Scope" and "Introduction", are normative, unless they are explicitly indicated to be informative.

3.2 Definitions

Application An implementation of a related set of functions that perform useful work, often enabling one or more

services [OMADICT]

Application-Level

The ability to address push content between a particular user agent on a client and push initiator on a

Addressing ser

Bearer Network A network used to carry the messages of a transport-layer protocol between physical

devices[OMADICT].

Client A device, user agent, or other entity that acts as the receiver of a service [OMADICT]

Content Digitized work that is processed, stored, or transmitted. It includes such things as text, presentation,

audio, images, video, executable files, etc. Content may have properties such as media type, mime

type, etc [OMADICT]

Device Equipment which is normally used by users for communications and related activities. The definition

can be extended to cover remote monitoring applications where there is no user present, but the communications to and from the remote monitor use the same communications channels as when used

by users [OMADICT]

End-user An individual who uses services and content[OMADICT]..

Multicast Message A push message containing a single address which implicitly specifies more than one OTA client

address

information, between a Push Initiator and a Push Proxy/Gateway.

Push Framework The entire push system. The push framework encompasses the protocols, service interfaces, and

software entities that provide the means to push data to user agents in the client.

Push Initiator An entity or service that intiates Push content delivery to Push clients [OMADICT].

Push OTA Protocol A protocol used for conveying content between a Push Proxy/Gateway and a certain user agent on a

client.

Push Proxy Gateway A gateway acting as a Push proxy for Push Initiators, providing over-the-air Push message

delivery services to Push clients [OMADICT].

Point-to-Multipoint Push Push content delivery to a group of users through the OTA-PTM Push-OTA protocol

variant.

Push Session An active point-to-point transport protocol session over which push operations can be executed.

Server An entity that provides resources to clients in response to requests [OMADICT].

User An entity which uses services. Example: a person using a device as a portable telephone

[OMADICT].

User agent Any software or device that acts on behalf of a user, interacting with other entities and

processing resources [OMADICT].

XML The Extensible Markup Language is a World Wide Web Consortium (W3C) standard for

Internet markup language, of which WML is one such language [OMADICT]

3.3 Abbreviations

ABNF Augmented Backus-Naur Form

BCAST OMA Broadcast Services
CBS Cell Broadcast Service
DTD Document Type Definition
HTTP Hypertext Transfer Protocol

IANA Internet Assigned Numbers Authority

IP Internet Protocol

MBMS Multimedia Broadcast/Multicast Service

OTA Over The Air

PAP Push Access Protocol

PI Push Initiator

PPG Push Proxy Gateway
PTM Point-to-Multipoint
QoS Quality of Service

RDF Resource Description Framework

RFC Request For Comments

SGML Standard Generalized Markup Language

SI Service Indication

SIP Session Initiation Protocol

SLService Loading SSL Secure Socket Layer TLS Transport Layer Security URI Uniform Resource Identifier Uniform Resource Locator **URL** UTC Universal Time Co-ordinated Wireless Application Protocol WAP WDP Wireless Datagram Protocol WSP Wireless Session Protocol **XML** Extensible Mark-up Language

4. Introduction

(Informative)

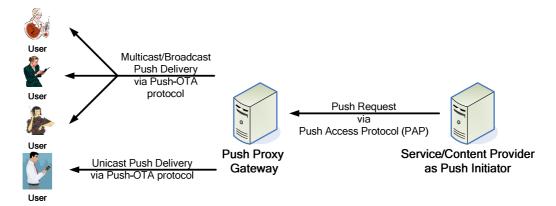


Figure 1. Push Architecture

Figure 1 shows the Push architecture. The *Push Access Protocol* is used by a Push Initiator residing on an Internet server to access a push proxy gateway. This *access* protocol is the subject of this specification.

The Push Access Protocol is designed to be independent of the underlying transport protocol. This specification defines in section 13 how to implement PAP over HTTP [RFC2616]; other transports (e.g. SMTP) may be described in the future.

5. Operations

(Normative)

This section gives an overview of the operations defined for the push access protocol. Detailed field definitions can be found in section 8.

The Push Initiator is able to initiate the following operations to the Push Proxy Gateway:

- a) Submit a Push (see section 5.1)
- b) Replace a previously submitted Push Message (see section 5.1)
- c) Cancel a Push (see section 5.3)
- d) Query for status of a Push (see section 5.4)
- e) Query for wireless device capabilities (see section 5.5)

The PPG is able to initiate the following message to the Push Initiator:

a) Result notification (see section 5.2)

All operations are request/response - for every initiated message, there is a response back to the initiator.

5.1 Push Submission

The purpose of the Push Submission is to deliver or replace a push message from a Push Initiator to a PPG, which should then deliver the message to a user agent in a device on the wireless network. The Push message contains a control entity and a content entity, and MAY contain a capabilities entity. The control entity is an XML document that contains control information (push-message, section 8.2) for the PPG to use in processing the message for delivery. The content entity represents content to be sent to the wireless device. The capabilities entity contains client capabilities assumed by the Push Initiator and is in the RDF [RDF] format as defined in the User Agent Profile [UAPROF]. The PPG MAY use the capabilities information to validate that the message is appropriate for the client.

The response to the push request is an XML document (push-response, section 8.3) that indicates initial acceptance or failure. At minimum the PPG MUST validate against the DTD [XML] the control entity in the message and report the result in the response. The PPG MAY indicate, using progress-note (if requested by the Push initiator in the progress-notes-requested attribute), that other validations have been completed. The contents and number of progress-notes are implementation specific. A typical response message may contain progress notes for each stage of internal processing. The processing stages used are implementation specific.

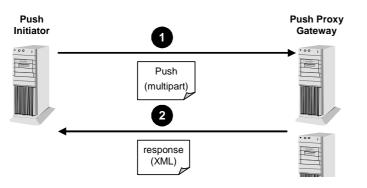




Figure 2. Push Submission

There are provisions in the Push message to specify multiple recipients. The response message corresponds to the submit message, so there is one response message for one push message, regardless of the number of addresses specified.

If the Push Initiator desires information related to the final outcome of the delivery, then it MUST request a result notification information in the push submission and provide a return address (e.g. URL).

Support for the push submission operation is REQUIRED in a PPG.

5.2 Result Notification

This operation is used by the PPG to inform the initiator of the final outcome of a push submission, if requested by the Push Initiator. The message may also contain a content entity from the terminal.

This notification (arrow 5, below) tells the Push Initiator that the message was sent (transmitted, as in arrow 3), delivered (confirmation received from the terminal, as in arrow 4), it expired, was cancelled, or there was an error. If there was a processing error, the notification SHOULD be sent immediately upon detection of the error to the Push Initiator and the message should not be sent to the client. Otherwise, the notification MUST be sent after the message delivery process has been completed. For delivery via unicast methods, the delivery process is considered completed when the message is no longer a candidate for delivery, e.g. the message has expired. For delivery via broadcast or multicast methods, the timing of result notification is implementation-specific, as described below.

If the push submission is indicated as rejected in step two in Figure 3, then no result notification will be sent. The Push Initiator MUST have provided a return address (e.g. URL) during the push operation for this notification to be possible.

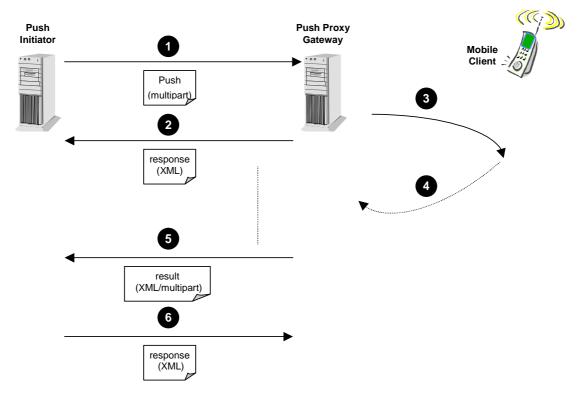


Figure 3. Push Submission with Confirmation

The delivery-method is reported as "unconfirmed" after unconfirmed delivery. The delivery-method is reported as "confirmed" after confirmed delivery.

The PPG MAY support delivery of a collective result notification for Push messages via PAP message, if the Push Initiator had requested a result notification when using broadcast or multicast methods. This paragraph addresses PPG's that support PTM-Push with result notification. To deliver result notification of the push message, the PPG SHALL send the result notification to the Push Initiator at an appropriate time per the specific Push-enabled service requirements. The result notification can be derived:

- via the result notification message after receiving the confirmation message. The result can be successful or failed responses received after a confirmation waiting period
- after a certain percentage (as determined by the deployment) of the target user group has responded. The size of the target group may be determined (for example) from a group management server such as an OMA XDM server which may be queried before sending the Push content..
- after a confirmation from the underlying transport service which may be indicated by connection to broadcast/multicast servers used in successful delivery of the Push content,, e.g. BM-SC
- after a confirmation from a content server, e.g. referenced in the Push message for content indirection

The number of successful or failed deliveries can be derived from the count of terminal addresses in the successful-recipients element. How the PPG determines delivery success/failure is implementation-specific, except where a Push-OTA variant supporting confirmed Push was used for a terminal.

The PI may request an explicit list of terminals to which delivery was successful or unsuccessful. If requested by the PI, the PPG SHALL include the list of terminals in the result notification. If the result notification of a terminal is indicated as failed, the PI may reattempt delivery according to the address element returned in the result notification.

The result notification message contains one or two entities; always an XML document that contains the final message outcome, and optionally a content entity from the terminal (resultnotification-message, section 8.6). The response to the result notification message is also an XML document (resultnotification-response, section 8.7). Support for this operation is REQUIRED in a PPG.

5.3 Push Cancellation

The purpose of the Push Cancellation is to allow the Push Initiator to attempt to cancel a previously submitted push message. The Push Initiator initiates this operation. The PPG responds with an indication of whether the request was successful or not.

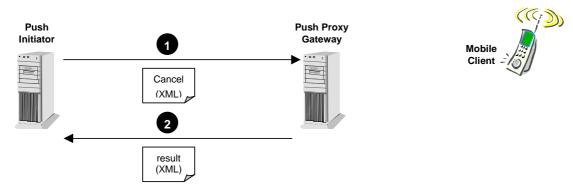


Figure 4. Push Cancellation

The cancel message (cancel-message, section 8.4) and the result message (cancel-response, section 8.5) are XML documents. If a message for which a result notification was requested is cancelled, the result notification MUST be sent and MUST report a message-state of "cancelled".

Support for this operation is OPTIONAL in a PPG. If this capability is not supported in a PPG, the status "Not Implemented" MUST be returned in the response.

5.4 Status Query

The status query operation allows the Push Initiator to request the current status of a message that has been previously submitted. If status is requested for a message which is addressed to multiple recipients, the PPG MUST send back a single response containing status query results for each of the recipients.

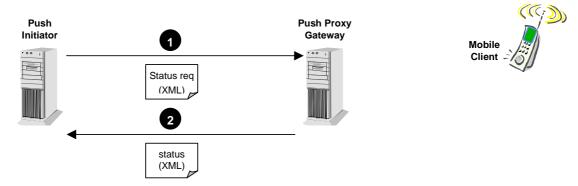


Figure 5. Status Query Operation

The status request (statusquery-message, section 8.8) and response (statusquery-response, section 8.9) messages are XML documents.

Support for this operation is OPTIONAL in a PPG. If this capability is not supported in a PPG, the status "Not Implemented" MUST be returned in the response.

5.5 Client Capabilities Query

This operation allows the Push Initiator to query the PPG for the capabilities of a specific device. If the capabilities for a particular device can be found, the response is a multipart/related document containing the ccq-response (section 8.11) element in an XML document and, in the second entity, the actual client capabilities information in RDF [RDF] as defined in the User Agent Profile [UAPROF]. Otherwise, the response is sent as a plain application/xml ccq-response entity.

The PPG MAY add to the capabilities reported if the PPG is willing to perform transformations to the formats supported by the client. For example, if a client has JPG support but not GIF and a PPG is willing to convert GIF files to JPG, then the PPG may report that the client can support JPG and GIF files. The capabilities reported may be the combined PPG and client capabilities and they may have been derived from session capabilities or retrieved from a CC/PP server. Capabilities may also be derived using implementation dependent means.

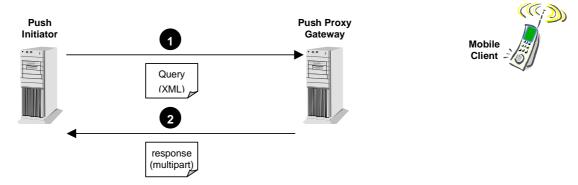


Figure 6. Client Capabilities Query Operation

The query message (ccq-message, section 8.10) is an XML document that specifies the client for which the capabilities are desired.

Support for this operation is OPTIONAL in a PPG.

6. Addressing

(Normative)

There are three addresses to be considered by the Push Initiator: the push proxy gateway address, the device address, and the result notification address. The push proxy gateway address must be known by the Push Initiator. This address is needed at the layer below the push access protocol. The push proxy gateway is addressed using a unique address that depends on the underlying protocol. For example, when the underlying protocol is HTTP, a URL [RFC1738] is used.

The device addressing information is included as part of the message content (XML tagged content). Any character allowed in an RFC822 address may appear in the device address field.

In addition, a "notify-requested-to" address may be provided by the Push Initiator when required so that the push proxy gateway can later respond to the Push Initiator with result notification.

6.1 Multiple Recipient Addressing

There are scenarios in which a Push Initiator may want to send identical messages to multiple recipients. Rather than submitting multiple identical push messages, one to each recipient, the Push Initiator may submit a single push message addressed to multiple recipients. This section is intended to clarify behaviour related to operations on multiple recipients.

When the PPG returns the push-response message, after a push submission to multiple recipients, the response corresponds to the message, regardless of the number of recipients specified in the push submission (there is one response for each push submission).

When a Push Initiator requests status (section 8.8) with multiple addresses specified, the PPG MUST reply with a single statusquery-response (section 8.9) containing the individual statuses. The same is true when only a push-id is specified (no address specified) in the query for status of a multiple recipient message.

Result notifications (section 8.6) MUST be sent by the PPG for each individual recipient, if result notification is requested by the Push Initiator during the submission of a message to multiple recipients.

In cases where a message is sent to multiple recipients and later a cancel is requested by the initiator, the PPG MAY send back individual responses related to each of the multiple recipients or it MAY send responses related to many or all of the recipients.

Support of multiple addresses is OPTIONAL in a PPG.

6.2 Multicast/Broadcast Addresses

There are scenarios in which a single address submitted by a PI may be expanded by a PPG into multiple addresses for delivery. In addition, a single address transmitted on a wireless network may be received by multiple devices (e.g. broadcast). This type of service is expected for the distribution of information of interest to a broad population (e.g. news, weather, and traffic). This section is intended to clarify behaviour related to operations involving multicast and broadcast addresses.

For Push messages to be delivered via PTM-Push, the Push target addressing could be user-defined identifiers, device addresses or PLMN location addresses [PPGServ]. PPG may use various transport bearer bindings to deliver Push messages to multiple Push Client, such as MBMS[PushOTA], BCAST[PushOTA] or CBS[PushCBS].

Since the address expansion is done in the PPG or in the wireless network, the behaviour between the PI and the PPG is identical to behaviour as if the address were not expanded. The response contains the individual address as submitted by the PI

6.3 SIP URIS

A single SIP URI submitted by a PI may be resolved by the network to multiple devices and the push message be delivered to all of them. Since the address expansion is done in the network, the behaviour between the PI and the PPG is identical to behaviour as if the address were not expanded. The response contains the individual address as submitted by the PI.

7. Message Format

(Normative)

The push access protocol is independent of the transport used.

PAP messages carry control information, and in certain cases also content and client capabilities information. The table below summarises what kind of information the different PAP messages may carry (M=Mandatory, O=Optional, -=Not Permitted):

Message Type	Control Entity	Content Entity	Capabilities Entity
push-message	M	M	0
push-response	M	-	-
cancel-message	M	-	-
cancel-response	M	-	-
resultnotification-message	M	0	-
resultnotification-response	M	-	-
statusquery-message	M	-	-
statusquery-response	M	-	-
ccq-message	M	-	-
ccq-response	M	-	0
badmessage-response	M	-	-

Control information includes command/response messages between the PPG and the Push Initiator, and parameters passed to the PPG for use in sending content to the wireless device. Examples of this type of information include the wireless device address, the delivery priority of the message, etc. This information is not normally delivered to the wireless device.

Content is information that is intended for the wireless device, or information returned from the wireless device. This information might be intelligible only to the wireless device (e.g. may be encrypted or may be application data for an application unknown to the PPG) or it may be recognisable by the PPG (e.g. HTML or WML). The PPG may be configured to perform some transformation on recognisable content (e.g. HTML to WML) for certain wireless devices. The other category of information is client capability information as specified in the User Agent Profile [UAPROF].

When more than control is carried in a message, the format of the message is a MIME multipart/related [RFC2387] compound object. When only control information (e.g. for message responses) is carried in a message, the format of the message is a simple application/xml entity.

7.1 Control Entity Format

The control entity is a MIME body part which holds an XML document containing one pap element as defined in section 8.1. The control entity MUST be included in every PAP request and response. The control entity MUST be the first entity in the MIME multipart/related message.

7.2 Content Entity Format

The content entity is a MIME body part containing the content to be sent to (as specified in [PushMsg]) or from (application dependant) the wireless device. The content type is not defined by the PAP, but can be any type as long as it is described by MIME. The content entity MUST be the second entity in the MIME multipart/related message.

7.3 Capabilities Entity Format

The capabilities entity is a MIME body part containing the Push Initiator's assumed subset of the capabilities of the wireless device/user agent, or a specific device's capabilities as determined by the PPG. The capabilities format is specified in the User Agent Profile [UAPROF]. The capabilities entity, if present, MUST be the third entity in the Push Submission MIME multipart/related message and MUST be the second entity in a Client Capabilities Query response.

7.4 Example

(Informative)

The following is an example of a push request multipart body containing an XML document (control entity), a content entity, and a capabilities entity.

```
Content-Type: multipart/related; boundary=asdlfkjiurwghasf;
             type="application/xml"
--asdlfkjiurwghasf
Content-Type: application/xml
<?xml version="1.0" encoding="UTF-8"?>
Push Access Protocol (PAP) v2.3 Document Type Definition.
Copyright Open Mobile Alliance Ltd., 2005 All rights reserved.
PAP is an XML language. Typical usage:
   <?xml version="1.0"?>
   <!DOCTYPE pap PUBLIC "-//OMA//DTD PAP 2.3//EN"</pre>
              "http://www.openmobilealliance.org/tech/DTD/pap_2.3.dtd"
             [<?wap-pap-ver supported-versions="2.3,2.2,2.1,2.0,1.*"?>]>
<pap>
  ...control for PPG..
</pap>
--asdlfkjiurwghasf
Content-Type: text/vnd.wap.si
  .. Service Indication push message example..
--asdlfkiiurwghasf
Content-Type: application/xml
  ..assumed client capabilities..
--asdlfkjiurwghasf--
```

The XML document contains all control information needed by the PPG to deliver the message to the wireless client. The information intended for the wireless client is carried in the second entity as a push message [PushMsg].

8. Control Elements & Attributes

(Normative)

This section describes the elements found in the PAP 2.3 DTD. They are described in the order they appear in the PAP 2.3 DTD.

8.1 The pap Element

```
<!ELEMENT pap
                                    push-message
                                    push-response
                                    cancel-message
                                    cancel-response
                                    resultnotification-message
                                    resultnotification-response
                                    statusquery-message
                                    statusquery-response
                                    ccq-message
                                    ccq-response
                                    badmessage-response) >
<!ATTLIST pap
         product-name
                                  CDATA
                                                     #IMPLIED
```

The pap element specifies a set of elements that describe messages. The elements are tagged with "message" or "response" suffix to make it clear when they are messages or responses to messages.

Attributes

product-name=CDATA

This attribute contains the name or identification of the pap handling application that generated the message. It may be useful in operational compatibility between various vendor implementations.

8.2 The push-message Element

```
<!ELEMENT push-message ( address+, quality-of-service? ) >
<!ATTLIST push-message
                                      CDATA
                                                         #REQUIRED
          push-id
          replace-push-id
                                      CDATA
                                                         #IMPLIED
          replace-method
                                        pending-only
                                                         "all"
                                        all )
          deliver-before-timestamp
                                      %Datetime;
                                                         #IMPLIED
          deliver-after-timestamp
                                                         #IMPLIED
                                      %Datetime;
          source-reference
                                      CDATA
                                                         #IMPLIED
          ppg-notify-requested-to
                                                         #IMPLIED
                                      CDATA
          progress-notes-requested
                                      ( true | false )
                                                        "false"
```

The push-message element has two component elements that further describe push messages. The PPG MUST support one address and MAY support multiple addresses (address+).

Direction: (Push Initiator→PPG)

Attributes

push-id=CDATA

This attribute is assigned by the Push Initiator and serves as a message ID. It can be used to cancel or check status on this message. The Push Initiator is responsible for its global uniqueness.

In order avoid conflicts between push-ids, it is recommended that content developers use an address (e.g. URL) within their control combined with an identifier for the push-message as the value for push-id (for example: "www.openmobilealliance.org/123" or "123@openmobilealliance.org").

replace-push-id=CDATA

The presence of this attribute indicates that the PI is requesting this push message to replace a previously submitted, still pending push message with push-id equal to the replace-push-id in this push message. The procedure is as follows:

- The pending push message is cancelled for all recipients listed in this push message if possible, and left unaffected for those recipients for whom the pending message cannot be cancelled. Examples of reasons for making cancellation for a certain recipient impossible include: the push message has already been sent to that recipient or, in the case of confirmed push, the PPG is waiting for the push message sent to that recipient to be confirmed.
- · Result notifications are (if requested) sent to the PI for all recipients whose pending message was successfully cancelled, using its originally assigned push-id.
- This push message is treated as a new push submission as indicated by the replace-method attribute (see below).

Support for the replace operation described above is OPTIONAL in a PPG. A PPG that does not support the replace operation MUST respond with status code 3011 (see section 8.13) if the PI requests replacement.

The absence of the replace-push-id attribute indicates that this push message MUST NOT replace any previously submitted push message, i.e. it is a new push submission.

```
replace-method=CDATA
```

This attribute is used in conjunction with the replace-push-id attribute described above, and is ignored if that attribute is not present.

The attribute value "all" (default value) indicates that this push message MUST be treated as a new push submission for all recipients listed in this push message, no matter if a previously submitted push message with push-id equal to the replace-push-id in this push message can be found or not.

The value "pending-only" indicates that this push message should be treated as a new push submission only for those recipients who have a pending push message that is possible to cancel. In this case, if no push message with push-id equal to the replace-push-id in this push message can be found, the PPG MUST respond with status code 2004 (see section 8.13) in the response-result message. Status code 2008 may be returned in response-result if no message can be cancelled. Status code 2008 may also be returned in a subsequent resultnotification-message to indicate a non-cancellable message for an individual recipient.

```
deliver-before-timestamp=%Datetime
```

This attribute specifies the date and time by which the content must be delivered to the wireless device. Content that has aged beyond this date MUST not be transmitted. PPGs that do not support this function MUST reject the message. The time MUST be represented in Co-ordinated Universal Time (UTC), a 24-hour timekeeping system. The following representation based on [ISO8601] as specified in [HTML4] MUST be used:

```
YYYY-MM-DDThh:mm:ssZ

Where: YYYY = 4 digit year ("0000" ... "9999")

MM = 2 digit month ("01"=January, "02"=February ... "12"=December)

DD = 2 digit day ("01", "02" ... "31")

hh = 2 digit hour, 24-hour timekeeping system ("00" ... "23")

mm = 2 digit minute ("00" ... "59")

ss = 2 digit second ("00" ... "59")

Z = UTC
```

Example: "1999-04-30T06: 45:00Z" means 6.45 in the morning on the 30th of April 1999 UTC.

deliver-after-timestamp=%Datetime

This attribute specifies the date and time after which the content should be delivered to the wireless device. Content MUST not be transmitted before this date. The time format is the same as that used in deliver-before-timestamp. PPGs that do not support this function MUST reject the message.

```
source-reference=CDATA
```

This attribute contains a textual name of the content provider. This is useful to a PPG operator in identifying the originator of the message.

```
ppg-notify-requested-to=CDATA
```

This attribute specifies the address (e.g. URL) that the PPG should use for notification of results, using resultnotification-message, related to this message. The presence of this attribute indicates that the notification is requested. If the Push Initiator does not want a notification, then the Push Initiator MUST NOT provide this attribute. If a notification is requested, the PPG MUST later indicate the message outcome to the Push Initiator at the address specified in this attribute.

```
progress-notes-requested=( true | false )
```

This attribute informs the PPG as to whether or not the PI wants to receive progress notes. A value of "true" means that notes are requested.

8.2.1 The address Element

The address element contains the target device address for use by the PPG.

Attributes

address-value=CDATA

This attribute must contain a text string that represents the client address. It may be a logical address.

8.2.2 The quality-of-service Element

```
<!ELEMENT quality-of-service EMPTY >
<!ATTLIST quality-of-service
          priority
                                  ( high | medium | low )
                                                                   "medium"
                                    confirmed | preferconfirmed
          delivery-method
                                      confirmed-with-response
                                      oneshot
                                      unconfirmed | notspecified ) "notspecified"
          network
                                  CDATA
                                                                   #IMPLIED
          network-required
                                           false )
                                  (true
                                                                   "false"
                                  CDATA
                                                                   #TMPLIED
          bearer
          bearer-required
                                  (true | false)
                                                                   "false"
```

The quality-of-service element conveys the delivery qualities desired by the Push Initiator. When the requested quality-of-service cannot be honoured by the PPG, the request MAY be rejected with an appropriate error code. It is also used to convey the delivery qualities that were used by the PPG during message delivery. When sent to the PI, it MUST reflect the delivery qualities that were used by the PPG.

If a specific bearer has been explicitly indicated by the PI in the quality-of-service element, the usability of the bearer will be checked by the PPG. If the bearer is not available or no specific bearer is indicated, the PPG may select an available bearer from the bearers associated with the target address. PPG's may inform PI of the selected bearer in these cases, but how this is done is not addressed in this release.

In the case that the quality-of-service element specifies SMS as the bearer type (via the value in bearer) and that the bearer is required, then it should be noted that this bearer may be limited in terms of its capacity to transport any single push content entity. Although the bearer supports a mechanism for segmenting content over a number of short-messages [WSP] there are operational limits on the maximum number of individual SMS messages allowed.

It is therefore a recommendation in this specification that if the quality-of-service requires that the *content entity* be transported over SMS then the push initiator SHOULD limit the payload size such that it can be encapsulated by a maximum of 4 SMS messages. This recommendation does not affect the payload size for experimental push content types.

For maximum efficiency using the mechanism of pushing content over SMS [WDP] it is recommended that the push initiator reduce the payload size to a size compatible with a single SMS message for the specific SMS bearer.

As an example – The upper limit per SMS message in GSM SMS 120 characters, allowing in this case a maximum of 480 bytes to be used for the content, however it should be noted that the content is encoded into a push message [PushMsg], which also includes meta data.

Attributes

```
priority=( high | medium | low )
```

This attribute specifies the delivery priority of the message. Valid values are "low", "medium", and "high". The value "high" indicates the fastest delivery is desired. The value "low" indicates the slowest delivery. The actual delivery latencies associated with these qualities are implementation specific. The methods used to reduce delivery latency are implementation dependent, but may include the use of a different bearer or the reordering of messages waiting transmission to send the higher priority messages first. PPG support of priority functionality is OPTIONAL.

The delivery-method attribute is used to indicate the over the air delivery method desired by the Push Initiator. Valid values are "confirmed", "preferconfirmed", "confirmed-with-response", "oneshot", "unconfirmed" and "notspecified".

The value "confirmed" means that client confirmation of the message delivery is available to the PI. The value "unconfirmed" is used to request that the message be delivered in an unconfirmed manner. In certain cases, the PPG may select confirmed OTA delivery; however, any result notification contents will indicate that the message was sent in an unconfirmed manner. Note that a Push Initiator may request client confirmation without requesting ppg-

notify-requested-to- the result is that the message is confirmed over the air but the PPG does not inform the Push Initiator.

The value "unconfirmed" means that client confirmation of the message delivery is not available to the PI.

The value "confirmed-with-response" informs the PPG as to whether or not the PI is prepared to receive content from the wireless device in response to a confirmed push. The content, if any, is returned in the corresponding resultnotification-message(s). When processing a push submission, the PPG MUST respond with status code 2000 (see section 8.13) in the response-result element if this attribute value is "confirmed-with-response" and the ppg-notify-requested-to attribute (in the push-message element) is empty or missing.

The value "oneshot" means that client confirmation of the message delivery is not available to the PI. Also, the PPG MUST attempt to deliver the message only once, and ensure that a one-shot delivery attempt can be made on the underlying bearer (e.g. not use the store-and-forward and retry capabilities provided by an SMSC). If not possible, the PPG MUST respond with status code 3012 (see section 8.13) in the response-result element.

The value "preferconfirmed" allows the Push Initiator to inform the PPG of preferences. The PPG SHOULD try to deliver the message as preferred, but may use another method if not able to use the preferred choice. The value "unconfirmed" means that the message MUST be delivered in an unconfirmed manner.

The value "notspecified" indicates that the Push Initiator does not care whether the PPG uses confirmed delivery or unconfirmed delivery, i.e. client confirmation of the message delivery may or may not be available to the PI - the choice is up to the PPG.

network=CDATA

The network desired for use when delivering the message. Network types are defined in an appendix of [WDP]. The value of this attribute is case insensitive.

```
network-required=( true | false )
```

If "true" the specified network must be used.

bearer=CDATA

The bearer desired for use when delivering the message. Bearer types are defined in an appendix of [WDP]. The value of this attribute is case insensitive.

```
bearer-required=( true | false )
```

If "true" the specified bearer must be used

8.3 The push-response Element

The push-response element contains information about the outcome of the push submission. The push-id can be used by the Push Initiator to associate the response with the related push-message.

Direction: (PPG→Push Initiator)

Attributes

push-id=CDATA

This attribute is the message ID that was assigned by the Push Initiator for the corresponding push-message. It can be used to match the response to the message.

```
sender-address=CDATA
```

This attribute contains the address to which the message was originally posted (e.g. the PPG's URL in the case of a message deposited via HTTP).

```
sender-name=CDATA
```

This attribute may specify the textual name of the PPG (useful to human operators).

```
reply-time=%Datetime
```

This attribute specifies the date and time associated with the creation of the response. The time format is the same as that used in deliver-before-timestamp.

8.3.1 The progress-note Element

The progress-note element allows the PPG to specify the outcome of various stages of processing of the submitted push-message. There should be one progress-note element for each stage reported. The support of the progress-note element by the PPG is OPTIONAL. This element is useful for debugging implementations of Push Initiators.

Attributes

stage=CDATA

This attribute contains text or a code that indicates the stage of message processing completed. The actual value for this attribute is implementation specific.

note=CDATA

This attribute contains a textual description of the outcome of the stage completed.

time=%Datetime

This attribute specifies the date and time that the stage completed. The time format is the same as that used in deliver-before-timestamp.

8.3.2 The response-result Element

The response-result element allows the PPG to specify a code for the outcome of the submission of the push-message operation. This code represents the immediate status after the message has been submitted. Another element (resultnotification-response) is used to indicate the final outcome. The detection of a response-result indicates to the Push Initiator that no more progress notes are to be expected for this message.

Attributes

code=CDATA

This attribute contains a code that indicates the status of the submission. See Status Codes (section 8.13).

desc=CDATA

This attribute contains a textual description of the outcome of the submission.

8.4 The cancel-message Element

The cancel-message element is used by the Push Initiator to cancel a message that was previously submitted. The push-id should be that of the message which is to be cancelled. If address is not specified, then all messages with the specified push-id are to be cancelled. Multiple addresses may be specified.

Direction: (Push Initiator→PPG)

Attributes

push-id=CDATA

This attribute is the message ID that was assigned by the Push Initiator for the push-message that is to be cancelled

8.5 The cancel-response Element

The cancel-response element is used by the PPG to inform the Push Initiator of the outcome of a cancel-message that was previously submitted. The push-id can be used by the Push Initiator to associate the response with the related cancel-message.

Direction: (PPG→Push Initiator)

Attributes

push-id=CDATA

This attribute is the message ID that was assigned by the Push Initiator for the push-message that is to be cancelled.

8.5.1 The cancel-result Element

The cancel-result element contains the result of the cancel operation. The address specifies which client the result pertains to. If no address is present, the result is for all addresses associated with the specified push-id.

The cancel function may not be supported on all wireless networks. Those PPGs that do not support this function MUST reply with the "Not Implemented" status code in cancel-result.

Direction: (PPG→Push Initiator)

Attributes

code=CDATA

This attribute contains a code that indicates the outcome of the cancel operation. See Status Codes (section 8.13).

desc=CDATA

This attribute contains a textual description of the outcome of the submission.

8.6 The resultnotification-message Element

```
<!ELEMENT resultnotification-message ( address, quality-of-service? , successful-</pre>
recipients?, unsuccessful-recipients?
<!ATTLIST resultnotification-message
          push-id
                                   CDATA
                                                      #REOUTRED
          sender-address
                                   CDATA
                                                      #IMPLIED
          sender-name
                                  CDATA
                                                      #IMPLIED
          received-time
                                   %Datetime;
                                                      #IMPLIED
          event-time
                                   %Datetime;
                                                      #IMPLIED
          message-state
                                   %State;
                                                      #REQUIRED
          code
                                   CDATA
                                                      #REQUIRED
          desc
                                   CDATA
                                                      #IMPLIED
```

The resultnotification-message element provides a means to specify the outcome of a submitted message for a specific recipient after the final result is known. This includes message delivery, expiration, cancellation, etc. The quality-of-service element specifies the delivery methods used if the message delivery was successful. It MUST be included if it was present in the push submission. The successful-recipients element specifies the list of recipients for which delivery was successful. The unsuccessful-recipients element specifies the list of recipients for which delivery was not successful.

The resultnotification-message is only sent if the initial push submission was accepted for processing (indicated by status code lxxx in the push-response).

If the delivery-method attribute was set to "confirmed-with-response" in the corresponding push-message element's quality-of-service element, and the PPG received content from the terminal, the resultnotification-message and the content are sent in a multipart/related entity. If no content was received by the PPG, or if the delivery-method attribute was not set to "confirmed-with-response", the resultnotification-message is sent as a plain application/xml entity. See section 7 for further information.

Direction: (PPG→Push Initiator)

Attributes

push-id=CDATA

This attribute is the message ID that was assigned by the Push Initiator for the corresponding push-message. It can be used to match the result to the message.

sender-address=CDATA

This attribute contains the address of the PPG.

sender-name=CDATA

This attribute specifies the textual name of the PPG.

received-time=%Datetime

This attribute specifies the time at which the message was received at the PPG (from the Push Initiator). It may be used by the PI to calculate latency between the push submission time and the time at which the message reached its final disposition. The time format is the same as that used in deliver-before-timestamp.

event-time=%Datetime

This attribute specifies the time at which the message reached its final disposition. The time format is the same as that used in deliver-before-timestamp.

message-state=%State

This attribute indicates the state of the message. "rejected" indicates that the message was not accepted.

"pending" indicates that the message is in process. "delivered" indicates that the message was successfully delivered to the client. "undeliverable" indicates that the message could not be delivered because of a problem. "expired" means that the message reached the maximum age allowed by PPG policy or could not be delivered by the time specified in the push submission. "aborted" indicates that the client aborted the message. "timeout"

indicates that the delivery process timed out. "cancelled" indicates that the message was cancelled through the cancel operation. "unknown" indicates that the PPG does not know the state of the message.

code=CDATA

This attribute contains a code that indicates the final status of the message. See Status Codes (section 8.13).

desc=CDATA

This attribute contains a textual description of the outcome of the submission.

8.6.1 The successful-recipients Element

The successful-recipients element contains the addresses of the terminals to which delivery was successful.

Attributes

address-value =CDATA

This attribute must contain a text string that represents the list of terminal addresses. It may be a logical address.

The format of the address-value attribute is described in [PPGServ].

8.6.2 The unsuccessful-recipients Element

The unsuccessful-recipients element contains the addresses of the terminals to which delivery was not successful.

Attributes

```
address-value =CDATA
```

This attribute must contain a text string that represents the list of terminal addresses. It may be a logical address.

The format of the address-value attribute is described in [PPGServ].

8.7 The resultnotification-response Element

The resultnotification-response is sent by the Push Initiator to confirm receipt of the resultnotification-message.

Direction: (Push Initiator→PPG)

Attributes

push-id=CDATA

This attribute is the message ID that was assigned by the Push Initiator for the corresponding push-message. It can be used to match the result to the message.

code=CDATA

This attribute contains a code that indicates the whether the resultnotification-message was received correctly or not. See Status Codes (section 8.13).

desc=CDATA

This attribute contains a textual description of the outcome of the submission.

8.8 The statusquery-message Element

The statusquery-message element is used by the Push Initiator to check status of a message that was previously submitted. The push-id should be that of the message for which status is desired. If address is not specified, then status for all messages with the specified push-id is requested. Multiple addresses may be specified.

Direction: (Push Initiator→PPG)

Attributes

push-id=CDATA

This attribute is the message ID that was assigned by the Push Initiator for the push-message for which status is desired.

8.9 The statusquery-response Element

The statusquery-response element is used by the PPG to inform the Push Initiator of the status of a message that was previously submitted. The push-id can be used by the Push Initiator to associate with the related statusquery-message.

The status function may not be supported on all wireless networks. Those PPGs that do not support this function MUST reply with the "Not Implemented" status.

Direction: (PPG→Push Initiator)

Attributes

push-id=CDATA

This attribute is the message ID that was assigned by the Push Initiator for the push-message for which status is desired.

8.9.1 The statusquery-result Element

The statusquery-result element contains the status of a message that was previously submitted. The address specifies which client the result pertains to. If no address is present, the result is for all addresses associated with the specified push-id.

The quality-of-service element specifies the delivery methods used if the message delivery was successful. It MUST be included if it was present in the push submission. The PI must ignore the information specified by the bearer-

required, network-required and priority attributes in this element. Further, the PPG must assign the delivery-method attribute either the value "confirmed" or "unconfirmed".

Attributes

event-time=%Datetime

This attribute specifies the time at which the message reached its final disposition. The time format is the same as that used in deliver-before-timestamp.

```
message-state=%State
```

This attribute indicates the state of the message. The valid values are described in resultnotification-message.

code=CDATA

This attribute contains a code that indicates the status of the message. See Status Codes (section 8.13).

desc=CDATA

This attribute contains a textual description of the status of the submission.

8.10 The ccq-message Element

The ccq-message element is used by the Push Initiator to request device capabilities for a specified device.

Direction: (Push Initiator→PPG)

Attributes

query-id=CDATA

The Push Initiator assigns the query-id. It is used to associate responses to ccq-message. The Push Initiator is responsible for its uniqueness internal to the Push Initiator.

```
app-id=CDATA
```

The app-id is the ID of the application [PushMsg] that the Push Initiator will target with a subsequent push message. The PPG may use the app-id attribute value to aid in selecting the subset of client capability information to return.

8.11 The ccq-response Element

The ccq-response element is used by the PPG to inform the Push Initiator of the capabilities of a device. The query-id can be used by the Push Initiator to associate with the related ccq-message.

Direction: (PPG→Push Initiator)

Attributes

query-id=CDATA

The Push Initiator assigns the query-id. It is used to associate responses to ccq-message.

code=CDATA

This attribute contains a code that indicates the status of the query. See Status Codes (section 8.13). desc=CDATA

This attribute contains a textual description of the outcome of the query.

8.12 The badmessage-response Element

The badmessage-response element is used in response to messages that are unrecognisable or that are of a protocol version that is not supported.

The PPG MUST detect the version of the message (see section 9), and if the version is not supported, status code 3002 (Version not supported) MUST be returned to the Push Initiator.

When the message is unrecognisable, use of status code 2000 (Bad Request) is appropriate.

A fragment of the unrecognisable message should be included in the bad-message-fragment attribute.

Direction: (PPG ↔Push Initiator)

Attributes

code=CDATA

This attribute contains a code that indicates the status of the submission. See Status Codes (section 8.13).

desc=CDATA

This attribute contains a textual description of the outcome of the message.

bad-message-fragment=CDATA

This attribute contains a fragment of the bad message.

8.13 Status Codes

The status code is a four digit numeric value. The first digit of the status code indicates the class of the code. There are 5 classes:

- · 1xxx: Success The action was successfully received, understood, and accepted.
- · 2xxx: Client Error The request contains bad syntax or cannot be fulfilled.
- · 3xxx: Server Error -The server failed to fulfil an apparently valid request.
- · 4xxx: Service Failure The service could not be performed. The operation may be retried.
- 5xxx: Mobile Device Abort The mobile device aborted the operation.

Status codes are extensible. The Push Initiator and the PPG MUST understand the class of a status code. Unrecognised codes MUST be treated as the x000 code for that class. For implementation specific codes, the numbers in the range x500-x999 should be used.

The table below lists the currently defined status codes and their meanings.

Table 1 - Status Codes

			Response Rsult	cancel-result	resultnotification-message	resultnotification-response	statusquery-result	ccq-response	badmessage-response
Code	Description								
1000	OK	The request succeeded.		X	X	X	X	X	
1001	Accepted for Processing	The request has been accepted for processing.	х						
2000	Bad Request	Not understood due to malformed syntax.	х	х		х	х	х	X
2001	Forbidden	The request was refused.	х	Х	X		X	х	
2002	Address Error	The client specified was not recognised.	х	Х	х		х	Х	
2003	Address Not Found	The address specified was not found.		Х			х		
2004	Push ID Not Found	The Push ID specified was not found.	х	х			х		
2005	Capabilities Mismatch	The capabilities assumed by the PI were not acceptable for the client specified.	X		Х				
2006	Required Capabilities Not Supported	The input is in a form not supported by the client.	х		Х				
2007	Duplicate Push ID	The Push ID supplied is not unique within the PPG.	х						
2008	Cancellation not possible	The Push ID specified was found, but cancellation is not possible	Х	х	х				
3000	Internal Server Error	Server could not fulfil request due to internal error.	X	х			Х	х	
3001	Not Implemented	Server does not support the requested operation.		Х			Х	Х	
3002	Version not Supported	The server refuses to support the protocol version indicated.							X
3003	Not Possible	Action not possible because		X			X		

			Response Rsult	cancel-result	resultnotification-message	resultnotification-response	statusquery-result	ccq-response	badmessage-response
Code	Description								
		message is no longer available.							
3004	Capability Matching not Supported	The PPG does not support client capability information provided in a push message.	X						
3005	Multiple Addresses Not Supported	The PPG does not support an operation that specified multiple recipients.	X	х			х		
3006	Transformation Failure	The PPG was unable to perform a transformation on the message.	х		Х		х		
3007	Specified Delivery Method Not Possible	The PPG could not perform the confirmed or unconfirmed delivery specified.	X		Х		X		
3008	Capabilities Not Available	Client capabilities for the specified client are not available.						Х	
3009	Required Network Not Available	The network requested is not available.	х		х		х		
3010	Required Bearer Not Available	The bearer requested is not available.	х		х		х		
3011	Replacement Not Supported	The PPG does not support the replace operation	х						
3012	One-shot Not Supported	The PPG or the bearer does not support one-shot delivery.	х						
4000	Service Failure	The service failed. The client may re-attempt the operation.			х		х		
4001	Service Unavailable	The server is busy.			Х		Х		
5xxx	Mobile Client Aborted	The mobile client aborted the operation.			Х		Х		
	· ·		•	•	•	•	•	•	

8.14 Status Code Definitions

Each status code is described below.

8.14.1 Success 1xxx

This class of code indicates that the message or response was successfully received, understood, and accepted.

8.14.1.1 OK 1000

This code indicates that the action requested was successful. It is used in response messages to say that the request was successfully carried out.

8.14.1.2 Accepted for Processing 1001

This code indicates that the request has been accepted for processing, but the final outcome is not yet known. This code is used in response to a push submission to indicate that the message has been received by the PPG and seems to be well formed and valid.

8.14.2 Client Error 2xxx

This class of code indicates that the request contains bad syntax or cannot be fulfilled.

8.14.2.1 Bad Request 2000

This code indicates that the syntax of the message was not understood.

8.14.2.2 Forbidden 2001

The request was refused.

8.14.2.3 Address Error 2002

The address supplied in the request was not in a recognised format or the PPG ascertained that the address was not valid for the network because it was determined not to be serviced by this PPG. When used in response-result, and multiple recipients were specified in the corresponding push submission, this status code indicates that at least one address is incorrect.

8.14.2.4 Address Not Found 2003

The address supplied in the request could not be located by the PPG. This code is returned when an operation is requested on a previously submitted message and the PPG can not find the message for the address specified.

8.14.2.5 Push ID Not Found 2004

This code is returned when an operation is requested on a previously submitted message and the PPG cannot find the message for the Push ID specified.

8.14.2.6 Capabilities Mismatch 2005

The PPG has determined that the capabilities supported by the mobile device do not match those supplied by the Push Initiator during the push submission. The PI has expected certain capabilities that are not available in the device.

8.14.2.7 Required Capabilities Not Supported 2006

The PPG has determined that the mobile device does not have the capabilities to support the message that was submitted by the PI.

8.14.2.8 **Duplicate Push ID 2007**

The PPG has determined that the Push Initiator has violated the protocol rule that each new push submission must have a unique push ID.

8.14.2.9 Cancellation Not Possible 2008

The Push ID specified was found, but the corresponding message(s) could not be cancelled for some reason.

8.14.3 Server Error 3xxx

This class of code indicates that the server failed to fulfil an apparently valid request.

8.14.3.1 Server Error 3000

The server failed to fulfil an apparently valid request.

8.14.3.2 Not Implemented 3001

The requested operation is not implemented in the PPG.

8.14.3.3 Version Not Supported 3002

The version of PAP contained in the request is not supported.

8.14.3.4 Not Possible 3003

The request could not be carried out because it is not possible. This code is normally used as a result of a cancel or status query on a message that is no longer available for cancel or status. The PPG has recognized the message in question, but it cannot fulfill the request because the message is already complete or status is no longer available.

8.14.3.5 Capability Matching Not Supported 3004

The PPG does not support the matching of client capabilities supplied by the push initiator in a push submission with those of the mobile device.

8.14.3.6 Multiple Addresses Not Supported 3005

The PPG does not support this operation on multiple recipients. The operation MAY be resubmitted as multiple single recipient operations.

8.14.3.7 Transformation Failure 3006

The PPG could not perform a transformation on the message.

8.14.3.8 Specified Delivery Method Not Possible 3007

The PPG could not deliver the message using the delivery-method specified in the request.

8.14.3.9 Capabilities Not Available 3008

The PPG does not know capabilities for the specified client. This code is typically in response to a capabilities query when the PPG cannot access the capabilities information for the mobile device.

8.14.3.10 Required Network Not Available 3009

The message could not be delivered using the network specified in the request.

8.14.3.11 Required Bearer Not Available 3010

The message could not be delivered using the bearer specified in the request.

8.14.3.12 Replacement Not Supported 3011

The PPG does not support replacement of a previous submitted push message.

8.14.3.13 One-Shot Not Supported 3012

The PPG or the bearer does not support one-shot delivery of the message.

8.14.4 Service Failure 4xxx

This class of code indicates that the service could not be performed. The operation may be retried.

8.14.4.1 Service Failure 4000

The service could not be performed. The operation may be retried.

8.14.4.2 Service Unavailable 4001

This code indicates that the server could not honour the request because the server is busy.

8.14.5 Mobile Client Abort 5xxx

The 5xxx codes are used to return three digit mobile client abort codes to the Push Initiator. The mobile client abort codes are placed into the 5xxx code as follows: 5abc where abc is a three digit code. The three digit code is the three digit decimal representation of

- the hexadecimal assigned number [WSP] corresponding to the *Reason* parameter in the Po-PushAbort primitive [PushOTA], or
- the Status Code in the "X-Wap-Push-Status" header [PushOTA].

9. Version Control

(Normative)

PAP uses a "<major>.<minor>" numbering scheme to indicate versions of the protocol. The protocol versioning policy is intended to allow the sender to indicate the format of a message and its capacity for understanding further PAP communication. The <minor> number is incremented when the changes made to the protocol add features which do not change the general message structure other than adding optional attributes, or may add to the message semantics and imply additional capabilities of the sender, e.g. through format and interpretation of parameters as defined in [PPGServ]. The <major> number is incremented when the format of a message within the protocol is changed in such a manner as to change the structure of an element or add new required attributes. Note that the major and minor numbers MUST be treated as separate integers and that each MAY be incremented higher than a single digit. Thus, PAP 2.4 is a lower version than PAP 2.10.

The PAP version number is placed in the public identifier [XML] of the DTD and will be changed with each revision to reflect the version number. Each new version of PAP will have its version number increased, even if the change does not affect the DTD (e.g. a semantic change). The file name of the DTD should also be changed so that it can easily be associated with the public identifier.

The ABNF [RFC4234] format for the PAP DTD public identifier is:

```
"-// OMA//DTD PAP" SP version-number "//EN"

where:

version-number = 1*DIGIT "." 1*DIGIT

Example:

For version 2.3, the public identifier is: "-//OMA//DTD PAP 2.3//EN"

and the DTD filename is specified as: "http://www.openmobilealliance.org/tech/DTD/pap_2.3.dtd"

For version X.Y, the public identifier is: "-// OMA //DTD PAP X.Y//EN"

and the DTD filename is specified as: "http://www.openmobilealliance.org/tech/DTD/pap_X.Y.dtd"
```

Future versions of PAP should be backward compatible with older versions as much as possible. Element and attribute names should not be changed between versions. New elements and attributes should be ignored by older implementations when the minor number has been incremented.

9.1 Identification of Versions Supported

An XML processing instruction [XML] is used to convey PAP versions supported by PI when it sends of a PAP message. It indicates the PAP versions that the implementation can or wants to handle. The supported versions are listed individually in order of preference, with the most preferred first. A wildcard ("*") may be substituted for the minor version if the implementation supports all minor versions.

The processing instruction's target is wap-pap-ver, which contains a supported-versions parameter. The ABNF [RFC4234] format is:

```
"<?" PItarget SP parameter "?>"
where:

PItarget = "wap-pap-ver"
parameter = supported-versions
supported-versions = "supported-versions=" %x22 version-number *("," version-number)
%x22
version-number = 1*DIGIT "." ((1*DIGIT) / "*")
```

For example, the following are valid:

```
<?wap-pap-ver supported-versions="2.0"?>
<?wap-pap-ver supported-versions="3.1,2.*"?>
<?wap-pap-ver supported-versions="3.0,1.0"?>
```

When present, this processing instruction is always within the document type definition, using the proper XML syntax for inserting "markupdecl" [XML].

Example usage:

9.2 Use of wap-pap-ver Processing Instruction

Push Initiators that support PAP versions after version 1.0 should include the wap-pap-ver processing instruction in submitted messages. This makes it possible for the PPG to determine what versions the PI supports in the event the version used in the submission is not supported by the PPG. If the processing instruction is omitted by the PI, then the PPG should assume that the only supported PAP version is the one used in the submitted message.

A PPG MUST include the wap-pap-ver processing instruction if the PI is known to support PAP versions above 1.0, otherwise it MUST NOT be included.

If the processing instruction is included, the PPG MUST always accurately report all versions supported. This is needed for the version discovery mechanism to work without putting the burden on the Push Initiator.

9.3 Version Mismatch

If the PPG does not support the PAP version used by the PI, but a common version can be determined, the PPG MUST respond with a "badmessage-response" indicating status code 3002 using the most preferred common version.

In those cases where a common version cannot be determined, a PPG MUST respond with a PAP version 1.0 badmessage-response and indicate status code 3002. All PPGs MUST support the version 1.0 badmessage-response. Push Initiators should be able to handle the version 1.0 badmessage-response.

9.4 Version Discovery Cases

If the PPG supports the PAP version of a request, communications can proceed without problem. If the PPG does not support the PAP version in a request message, the following scenarios are possible:

If the PPG supports only PAP 1.0:

- · The PPG sends a plain PAP 1.0 badmessage-response
- · The PI will know if it supports PAP 1.0, and can retry the request using PAP version 1.0.

If the PI supports only PAP 1.0:

- · The PPG sends a plain PAP 1.0 badmessage-response
- · The PI understands this to mean that PAP 1.0 is not acceptable and can stop trying

If the PI and PPG have a common version and the PI supports some PAP version above 1.0:

- PPG sends a PAP badmessage-response using the most preferred common version
- · The wap-pap-ver processing instruction lists the supported versions
- · The PI should retry the request using the preferred common version

If no common version exists, but both the PI and the PPG support PAP versions above 1.0:

 The PPG sends a PAP 1.0 badmessage-response with the supported versions listed in the wap-pap-ver processing instruction

9.5 Version Consistency

Messages initiated by the PPG as a result of a prior message sent by the Push Initiator (e.g. a push-message resulting in a resultnotification-message) MUST be sent using the same version as was used in the prior message submission by the PI.

10. Capabilities Negotiation

(Normative)

There are two methods a Push Initiator may use to determine the capabilities of the wireless device - either query before submission, or use a previously configured profile (e.g. configured via subscription). The Push Initiator may also pass the assumed capabilities to the PPG during a push submission. This allows the PPG to determine whether the submitted message is appropriate for the client.

10.1 Capabilities Query

The PAP makes a method available for determining device capabilities for push. The Push Initiator may query the PPG for information about a specific device's capabilities using the ccq-message.

10.2 Subscription

Typically push messages are desirable to the user of the wireless device and in fact the user often must subscribe to a service in order to receive these messages. During the subscription process the user of the device may communicate the device capabilities to the Push Initiator or other entity that may handle the subscription process for the Push Initiator. The Push Initiator can then use this information when submitting push messages for that subscriber. In this scenario, a capabilities query is not needed.

10.3 Assumed Capabilities

The Push Initiator MAY inform the PPG of the capabilities that have been assumed by the Push Initiator for a specific message during the submission of that message by specifying the capabilities in the third entity in the push message. The PPG MAY verify that the client has the capabilities desired and if some of the known capabilities are not sufficient, and the PPG is not prepared to perform possible transformations, then the PPG SHOULD inform the Push Initiator of the problem and abort the message.

For multiple recipient submissions, each recipient is handled as if it were an individual submission. Errors are reported using resultnotification-message, if requested by the Push Initiator.

11.PAP Reference Information

(Normative)

Push Access Protocol (PAP) is an application of [XML] version 1.0.

11.1 Document Identifiers

11.1.1 SGML Public Identifier

Editor's note: This identifier has not yet been registered with the IANA or ISO 9070 registrar

-//OMA//DTD PAP 2.3//EN

11.1.2 PAP Media Type

Textual form:

application/xml

11.2 Document Type Definition (DTD)

```
Push Access Protocol (PAP) v2.3 Document Type Definition.
Copyright Open Mobile Alliance All rights reserved.
PAP is an XML language. Typical usage:
   <?xml version="1.0"?>
   <!DOCTYPE pap PUBLIC "-//OMA//DTD PAP 2.3//EN"</pre>
             "http://www.openmobilealliance.org/tech/DTD/pap_2.3.dtd"
             [<?wap-pap-ver supported-versions="2.3,2.2,2.1,2.0,1.*"?>]>
   <pap>
   </pap>
Terms and conditions of use are available from the Open Mobile Alliance web site at
http://www.openmobilealliance.org/
<!ENTITY % Datetime "CDATA">
                                 <!-- ISO date and time -->
                  "(rejected | pending
<!ENTITY % State
                    delivered | undeliverable
                    expired
                              aborted
                              cancelled | unknown)">
                    timeout
                                  <!-- PPG Message State -->
<!ELEMENT pap
                                  ( push-message
                                   push-response
                                   cancel-message
                                   cancel-response
                                   resultnotification-message
                                   resultnotification-response
                                   statusquery-message
                                   statusquery-response
                                    ccq-message
                                   ccq-response
                                   badmessage-response) >
<!ATTLIST pap
          product-name
                                 CDATA
                                                    #IMPLIED
```

```
<!-- Declaration of push submission message
<!--this message goes from the Push Initiator to the push proxy gateway-->
<!ELEMENT push-message ( address+, quality-of-service? ) >
<!ATTLIST push-message
         push-id
                                                    #REOUIRED
                                   CDATA
         replace-push-id
                                   CDATA
                                                    #IMPLIED
         replace-method
                                   ( pending-only
                                                    "all"
                                     all )
         deliver-before-timestamp
                                   %Datetime;
                                                    #IMPLIED
         deliver-after-timestamp
                                   %Datetime;
                                                    #IMPLIED
         source-reference
                                   CDATA
                                                    #IMPLIED
         ppg-notify-requested-to
                                   CDATA
                                                    #IMPLIED
         progress-notes-requested ( true | false ) "false"
<!ELEMENT address EMPTY >
<!ATTLIST address
         address-value
                              СПАТА
                                                #REOUIRED
<!-- QOS element changed in PAP 2.1 confirmed-with-response and one-shot added -->
<!ELEMENT quality-of-service EMPTY >
<!ATTLIST quality-of-service
                               ( high | medium | low )
                                                             "medium"
         priority
         delivery-method
                               ( confirmed | preferconfirmed
                                 confirmed-with-response
                                 one-shot
                                 unconfirmed | notspecified ) "notspecified"
                               CDATA
                                                             #IMPLIED
         network
         network-required
                               ( true | false )
                                                             "false"
         bearer
                               CDATA
                                                             #IMPLIED
                               ( true | false )
         bearer-required
                                                             "false"
<!--this message goes from the push proxy gateway to the Push Initiator-->
<!ELEMENT push-response ( progress-note*, response-result ) >
<!ATTLIST push-response
         push-id
                               CDATA
                                                #REQUIRED
         sender-address
                               CDATA
                                                #IMPLIED
                                                #IMPLIED
         sender-name
                               CDATA
                               %Datetime;
         reply-time
                                                #IMPLIED
<!ELEMENT progress-note EMPTY >
<!ATTLIST progress-note
         stage
                               CDATA
                                                #REOUIRED
         note
                               CDATA
                                                #IMPLIED
         time
                               %Datetime;
                                                #IMPLIED
<!ELEMENT response-result EMPTY >
<!ATTLIST response-result
         code
                               CDATA
                                                #REOUIRED
         desc
                               CDATA
                                                #IMPLIED
```

```
<!-- Declaration of cancel operation
<!--this message goes from the Push Initiator to the push proxy gateway-->
<!ELEMENT cancel-message ( address* ) >
<!ATTLIST cancel-message
        push-id
                             CDATA
                                             #REQUIRED
<!--this message goes from the push proxy gateway to the Push Initiator-->
<!ELEMENT cancel-response ( cancel-result+ ) >
<!ATTLIST cancel-response
        push-id
                             CDATA
                                             #REQUIRED
<!ELEMENT cancel-result ( address* ) >
<!ATTLIST cancel-result
        code
                             CDATA
                                             #REQUIRED
        desc
                             CDATA
                                             #IMPLIED
<!-- Declaration of notify result operation -->
<!--this message goes from the push proxy gateway to the Push Initiator-->
<!ELEMENT resultnotification-message ( address, quality-of-service?, successful-
recipients?, unsuccessful-recipients? ) >
<!ATTLIST resultnotification-message
        push-id
                            CDATA
                                             #REOUIRED
        sender-address
                             CDATA
                                             #IMPLIED
        sender-name
                            CDATA
                                             #IMPLIED
        received-time
                            %Datetime;
                                             #IMPLIED
        event-time
                             %Datetime;
                                             #IMPLIED
        message-state
                             %State;
                                             #REQUIRED
        code
                             CDATA
                                             #REOUIRED
                             CDATA
        desc
                                             #IMPLIED
<!--result notification-message element changed in PAP 2.3 with successful-recipients
and unsuccessful-recipients added -->
<!ELEMENT successful-recipients EMPTY >
<!ATTLIST successful-recipients
        address-value
                                             #REQUIRED
                             CDATA
<!ELEMENT unsuccessful-recipients EMPTY >
<!ATTLIST unsuccessful-recipients
                                            #REQUIRED
        address-value
                             CDATA
<!--this message goes from the Push Initiator to the push proxy gateway-->
<!ELEMENT resultnotification-response ( address ) >
<!ATTLIST resultnotification-response
        push-id
                                             #REQUIRED
                             CDATA
                                             #REQUIRED
        code
                             CDATA
        desc
                             CDATA
                                             #IMPLIED
```

```
<!-- Declaration of statusquery operation
<!--this message goes from the Push Initiator to the push proxy gateway-->
<!ELEMENT statusquery-message ( address* ) >
<!ATTLIST statusquery-message
        push-id
                           CDATA
                                          #REQUIRED
<!--this message goes from the push proxy gateway to the Push Initiator-->
<!ELEMENT statusquery-response ( statusquery-result+ ) >
<!ATTLIST statusquery-response
        push-id
                           CDATA
                                          #REOUIRED
<!ELEMENT statusquery-result ( address*, quality-of-service? ) >
<!ATTLIST statusquery-result
        event-time
                           %Datetime;
                                          #IMPLIED
                           %State;
                                          #REOUIRED
        message-state
        code
                           CDATA
                                          #REQUIRED
        desc
                           CDATA
                                          #IMPLIED
<!-- Declaration of capabilities query operation
<!--this message goes from the Push Initiator to the push proxy gateway-->
<!ELEMENT ccq-message ( address ) >
<!ATTLIST ccq-message
        query-id
                           CDATA
                                          #IMPLIED
        app-id
                           CDATA
                                          #IMPLIED
<!--this message goes from the push proxy gateway to the Push Initiator-->
<!ELEMENT ccq-response ( address ) >
<!ATTLIST ccq-response
                           CDATA
        query-id
                                         #TMPLTED
                                          #REQUIRED
        code
                           CDATA
                                          #IMPLIED
        desc
                           CDATA
<!-- Declaration of bad message response message
<!--this message goes from the push proxy gateway to the Push Initiator-->
<!ELEMENT badmessage-response EMPTY >
<!ATTLIST badmessage-response
        code
                           CDATA
                                          #REQUIRED
        desc
                           CDATA
                                          #IMPLIED
        bad-message-fragment
                           CDATA
                                          #IMPLIED
>
< ! - -
Copyright Open Mobile Alliance All rights reserved.
-->
```

12.Examples

(Informative)

12.1 push-message Example

Below is an example of PAP push-message with a WML deck in a MIME multipart using text/vnd.wap.wml. In this example, the optional capabilities expected entity has been provided by the PI. The WML in this example is not very useful, but serves as a simple example.

```
Content-Type: multipart/related; boundary=asdlfkjiurwghasf;
                                        type="application/xml"
--asdlfkjiurwghasf
Content-Type: application/xml
<?xml version="1.0"?>
<!DOCTYPE pap PUBLIC "-//OPENMOBILEALLIANCE//DTD PAP 2.3//EN"</pre>
           "http://www.openmobilealliance.org/tech/DTD/pap_2.3.dtd"
           [<?wap-pap-ver supported-versions="2.3,2.2,2.1,2.0,1.*"?>]>
<pap>
  <push-message push-id="9fjeo39jf084@pi.com">
   <address address-value="wappush=12345/type=user@ppg.operator.com"></address>
  </push-message>
</pap>
--asdlfkjiurwqhasf
Date: Tue, 31 Jul 2001 10:13:00 GMT
Content-Language: en
Content-Length: 320
Content-Type: text/vnd.wap.si
X-Wap-Application-Id: x-wap-application:wml.ua
<?xml version="1.0"?>
     <!DOCTYPE si PUBLIC "-//OMA//DTD SI 1.0//EN"</pre>
                 "http://www.openmobilealliance.com/tech/DTD/si_1.0.dtd">
     <indication href="http://www.xyz.com/email/123/abc.wml"</pre>
           created="2001-07-31T10:13:00Z"
          si-expires="2001-08-07T10:13:00Z">You have 4 new emails</indication>
</si>
--asdlfkjiurwghasf
 Content-Type: application/xml
<?xml version="1.0"?>
<rdf:RDF xmlns:rdf="http://www.w3.org/1999/02/22-rdf-syntax-ns#"</pre>
xmlns:prf="http://www.wapforum.org/profiles/UAPROF/ccppschema-20010430#">
    <!--WAP Browser vendor site: Default description of WAP properties-->
    <rdf:Description ID="MyDeviceProfile">
          component>
               <rdf:Description ID="WAPProfile">
                   <rdf:type
resource="http://www.wapforum.org/profiles/UAPROF/ccppschema-
20010430#WapCharacteristics"/>
                   <prf:WapVersion>2.0</prf:WapVersion>
                   Size1400
                   Standard
                   <prf:WmlVersion>
```

```
<rdf:Bag>
                              <rdf:li>2.0</rdf:li>
                          </rdf:Bag>
                    </prf:WmlVersion>
               </rdf:Description>
          </prf:component>
          <prf:component>
               <rdf:Description ID=":PushProfile">
                    <rdf:type
resource="http://www.wapforum.org/profiles/UAPROF/ccppschema-
20010430#PushCharacteristics"/>
                    <prf:Push-Accept>
                               <rdf:li>text/vnd.wap.si</rdf:li>
                               <rdf:li>application/vnd.wap.sic</rdf:li>
                          </rdf:Bag>
                    </prf:Push-Accept>
                    <prf:Push-Accept-Language>
                         <rdf:Bag>
                               <rdf:li>en</rdf:li>
                          </rdf:Bag>
                    </prf:Push-Accept-Language>
               </rdf:Description>
          </prf:component>
     </rdf:Description>
</rdf:RDF>
--asdlfkjiurwghasf--
```

13. Push Access Protocol over HTTP (Normative)

This section describes how the Push Access Protocol is transported using HTTP [RFC2616].

The HTTP POST method and response are used to transport the Push Access Protocol.

Using HTTP, each operation is begun with an HTTP POST method containing the information for delivery to the PPG or Push Initiator. Upon receipt of the POST, the receiving server (PPG or Push Initiator) replies with an HTTP response containing the response for the operation.

For added security, HTTP may be used with SSL or TLS.

13.1 Addressing

The push proxy gateway URL specifies the application on the PPG that handles the delivery of Push data to a device.

Example HTTP POST addressed to an example push path on a network named wireless_network:

```
POST /cgi-bin/push.cgi HTTP/1.1
Host: www.wireless-network.com
```

13.2 Message Format

The message format is described in section 7. The HTTP message body transports the message. HTTP version 1.1 and later versions will be used.

13.3 Example (Informative)

The following is an example of a multipart/related MIME body containing an XML document and a content entity, transported by the HTTP POST method.

```
POST /cgi-bin/wap_push.cgi HTTP/1.1
Host: www.wireless-network.com
Date: Sun, 16 May 1999 18:13:23 GMT
Content-Type: multipart/related; boundary=asdlfkjiurwghasf; type="application/xml"
Content-Length: 353
--asdlfkjiurwghasf
Content-Type: application/xml
<?xml version="1.0"?>
             <!DOCTYPE pap PUBLIC "-//OMA//DTD PAP 2.3//EN"</pre>
                "http://www.openmobilealliance.org/tech/DTD/pap 2.3.dtd"
                [<?wap-pap-ver supported-versions="2.3,2.2,2.1,2.0,1.*"?>]>
<pap>
  ..control..
</pap>
--asdlfkjiurwghasf
  ..content entity..
--asdlfkjiurwghasf--
```

The wap_push.cgi process is the application which handles push messages for the wireless network. The XML document contains all control information needed by the PPG to deliver the message to the wireless client. The information intended for the wireless client is carried in an entity in a push message [PushMsg].

13.4 Message Responses

This section attempts to clarify what is expected in a response message in HTTP.

13.4.1 HTTP Response Codes

When using HTTP as a tunnel for PAP, the HTTP response codes are used only for HTTP layer conditions. All codes in PAP are conveyed through XML documents. When a PAP message has been accepted by the PPG or Push Initiator, the HTTP response code 202 is returned, even if the PAP message doesn't parse or is not well formed. Information on these failure conditions is returned in the response contained in the XML document.

Appendix A. Change History

(Informative)

A.1 Approved Version History

	Reference Date		Description	
ĺ	n/a	n/a	No prior version –or- No previous version within OMA	

A.2 Draft/Candidate Version 2.3 History

Reference	Date	Sections	Description
Draft Versions OMA- TS-PushOTA-V2_3	19Oct 2009	2.1,2.2,3.2, 3.3	Baseline for Push 2.3, based upon OMA-TS-PAP-V2_2-20090609-C, with agreed CRs: OMA-CD-PUSH-2009-0108R01-CR_PAP_TS_changes
	20 Jan 2010	5.2, 8.6	Updated for agreed CRs: OMA-CD-PUSH-2010-0006R01-CR CR 2.3 CONRR PAP
Candidate Versions	16 Mar 2010	All	Status changed to Candidate by TP:
OMA- TS-PushOTA-V2_3	10 Wiai 2010	All	OMA-TP-2010-0106-INP_PUSH_V2_3_ERP_for_Candidate_Approval

Appendix B. Static Conformance Requirements

(Normative)

The notation used in this appendix is specified in [SCRRULES].

B.1 Push Proxy Gateway Features

B.1.1 Validation

Item	Function	Reference	Status	Requirement
PAP-VAL-S-001	Validate XML in control entity in push submission	5.1	М	
PAP-VAL-S-002	Validate content entity	5.1	0	
PAP-VAL-S-003	Validate addresses	5.1	0	

B.1.2 Operations

Item	Function	Reference	Status	Requirement
PAP-OPS-S-001	Push Submission	5.1	М	
PAP-OPS-S-002	Result Notification	5.2	М	
PAP-OPS-S-003	Push Cancellation	0	0	
PAP-OPS-S-004	Status Query	5.4	0	
PAP-OPS-S-005	Client Capabilities Query	5.5	0	

B.1.3 Semantics

Item	Function	Reference	Status	Requirement
PAP-SEM-S-001	Support of multiple addresses in messages	6.1	0	
PAP-SEM-S-002	Support of multiple addresses in responses	6.1	0	
PAP-SEM-S-003	Deliver after timestamp	8.2	0	
PAP-SEM-S-004	Deliver before timestamp	8.2	0	
PAP-SEM-S-005	Fail requests when QOS cannot be honoured.	8.2.2	М	
PAP-SEM-S-006	Delivery-method in QOS	8.2.2	М	
PAP-SEM-S-007	Priority delivery	8.2	0	
PAP-SEM-S-008	Report progress notes	8.3	0	
PAP-SEM-S-009	Support capabilities entity in push message	5.1	0	
PAP-SEM-S-010	Return status code 3002 in badmessage- response only when PAP version is not supported.	8.12	М	
PAP-SEM-S-011	Detect the PAP version of a received message	8.12	М	
PAP-SEM-S-012	Must send versions supported processing instruction if PPG knows PI supports version above 1.0.	9.2	М	
PAP-SEM-S-013	Must accurately report versions supported in the processing instruction when the instruction is present.	9.2	М	
PAP-SEM-S-014	Must support sending version 1.0	9.3	М	

Item	Function	Reference	Status	Requirement
	badmessage-response with 3002 status code when version is not supported.			
PAP-SEM-S-015	Must implement version consistency.	9.5	M	
PAP-SEM-S-016	Support for push message replacement	8.2	0	