

## **Secure User Plane Location Requirements**

Approved Version 1.0 – 15 Jun 2007

**Open Mobile Alliance** OMA-RD-SUPL-V1\_0-20070615-A

Use of this document is subject to all of the terms and conditions of the Use Agreement located at http://www.openmobilealliance.org/UseAgreement.html.

Unless this document is clearly designated as an approved specification, this document is a work in process, is not an approved Open Mobile Alliance<sup>TM</sup> specification, and is subject to revision or removal without notice.

You may use this document or any part of the document for internal or educational purposes only, provided you do not modify, edit or take out of context the information in this document in any manner. Information contained in this document may be used, at your sole risk, for any purposes. You may not use this document in any other manner without the prior written permission of the Open Mobile Alliance. The Open Mobile Alliance authorizes you to copy this document, provided that you retain all copyright and other proprietary notices contained in the original materials on any copies of the materials and that you comply strictly with these terms. This copyright permission does not constitute an endorsement of the products or services. The Open Mobile Alliance assumes no responsibility for errors or omissions in this document.

Each Open Mobile Alliance member has agreed to use reasonable endeavours to inform the Open Mobile Alliance in a timely manner of Essential IPR as it becomes aware that the Essential IPR is related to the prepared or published specification. However, the members do not have an obligation to conduct IPR searches. The declared Essential IPR is publicly available to members and non-members of the Open Mobile Alliance and may be found on the "OMA IPR Declarations" list at <a href="http://www.openmobilealliance.org/ipr.html">http://www.openmobilealliance.org/ipr.html</a>. The Open Mobile Alliance has not conducted an independent IPR review of this document and the information contained herein, and makes no representations or warranties regarding third party IPR, including without limitation patents, copyrights or trade secret rights. This document may contain inventions for which you must obtain licenses from third parties before making, using or selling the inventions. Defined terms above are set forth in the schedule to the Open Mobile Alliance Application Form.

NO REPRESENTATIONS OR WARRANTIES (WHETHER EXPRESS OR IMPLIED) ARE MADE BY THE OPEN MOBILE ALLIANCE OR ANY OPEN MOBILE ALLIANCE MEMBER OR ITS AFFILIATES REGARDING ANY OF THE IPR'S REPRESENTED ON THE "OMA IPR DECLARATIONS" LIST, INCLUDING, BUT NOT LIMITED TO THE ACCURACY, COMPLETENESS, VALIDITY OR RELEVANCE OF THE INFORMATION OR WHETHER OR NOT SUCH RIGHTS ARE ESSENTIAL OR NON-ESSENTIAL.

THE OPEN MOBILE ALLIANCE IS NOT LIABLE FOR AND HEREBY DISCLAIMS ANY DIRECT, INDIRECT, PUNITIVE, SPECIAL, INCIDENTAL, CONSEQUENTIAL, OR EXEMPLARY DAMAGES ARISING OUT OF OR IN CONNECTION WITH THE USE OF DOCUMENTS AND THE INFORMATION CONTAINED IN THE DOCUMENTS.

© 2007 Open Mobile Alliance Ltd. All Rights Reserved. Used with the permission of the Open Mobile Alliance Ltd. under the terms set forth above.

## **Contents**

1.	SCO	PPE (INFORMATIVE)	5
2.	REF	TERENCES	6
2		NORMATIVE REFERENCES	
		Informative References.	
		MINOLOGY AND CONVENTIONS	
_		CONVENTIONS	
_		DEFINITIONS	
3	3.3	ABBREVIATIONS	9
4.	INT	RODUCTION (INFORMATIVE)	11
5.	USE	CASES (INFORMATIVE)	12
5	5.1	COMBINED SET INITIATED AND NETWORK INITIATED LOCATION REQUESTS	
	5.1.1	· · · - · · · · · · · · · · · · · ·	
	5.1.2		
	5.1.3		
	5.1.4		
	5.1.5		
	5.1.6		
	5.1.7		13
5		ROAMING INTO SUPL FULLY ENABLED NW FROM SUPL PARTIALLY ENABLED NW	
	5.2.1	~	
	5.2.2		
	5.2.3		
	5.2.4		
	5.2.5		
	5.2.6		
	5.2.7		
5		USE CASE: LOCATING A ROAMING SET	
	5.3.1	r	
	5.3.2		
	5.3.3		
	5.3.4		
	5.3.5		
	5.3.6		
	5.3.7		
5		USE CASE: SET POSITIONING METHOD FALLBACK	
	5.4.1		
	5.4.2		
	5.4.3		
	5.4.4		
	5.4.5		
	5.4.6		
	5.4.7		
6.		QUIREMENTS (NORMATIVE)	
6		HIGH-LEVEL FUNCTIONAL REQUIREMENTS	
	6.1.1		
	6.1.2	- · · · · · · · · · · · · · · · · · · ·	
	6.1.3	- 6 6	
	6.1.4		
	6.1.5	J	
	6.1.6	Interoperability	23

6.1.7	Privacy	23
6.1.8	Privacy Location technology	24
APPENDIX	,	
A.1 A	APPROVED VERSION HISTORY	25
Figure	es	
Figure 1: S	SET is compatible with the protocol and the positioning method withi	n both Home NW and Visited NW14
Figure 2: U	USIM chip roaming out from Home NW to Visited NW	15
Figure 3: S	SET roaming out from SUPL enabled home network to visited NW	16
Table	es	
Table 1: Af	ffected Areas for use case 1	12
Table 2: Af	ffected Areas for use case 2	16
Table 3: Af	ffected Areas for use case 3	18
Table 4: In	mplementation of requirements in SUPL enabler releases	20

# 1. Scope (Informative)

This document describes the requirements of the Secure User Plane for Location (SUPL).

## 2. References

## 2.1 Normative References

[RFC2119] "Key words for use in RFCs to Indicate Requirement Levels", S. Bradner, March 1997,

URL:http://www.ietf.org/rfc/rfc2119.txt

### 2.2 Informative References

[3GPP2] SR0066-0 "IP Based Location Services"

URL: http://www.3gpp2.org/Public\_html/specs/S.R0066-0\_v1.0\_110703.pdf

[22.071] 3GPP TS 22.071: "Location Services (LCS); Service description, Stage 1".

[23.271] 3GPP TS 23.271: "Functional stage 2 description of LCS"

# 3. Terminology and Conventions

## 3.1 Conventions

The key words "MUST", "MUST NOT", "REQUIRED", "SHALL", "SHALL NOT", "SHOULD", "SHOULD NOT", "RECOMMENDED", "MAY", and "OPTIONAL" in this document are to be interpreted as described in [RFC2119].

All sections and appendixes, except "Scope" and "Introduction", are normative, unless they are explicitly indicated to be informative.

### 3.2 Definitions

**AFLT** Advanced Forward Link Trilateration

CAMEL CAMEL is a network functionality, which provides the mechanisms of Intelligent Network to a mobile

user (See [23.271]).

**Cell Global Identifier** Refers to the cell used by the Mobile Station at the start of the call. (See [23.271]).

**Control Plane** The Control Plane is a functional plane containing the signalling structure for the user bearer management.

Typically the control plane designates the circuit switched and packet switched wireless signalling

networks which enable voice, data, supplementary service operation, etc.

E-CI Enhanced Cell-ID

GMLC The Gateway Mobile Location Center (GMLC) contains functionality required to support LCS. In one

PLMN, there may be more than one GMLC (See [23.271]).

LAN Local area network

LCS Provides the mechanisms to support mobile location services for operators, subscribers and third party

service providers (See [23.271]).

Lg Interface between Gateway MLC - VMSC, GMLC - MSC Server, GMLC - SGSN (gateway MLC

interface) (See [23.271]).

**Location Server** Software and/or hardware entity offering location capabilities.

Lr Interface between Gateway MLCs (See [23.271]).

MLS application An application which requests and consumes the location information.

Note: this could be further qualified by distinguishing the application provider and actually application

consumer of the location information

**SUPL Agent classes** Classifies the deployment architecture of SUPL Agent and MLS application.

MLS application and SUPL Agent classes

MLS Application and SUPL Agent can be classified as follows:

- Class1: MLS application and SUPL Agent are in the SET

- Class 2: MLS application is in the network and the SUPL Agent is in the SET

- Class 3: MLS application is in the SET and SUPL Agent is in the network

- Class 4: MLS application and the SUPL Agent are in the network

Network specific parameter

Parameters, extracted from the mobile network, which can be used in a Position Calculation function.

**Policy Owner** The privacy policy owner of the SET. Defines/configures the privacy rules to which the MLS apllications

will comply to.

Security Function Security function manages the Authentication and Authorization for SUPL Agents and MLS Applications

to access User Plane Location Services

Note: Authentication between the SUPL Agent and MLS applications is beyond the scope of this work

SUPL Agent Service access point which accesses the network resources to obtain location information

**SUPL Enabled Terminal** (SET)

A device that is capable of communicating with a SUPL network using the SUPL interface. Examples of this could be a UE in UMTS, an MS in GSM or CDMAIS-95, or a PC over an IP-based transport

SUPL Provider Location information is sensitive personal information and requires specific care with privacy and security. The bearer related information (like e.g. "Global Cell Identifier") should not be accessible

without the network provider's consent. So it is important that whatever policy the network provider decides, when applicable on the provision of SUPL, functionality cannot be breached.

are the differences of the provision of 2001, functionally culture of common of

Valid scenarios would be:

1) The network provider is the single SUPL provider

2) The network provider and roaming partners are the only SUPL providers.

3) The network provider out-sources the SUPL functionality and there is a single 3rd party SUPL

provider.

4) The network provider has an open policy on the provision of SUPL functionality and there are multiple

3rd party SUPL providers.

SUPL User The user of a MLS application

**Timing Advance** Parameter in GSM network indicating distance between Base Station and terminal.

**User Plane** The user plane designates the functional plane where the information is part of the wireless user data and

is transported over user bearers such as the wireless packet data network or SMS.

#### 3.3 Abbreviations

**3GPP** 3rd Generation Partnership Project (3GPP)

**3GPP2** 3rd Generation Partnership Project 2 (3GPP2)

**A-GPS** Assisted Global Positioning System

ANSI American National Standards Institute

**CAMEL** Customised Applications for Mobile network Enhanced Logic

CGI Cell Global Identifier

**EOTD** Enhanced Observed Time Difference

**DTD** Document Type Definition

**GMLC** Gateway Mobile Location Center (see [23.271])

**GPS** Global Positioning System

**GPRS** General Packet Radio Service

**GMT** Greenwich Mean Time

**HPLMN** Home Public Land Mobile Network (See [23.271])

**HTTP** Hypertext Transfer Protocol

**HTTPS** HTTP Secure

LCS LoCation Services

MLC Mobile Location Center

MLS Mobile Location Server

MLP Mobile Location Protocol

MPC Mobile Positioning Center

MS Mobile Station

**NW** NetWork

**P2P** Point to Point

**P2M** Point to Multi point

**MSID** Mobile Station Identifier

SIM Subscriber Identity Module

**SET** SUPL Enabled Terminal

**SUPL** Secure User Plane for Location

**OMA** Open Mobile Alliance

**OTDOA** Observed Time Difference Of Arrival

**QoS** Quality of Service

SUPL Secure User Plane for Location

SSL Secure Socket Layer

TLS Transport Layer Security

UE User Equipment

**USIM** Universal Subscriber Identity Module

**URI** Uniform Resource Identifier

URL Uniform Resource Locator

**VPLMN** Visited Public Land Mobile Network (See [23.271])

WAP Wireless Application Protocol

XML Extensible Makeup Language

## 4. Introduction

## (Informative)

Location services based on the location of mobile devices are becoming increasingly widespread. SUPL (Secure User Plane Location) employs user plane data bearers for transferring location assistance information such as GPS assistance data, and for carrying positioning technology-related protocols between mobile terminal and the network. SUPL is intended as an alternative and complement to the existing standards based on signalling in the mobile network control plane.

SUPL assumes that the mobile network or other access network is capable of establishing a data bearer connection between terminal and location server.

SUPL utilises existing standards where available and possible, and SUPL should be extensible to enabling more positioning technologies as the need arises so that they utilise the same mechanism. In the initial phase, SUPL will provide full functionality of A-GPS with minimum changes of current network elements.

This SUPL RD describes the high-level functional requirements for SUPL including SUPL-specific security, interoperability, and privacy. The traceability of the SUPL requirements to the Location Architecture Overview RD requirements is noted.

SUPL is not an application interface protocol. It does not expose an API to LBS applications. Other OMA specifications such as MLP are designed for that function. Hence, any reference to an MLS application in this document, is assumed to request location information via a specification such as MLP.

## 5. Use Cases

## (Informative)

# 5.1 Combined SET Initiated and Network Initiated Location Requests

	Affected Areas				
	Device	Connectivity	Enabling Services	Applications	Content
Tickmarks (X)	X		X		
Additional Keywords					

Table 1: Affected Areas for use case 1

## 5.1.1 Short Description

Capability: Mobile Location Services SHALL allow the use of a general and synchronised privacy framework. This use case describes the need for having the same level of privacy management when both Network and SET initiated requests are performed.

A SUPL User has subscribed to a network resident MLS application. To allow optimal performance of the MLS application, a part of this MLS application can reside in the SET.

When the SUPL User accesses the network resident part of the MLS application, the first step is that the application requests the location of the SUPL User from the network (Network Initiated SUPL request). A Service Response is sent back to the SUPL User. Afterwards, the SET resident part of the MLS application will continue with the service and will perform SET initiated SUPL requests if needed.

#### **5.1.2** Actors

SUPL User wants to use the MLS application.

SUPL Enabled Terminal

**SUPL Provider** 

Network resident MLS application. A part of this MLS application resides in the SET.

#### 5.1.2.1 Actor Specific Issues

In this case, the SUPL User uses the one MLS application but from the SUPL aspects, both Network initiated and SET initiated requests are combined.

#### 5.1.2.2 Actor Specific Benefits

In this case, the SUPL User benefits from an optimised MLS application through the use of SET initiated SUPL if needed.

#### 5.1.3 Pre-conditions

Both Network and SET parts of the MLS application are known from the SUPL Provider

#### 5.1.4 Post-conditions

From the SUPL User point of view, a unique MLS application is used. From the SUPL aspects, both Network and SET SUPL requests are performed. The same level of privacy is needed.

#### 5.1.5 Normal Flow

- 1. A SUPL User subscribes to the Network resident MLS application whereby a part of this MLS application resides in the SET.
- 2. The Network resident MLS application requests the location of the SUPL User from the network
- 3. Network resident MLS application sends back requested information to the SUPL User based on this first location retrieval.
- 4. The Network resident MLS application provides recommendations/conditions to the SET resident part of the MLS application. The SET part will then initiate SUPL location requests (SET Initiated) depending on the recommendations/conditions provided by the network resident part of the MLS application.

#### 5.1.6 Alternative Flow

N/a

## 5.1.7 Operational and Quality of Experience Requirements

Even though both Network Initiated and SET Initiated SUPL requests are performed for the same MLS application, it is required that the SUPL User experiences a general and synchronised privacy management. The same level of privacy management shall be provided to the SUPL User.

# 5.2 Roaming into SUPL fully enabled NW from SUPL partially enabled NW

## 5.2.1 Short Description

Capability: Locating a remote SET (SUPL Enabled Terminal) in the roaming network from the SUPL fully enabled NW to SUPL enabled NW.

When SET roams out from the SUPL partially enabled network (Home network) to the SUPL fully enabled network (Visited Network), the SET can get his location by cooperation with SUPL Provider in the Visited network and the SUPL Provider in the Home network.

SUPL partially enabled network means the SUPL Provider in the network has no capability to proceed the positioning of the SET in the Visited network by itself.

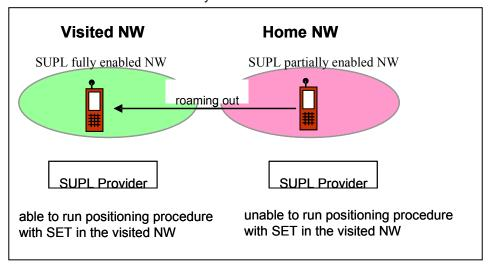


Figure 1: SET is compatible with the protocol and the positioning method within both Home NW and Visited NW

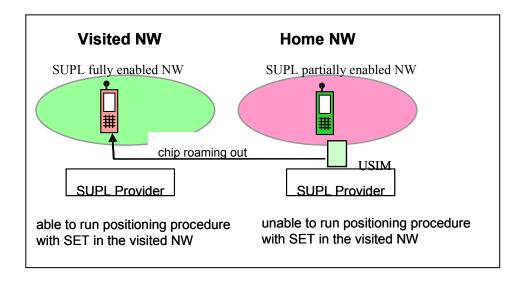


Figure 2: USIM chip roaming out from Home NW to Visited NW

#### 5.2.2 Actors

- SET (SUPL Enabled Terminal) who wants to know his own location, when he is located in the visited network.
- MLS application requesting location of mobile terminal regardless of the SUPL Provider capability of home network currently camped on by the targeted mobile terminal.
- Home Network
- Visited Network

#### 5.2.2.1 Actor Specific Issues

- Home network is SUPL enabled NW. SUPL enabled NW means that the network has SUPL provider.
   However, the SUPL Provider possesses no capability of the certain function to proceed the positioning of the SET in the visited network.
- Visited network is SUPL fully enabled NW. SUPL Provider of visited network possesses the function to proceed the positioning of the SET that is in the visited network.
- Home network and visited network are independent of user plane data bearer.

#### 5.2.2.2 Actor Specific Benefits

MLS application can get the location of a terminal even in the case when the SUPL Provider of home network possesses no capability of the certain function to proceed the positioning of the SET in the visited network.

#### 5.2.3 Pre-conditions

- SET is in a visited network and outside its home network.
- SUPL provider in the home network can provide the identifier of the SUPL Provider that is feasible to proceed the positioning with the SET in the visited network.

#### 5.2.4 Post-conditions

The resulting location information of targeted SET should be processed securely.

#### 5.2.5 Normal Flow

- 1. SUPL Provider of home network sends an indication to the SET to proceed a positioning. (Network initiated location request)
- 2. SET requests to the SUPL Provider of the home network (or the SUPL Provider might be the one which has been indicated in 1.) to initiate a positioning procedure.
- 3. If the requested SUPL Provider in the Home network which has no capability of the certain function to proceed the positioning, the requested SUPL Provider in the Home network and SUPL Provider in visited network, somehow, cooperate to obtain the position of the SET.
- 4. After processing the position procedure, SET will send the resulting position to the home network.

#### 5.2.6 Alternative Flow

N/A

## 5.2.7 Operational and Quality of Experience Requirements

N/A

## 5.3 Use case: Locating a Roaming SET

	Affected Areas				
	Device	Connectivity	Enabling Services	Applications	Content
Tickmarks (X)	X		X		
Additional Keywords				_	_

Table 2: Affected Areas for use case 2

## 5.3.1 Short Description

Capability: Locating a remote SET (SUPL Enabled Terminal) in the roaming network.

When SET roams out from SUPL enabled network (home network) to a visited network and uses the visited network just as a bearer to obtain its location, the SET can get the location with the help of his home network having SUPL support. The use case is represented in Figure 3. SUPL enabled NW means that the network has a SUPL provider.

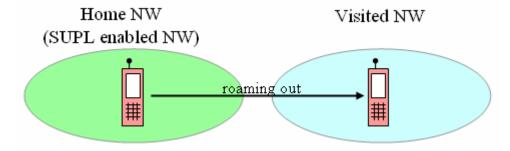


Figure 3: SET roaming out from SUPL enabled home network to visited NW

#### 5.3.2 Actors

- A SET wants to know its own location, when it is located in a visited network, where the visited network cannot
  deliver the location assistance information to the SET.
- MLS application requesting location of mobile terminal regardless of the SUPL capability of visited network currently camped on by the targeted mobile terminal.
- Home Network
- · Visited Network

#### 5.3.2.1 Actor Specific Issues

- Home network is a SUPL enabled NW. SUPL enabled NW means that the network has a SUPL provider.
- Visited network cannot deliver the location assistance information to the SET.
- Home network and visited network are independent of user plane data bearer.

#### 5.3.2.2 Actor Specific Benefits

A SET can get its own location in both home network and visited network via user plane data bearer even if the SET is in a visited network which cannot deliver the location assistance information to the SET.

#### 5.3.3 Pre-conditions

- SET is in a visited network and outside its home network.
- SUPL provider in the home network can generate and provide location assistance data that covers the visited network.
- Location information of cell or access point of wireless LAN, where SET is camping on can be transferred to home network.

#### 5.3.4 Post-conditions

The resulting location information of the targeted SET should be processed securely.

#### 5.3.5 Normal Flow

- 1. A targeted SET is located a the visited network.
- 2. MLS application requests the position of the targeted SET.
- 3. If the home network determines that the visited network cannot deliver the location assistance information to the SET, then step 4 follows.
- 4. The visited network delivers coarse location information (e.g., cell information or access point information) of the targeted SET to home network. Then, the SUPL provider in the home network and the SET, somehow, depending on measurement methods, communicate to obtain the position of the SET.
- 5. After computing the position of the targeted SET, the resulting position is provided to the MLS application via an location application protocol, such as MLP.

#### 5.3.6 Alternative Flow

• If the visited network has a SUPL provider, the location assistance data may be delivered from the SUPL provider in the visited network to the SET.

## 5.3.7 Operational and Quality of Experience Requirements

N/A

## 5.4 Use case: SET positioning method fallback

	Affected Areas				
	Device	Connectivity	Enabling Services	Applications	Content
Tickmarks (X)	X		X		
Additional Keywords					

Table 3: Affected Areas for use case 3

## 5.4.1 Short Description

Capability: Mobile Location Services SHALL allow a SET which cannot use its requested positioning method to fall back to an alternative method or methods.

A SUPL User has requested the location of a SET. The requested positioning method (e.g., A-GPS) is not available. Either the network or the SET SHALL be able to detect this and invoke an alternative postioning method (e.g., E-OTD, AFLT, OTDOA).

#### **5.4.2** Actors

SUPL User wants to use the MLS application.

SUPL Enabled Terminal

**SUPL Provider** 

Network resident MLS application. A part of this MLS application may reside in the SET.

#### 5.4.2.1 Actor Specific Issues

Failure of the requested positioning method can be detected either by the SET (which could then send an alternative message) or by the network, which can then initiate a location request using an alternative method.

#### 5.4.2.2 Actor Specific Benefits

In this case, the SUPL User benefits from the best available location result, even in circumstances where the requested location method performs poorly.

#### 5.4.3 Pre-conditions

Both Network and SET parts of the MLS application are known to the SUPL Provider.

SET is unable to use its requested location method, and alternative positioning method or methods are available

SET and network must support alternative positioning methods for this use case to be valid.

This use case assumes that the alternative position calculation is performed by the network, and therefore the SET will not know whether it can fulfil the required QoS; only once the calculation has been performed will this be apparent.

#### 5.4.4 Post-conditions

The SUPL User receives a position calculated using the best available positioning method.

#### 5.4.5 Normal Flow

- 1. SUPL User subscribes to the Network resident MLS application.
- 2. Network resident MLS application requests SUPL location of the target SET from the network using a defined Quality of Service.
- 3. SET reports to network that it is unable to use its requested positioning method.
- 4. Network sends request to use alternative positioning method.
- SET returns alternative positioning information to network, which calculates a position and returns it to the Network resident MLS.
- 6. If the calculated position meets the QoS required, it is returned to the SUPL User.
- 7. If the calculated position does not meet the QoS required, a Location Error is returned to the SUPL User.

#### 5.4.6 Alternative Flow

- 1. SUPL User subscribes to the Network resident MLS application.
- 2. Network resident MLS application requests SUPL location of the target SET from the network using a defined Quality of Service.
- 3. SET cannot use its requested positioning method, and independently decides to use alternative positioning method. This can only happen if the network has allowed the SET a choice of positioning methods.
- 4. SET returns alternative positioning information to network, which calculates a position and returns it to the Network resident MLS.
- 5. If the calculated position meets the QoS required, it is returned to the SUPL User.
- 6. If the calculated position does not meet the QoS required, a Location Error is returned to the SUPL User.

## 5.4.7 Operational and Quality of Experience Requirements

The SUPL user gets the best available position fix in both circumstances. The normal flow requires two exchanges of messages with the SET, so may result in a slower response, but requires no decision making by the SET. The alternative flow has fewer message exchanges.

Billing of the SUPL User may be affected, since the charge for the alternative positioning method may differ from that of the requested method.

This use case will affect the SUPL message flow which determines the positioning method to be used based on the QoS, the capabilities/availabilities of the SUPL network, and the SET's capabilities and current environment.

## 6. Requirements

(Normative)

The requirements implemented into SUPL enabler releases are according to Table 1.

Requirement ID	Subject matter	Implemented Releases
Section 6.1.1 #1 - #7	General	SUPL V1.0
Section 6.1.1 #8	Deferred location requests	Not implemented
Section 6.1.1 #9	Periodic location requests	Not implemented
Section 6.1.1 #10 - #11	General	SUPL V1.0
Section 6.1.1 #12	Priority	Not implemented
Section 6.1.1 #13 - #17	General	SUPL V1.0
Section 6.1.2 #1 - #3	Security	SUPL V1.0
Section 6.1.3 #1 - #2	Charging	SUPL V1.0
Section 6.1.4 #1 - #2	Administration and Configuration	SUPL V1.0
Section 6.1.5 #1 - #2	Usability	SUPL V1.0
Section 6.1.6 #1 - #5	Interoperability	SUPL V1.0
Section 6.1.7 #1 - #2	Privacy	SUPL V1.0
Section 6.1.8 #1 - #9	Location Technology	SUPL V1.0

Table 4: Implementation of requirements in SUPL enabler releases.

## 6.1 High-Level Functional Requirements

All high-level functional requirements apply to "Use case1": combined SET initiated and Network Initiated Location Requests.

#### 6.1.1 General

- 1. SUPL SHALL support positioning procedures performed in collaboration with the target SET and a network resident SUPL function.
  - Note: Requirement traced to Arch Overview RD Req # 3.
- 2. SUPL SHALL support Network-initiated location requests. Network-initiated locating use cases SHALL support P2P (point-to-point) connections and they, if technically feasible, MAY support P2M (point-to-multipoint) connections for emergency. For example, a P2M (point-to-multiple) connection which broadcasts to multiple devices/users is useful for emergency services, especially in a building or hot spot area.
- 3. SUPL SHALL support SET-initiated location requests.
- 4. The SUPL reference architecture and specifications SHALL be compatible with all underlying network technologies (Data Bearer Independence). For example, air interface standards (GSM, CDMA, W-CDMA) and transport media (packet data services, SMS, etc) MUST be supported.

  Note: Requirement traced to Arch Overview RD Req # 2.
- 5. SUPL SHALL NOT impose any requirements on the underlying data bearer service. Hence it MUST NOT be necessary to modify the architecture or functionality in underlying network technology.

  Note: Requirement is SUPL-specific.

- 6. The SUPL reference architecture will introduce new logical functions. It MUST be possible for these functions to be either hosted in existing LCS elements (for example the GMLC) or in completely new physical entities. Note: Requirement is SUPL-specific.
- Immediate location requests SHALL be supported.
   Note: Requirement traced to Arch Overview RD Req # 1.
- 8. Deferred location requests SHALL be supported. Deferred location requests are requests, which require event-based location reporting, or location reporting triggered by some other condition.

  Note: Requirement traced to Arch Overview RD Req # 1.
- Periodic location requests SHALL be supported. Tracking is the use of periodic location requests for a specified time period.

Note: Requirement traced to Arch Overview RD Req # 9.

- 10. The architecture SHALL support storage of location information for a SET user in order to provide it at a later time. Note: Requirement traced to Arch Overview RD Reg # 3.
- 11. Location information is the result of a successful SUPL location transaction, and SHALL at a minimum, consist of latitude, longitude and timestamp (time at which location estimate is made) but can contain other information, including shape, uncertainty, altitude, speed, direction, QoS, etc.

  Note: Requirement traced to Arch Overview RD Reg # 35.
- 12. It SHALL be possible to differentiate between the priorities of different location requests. E.g., it may be necessary to differentiate emergency service requests from commercial services.
- 13. SUPL SHALL be made adaptable to different legislative environments and variable security requirements so that it is legal to deploy and use SUPL, enabling applications utilizing location information under the laws of different countries. Note: Requirement traced to Arch Overview RD Reg # 14.
- 14. A SUPL Agent SHALL be able to specify the desired Quality of Service (QoS), including but not limited to accuracy, response time and age of location, in requesting the location of a SET. Note: Requirement traced to Arch Overview RD Req # 15.
- 15. Where multiple transmission methods are available in a network, and the primary transmission method fails or is not available (e.g., GPRS in a voice call with a class B handset) then it SHALL be possible to use an alternative bearer to successfully perform a full session that has been interrupted by the primary transmission method becoming unavailable. Note: Requirement traced to Arch Overview RD Req # 4.
- 16. SUPL SHALL NOT prevent the Application Service Provider from choosing a SUPL provider.
- 17. The SUPL architecture and protocol specification SHOULD not be the limiting factor in the location reporting interval from the SUPL system. E.g., for an underlying Location Technology and Bearer Technology combination that provides a 10 second reporting interval, SUPL should not degrade this reporting interval.

Note: some bearers (e.g., SMS) may restrict the location reporting interval.

Note: In a tracking scenario, the SUPL protocol SHOULD enable frequent location reporting so that the data usage of mandatory parameters and transmission headers for each location report is minimized. Factor that could contribute to a minimum requirement is technology dependent data packet size. Tracking scenario could be realized by deferred and periodic services. Deferred and periodic services are not in scope for SUPL version 1.0.

Note: Requirement is SUPL specific.

## 6.1.2 Security

1. SUPL SHALL ensure that any location information that is stored or exchanged is secure and thus is not accessible to unauthorized access, i.e., unauthorized disclosure, usage, loss or corruption of location data is prevented.

- If SUPL provides the ability for the SET or SUPL network to store location information, the location data SHALL be stored in a secure manner and SHALL be available for retrieval by authorized applications.
- Note that the authorization here is governed by the SET user's privacy requirements (i.e., user privacy preferences/profile) and local regulations. Stored location data SHALL only be accessible to those applications that are authorized by the SET user.
- Emergency services and lawful purposes are exempted from this requirement in that they can override any user privacy preference setting.

Note: Requirement traced to Arch Overview RD Req # 33.

- SUPL SHALL deliver its content (data which facilitates the SUPL transaction) in a trustworthy and reliable manner, e.g., Location information SHALL be protected against eavesdropping or modification of the data traffic. Note: Requirement traced to Arch Overview RD Req # 19.
- 3. It SHALL be possible to authenticate the SUPL Agent, SUPL network and SET user. Note: Requirement traced to Arch Overview RD Reg # 28.

## 6.1.3 Charging

1. SUPL SHALL support the ability for the SUPL provider to apply different charging schemes depending on the service provided.

Note that the cost of SUPL to a SET user may be a QoS parameter, which is negotiated between the SET user application and the SUPL Provider

Note: Requirement traced to Arch Overview RD Req # 12.

2. SUPL SHALL record the appropriate information to enable charging schemes, including but not limited to: SET identity, QoS requested, QoS provided, timestamp.

Note: Requirement is SUPL-specific.

## 6.1.4 Administration and Configuration

- The architecture SHALL enable SUPL service management and location information control in both the SET and the network, depending on the SUPL Provider's requirements.
   Note: Requirement is SUPL-specific.
- 2. Where the SUPL provider supports the use case to supply the SET with assistance data only, the SET SHALL control the location information.

Note: Requirement is SUPL-specific.

## 6.1.5 Usability

1. As SUPL is time-sensitive, all SUPL events and transactions SHALL be time-stamped and SHALL use the most recent up-to-date data available (High Data Quality).

The content of the service SHALL be based on up-to-date data. Consistency and coherency are other important factors. Note: Requirement traced to Arch Overview RD Req # 17.

2. SUPL SHALL be available for value-added commercial applications as well as for emergency service applications within the technical limitations of each access network (Service Support). Additionally, the SUPL architecture SHALL be able to differentiate between emergency services and commercial services.

Note 1: SIM-less emergency calls cannot be supported by SUPL

Note 2: In some networks it is not possible to support simultaneous voice and data communication, Hence if simultaneous communication is not supported, SUPL will not be available during voice communication.

Note: Requirement traced to Arch Overview RD Req # 1.

## 6.1.6 Interoperability

- The SUPL reference architecture SHALL allow co-existence with existing location related standards specified by 3GPP2 and 3GPP, i.e., the SUPL architecture SHALL NOT negatively impact the operation and performance of existing standards in any way.
- 2. SUPL SHALL support the positioning of roaming SET users. This will include roaming in the context of the bearer utilised for the secure user plane, the SET user, the MLS application and both the SET user and the MLS application. SUPL SHALL support SET roaming between a network which adopts SUPL and a network which adopts existing LCS standards (e.g., 3GPP2 X.S0002, 3GPP 23.271). The SUPL architecture needs to work within the framework of these roaming standards and provide support where gaps specific to SUPL are identified.

If the roaming network does not have location capability such as A-GPS, alternative solutions MAY be applied. In order to provide seamless QoS to a SET user, it SHALL be possible for SET user roaming in a network which does not support A-GPS to be served by a SUPL provider via its home network.

Note: Requirement traced to Arch Overview RD Req # 20.

- 3. The SUPL architecture SHALL provide backward compatibility mechanisms (e.g., protocol versioning). Note: Requirement is SUPL-specific.
- 4. The architecture SHALL support the ability for a SET to provide its SUPL specific capabilities to the SUPL network. Note: Requirement is SUPL-specific.
- 5. The architecture SHALL support the ability for a SUPL provider to provide its SUPL specific capabilities to the SET. Note: Requirement is SUPL-specific.

## 6.1.7 Privacy

1. SUPL SHALL ensure that the end-user's privacy is protected in all transactions consistent with the user's privacy preferences, except for emergency or lawful purposes depending on local/regional regulations.

Note that multiple layers of privacy protection MAY be provided. Note: Requirement traced to Arch Overview RD Req # 30.

2. SUPL SHALL support a general and synchronised privacy framework.

Note that MLS application, SUPL Agent, SUPL network and SET can be part of several domains: Mobile Network Operator, IT domain or device domain. Therefore, several service architectures can be derived from these three domains.

As the MLS application, SUPL Agent, SUPL network and SET can be part of the above-mentioned domains, the same level of privacy management SHALL be performed for all service architectures.

Note: Requirement traced to Arch Overview RD Req # 34.

## 6.1.8 Location technology

1. The architecture SHALL support Cell ID positioning.

Deployment of each technology option is a SUPL provider decision. However, in a Mobile Network, Cell ID SHALL always be the backup positioning method when other positioning methods fail.

Note: Requirement traced to Arch Overview RD Req # 3.

2. The architecture SHALL support Enhanced Cell ID positioning.

Enhanced Cell-ID (E-CI) positioning is defined as enhancing Cell ID positioning by using additional measurements from the Mobile Network that are available in the SET.

Note: Requirement traced to Arch Overview RD Req # 3.

3. The architecture SHALL support AGPS positioning.

Note: Requirement traced to Arch Overview RD Req # 3.

4. The architecture SHALL support standalone-positioning technologies, e.g., autonomous GPS.

Note: Requirement traced to Arch Overview RD Reg # 3.

5. The architecture SHALL support EOTD positioning if EOTD measurements are available.

Note: Requirement traced to Arch Overview RD Req # 3.

6. The architecture SHALL support OTDOA positioning if OTDOA measurements are available.

Note: Requirement traced to Arch Overview RD Req # 3.

7. The architecture SHALL support AFLT positioning if AFLT measurements are available.

Note: Requirement traced to Arch Overview RD Req # 3.

8. The architecture SHALL support the delivery of assistance data from the SUPL network to the SET.

Note: Requirement is SUPL-specific.

9. SUPL architecture SHALL support an extensible framework so that new location technologies, supported by the network, can be added efficiently and in-line with the overall architecture.

## Appendix A. Change History

# (Informative)

## A.1 Approved Version History

Reference	Date	Description
OMA-LOC_SUPL_RD-V1_0	15 Jun 2007	No prior version