



# RESTful Network API for Capability Discovery

## Candidate Version 1.0 – 05 Mar 2013

---

**Open Mobile Alliance**  
OMA-TS-REST\_NetAPI\_CapabilityDiscovery-V1\_0-20130305-C

Use of this document is subject to all of the terms and conditions of the Use Agreement located at <http://www.openmobilealliance.org/UseAgreement.html>.

Unless this document is clearly designated as an approved specification, this document is a work in process, is not an approved Open Mobile Alliance™ specification, and is subject to revision or removal without notice.

You may use this document or any part of the document for internal or educational purposes only, provided you do not modify, edit or take out of context the information in this document in any manner. Information contained in this document may be used, at your sole risk, for any purposes. You may not use this document in any other manner without the prior written permission of the Open Mobile Alliance. The Open Mobile Alliance authorizes you to copy this document, provided that you retain all copyright and other proprietary notices contained in the original materials on any copies of the materials and that you comply strictly with these terms. This copyright permission does not constitute an endorsement of the products or services. The Open Mobile Alliance assumes no responsibility for errors or omissions in this document.

Each Open Mobile Alliance member has agreed to use reasonable endeavors to inform the Open Mobile Alliance in a timely manner of Essential IPR as it becomes aware that the Essential IPR is related to the prepared or published specification. However, the members do not have an obligation to conduct IPR searches. The declared Essential IPR is publicly available to members and non-members of the Open Mobile Alliance and may be found on the “OMA IPR Declarations” list at <http://www.openmobilealliance.org/ipr.html>. The Open Mobile Alliance has not conducted an independent IPR review of this document and the information contained herein, and makes no representations or warranties regarding third party IPR, including without limitation patents, copyrights or trade secret rights. This document may contain inventions for which you must obtain licenses from third parties before making, using or selling the inventions. Defined terms above are set forth in the schedule to the Open Mobile Alliance Application Form.

NO REPRESENTATIONS OR WARRANTIES (WHETHER EXPRESS OR IMPLIED) ARE MADE BY THE OPEN MOBILE ALLIANCE OR ANY OPEN MOBILE ALLIANCE MEMBER OR ITS AFFILIATES REGARDING ANY OF THE IPR'S REPRESENTED ON THE “OMA IPR DECLARATIONS” LIST, INCLUDING, BUT NOT LIMITED TO THE ACCURACY, COMPLETENESS, VALIDITY OR RELEVANCE OF THE INFORMATION OR WHETHER OR NOT SUCH RIGHTS ARE ESSENTIAL OR NON-ESSENTIAL.

THE OPEN MOBILE ALLIANCE IS NOT LIABLE FOR AND HEREBY DISCLAIMS ANY DIRECT, INDIRECT, PUNITIVE, SPECIAL, INCIDENTAL, CONSEQUENTIAL, OR EXEMPLARY DAMAGES ARISING OUT OF OR IN CONNECTION WITH THE USE OF DOCUMENTS AND THE INFORMATION CONTAINED IN THE DOCUMENTS.

© 2013 Open Mobile Alliance Ltd. All Rights Reserved.

Used with the permission of the Open Mobile Alliance Ltd. under the terms set forth above.

# Contents

1.	SCOPE.....	7
2.	REFERENCES .....	8
2.1	NORMATIVE REFERENCES.....	8
2.2	INFORMATIVE REFERENCES.....	8
3.	TERMINOLOGY AND CONVENTIONS.....	9
3.1	CONVENTIONS.....	9
3.2	DEFINITIONS.....	9
3.3	ABBREVIATIONS .....	9
4.	INTRODUCTION .....	10
4.1	VERSION 1.0 .....	10
5.	CAPABILITY DISCOVERY API DEFINITION.....	11
5.1	RESOURCES SUMMARY .....	11
5.2	DATA TYPES .....	16
5.2.1	XML Namespaces.....	16
5.2.2	Structures .....	16
5.2.2.1	Type: CapabilitySourceList.....	16
5.2.2.2	Type: CapabilitySource.....	16
5.2.2.3	Type: ServiceCapability.....	18
5.2.2.4	Type: ContactServiceCapabilities.....	19
5.2.3	Enumerations .....	19
5.2.3.1	Enumeration: CapabilityStatus.....	19
5.2.3.2	Enumeration: UserType.....	20
5.2.4	Values of the Link “rel” attribute.....	20
5.3	SEQUENCE DIAGRAMS .....	20
5.3.1	Retrieving and managing own service capabilities .....	20
5.3.2	Handling of individual service capability information with Light-weight Resources .....	21
5.3.3	Retrieving service capabilities for a contact .....	23
6.	DETAILED SPECIFICATION OF THE RESOURCES.....	24
6.1	RESOURCE: SERVICE CAPABILITY SOURCES.....	24
6.1.1	Request URL variables .....	24
6.1.2	Response Codes and Error Handling .....	25
6.1.3	GET.....	25
6.1.3.1	Example 1: Retrieve a list with status of all own service capabilities (Informative).....	25
6.1.3.1.1	Request.....	25
6.1.3.1.2	Response.....	25
6.1.3.2	Example 2: Retrieve a list with status of all own service capabilities using a filter (Informative).....	26
6.1.3.2.1	Request.....	26
6.1.3.2.2	Response.....	26
6.1.4	PUT.....	26
6.1.5	POST.....	26
6.1.5.1	Example 1: Create a new service Capability Source using ‘tel’ URI, response with a copy of created resource (Informative).....	27
6.1.5.1.1	Request.....	27
6.1.5.1.2	Response.....	27
6.1.5.2	Example 2: Create a new service Capability Source using ‘acr’ URI, response with a copy of created resource (Informative).....	27
6.1.5.2.1	Request.....	27
6.1.5.2.2	Response.....	28
6.1.5.3	Example 3: Create a new service Capability Source, response with a location of created resource (Informative).....	28
6.1.5.3.1	Request.....	28
6.1.5.3.2	Response.....	28
6.1.5.4	Example 4: Creating a new Capability Source fails (Informative).....	29
6.1.5.4.1	Request.....	29
6.1.5.4.2	Response.....	29
6.1.6	DELETE .....	29

<b>6.2</b>	<b>RESOURCE: INDIVIDUAL SERVICE CAPABILITY SOURCE .....</b>	<b>30</b>
6.2.1	Request URL variables .....	30
6.2.2	Response Codes and Error Handling .....	30
6.2.3	GET .....	30
6.2.3.1	<i>Example 1: Retrieve service capabilities registered for a particular Capability Source (Informative) .....</i>	<i>30</i>
6.2.3.1.1	Request .....	30
6.2.3.1.2	Response .....	31
6.2.3.2	<i>Example 2: Retrieving service capabilities for non-existent Capability Source (Informative) .....</i>	<i>31</i>
6.2.3.2.1	Request .....	31
6.2.3.2.2	Response .....	31
6.2.4	PUT .....	31
6.2.4.1	<i>Example 1: Enable service capabilities for a particular Capability Source (Informative) .....</i>	<i>32</i>
6.2.4.1.1	Request .....	32
6.2.4.1.2	Response .....	32
6.2.4.2	<i>Example 2: Create (register) a new service capability for a particular Capability Source (Informative) .....</i>	<i>32</i>
6.2.4.2.1	Request .....	32
6.2.4.2.2	Response .....	33
6.2.5	POST .....	33
6.2.6	DELETE .....	33
6.2.6.1	<i>Example: Deregister service Capability Source (Informative) .....</i>	<i>33</i>
6.2.6.1.1	Request .....	33
6.2.6.1.2	Response .....	34
<b>6.3</b>	<b>RESOURCE: INDIVIDUAL SERVICE CAPABILITY DATA.....</b>	<b>34</b>
6.3.1	Request URL variables .....	34
6.3.1.1	<i>Light-weight relative resource paths.....</i>	<i>34</i>
6.3.2	Response Codes and Error Handling .....	35
6.3.3	GET .....	35
6.3.3.1	<i>Example: Retrieve an individual own service capability data (Informative) .....</i>	<i>35</i>
6.3.3.1.1	Request .....	35
6.3.3.1.2	Response .....	35
6.3.4	PUT .....	35
6.3.4.1	<i>Example 1: Enable an individual own service capability (Informative) .....</i>	<i>36</i>
6.3.4.1.1	Request .....	36
6.3.4.1.2	Response .....	36
6.3.4.2	<i>Example 2: Create (register) an individual own service capability (Informative) .....</i>	<i>36</i>
6.3.4.2.1	Request .....	36
6.3.4.2.2	Response .....	36
6.3.4.3	<i>Example 3: Registration of an individual own service capability fails (Informative) .....</i>	<i>37</i>
6.3.4.3.1	Request .....	37
6.3.4.3.2	Response .....	37
6.3.5	POST .....	37
6.3.6	DELETE .....	37
6.3.6.1	<i>Example: Deregister an own service capability (Informative) .....</i>	<i>38</i>
6.3.6.1.1	Request .....	38
6.3.6.1.2	Response .....	38
<b>6.4</b>	<b>RESOURCE: SERVICE CAPABILITIES FOR A CONTACT.....</b>	<b>38</b>
6.4.1	Request URL variables .....	38
6.4.2	Response Codes and Error Handling .....	38
6.4.3	GET .....	38
6.4.3.1	<i>Example 1: Retrieve service capabilities for a contact (Informative) .....</i>	<i>39</i>
6.4.3.1.1	Request .....	39
6.4.3.1.2	Response .....	39
6.4.3.2	<i>Example 2: Check whether a contact has a specific service capability (Informative) .....</i>	<i>39</i>
6.4.3.2.1	Request .....	39
6.4.3.2.2	Response .....	40
6.4.3.3	<i>Example 3: Check whether a contact is an RCSe user or not, response positive (Informative) .....</i>	<i>40</i>
6.4.3.3.1	Request .....	40
6.4.3.3.2	Response .....	40
6.4.3.4	<i>Example 4: Check whether a contact is an RCSe user or not, response negative (Informative) .....</i>	<i>41</i>
6.4.3.4.1	Request .....	41
6.4.3.4.2	Response .....	41
6.4.3.5	<i>Retrieving service capabilities for a contact fails (Informative) .....</i>	<i>41</i>

- 6.4.3.5.1 Request..... 41
- 6.4.3.5.2 Response..... 41
- 6.4.4 PUT..... 42
- 6.4.5 POST..... 42
- 6.4.6 DELETE..... 42
- 7. FAULT DEFINITIONS ..... 43**
  - 7.1 SERVICE EXCEPTIONS..... 43**
    - 7.1.1 SVC1004: Capability Source does not exist ..... 43
  - 7.2 POLICY EXCEPTIONS ..... 43**
    - 7.2.1 POL1021: Maximum number of Capability Sources exceeded ..... 43
    - 7.2.2 POL1022: Service capability not supported..... 43
- APPENDIX A. CHANGE HISTORY (INFORMATIVE)..... 44**
  - A.1 APPROVED VERSION HISTORY ..... 44**
  - A.2 DRAFT/CANDIDATE VERSION 1.0 HISTORY ..... 44**
- APPENDIX B. STATIC CONFORMANCE REQUIREMENTS (NORMATIVE)..... 46**
  - B.1 SCR FOR REST.CAPDIS SERVER..... 46**
    - B.1.1 SCR for REST.CapDis.Own.CapabilitySources Server ..... 46
    - B.1.2 SCR for REST.CapDis.Own.Single.CapabilitySource Server..... 46
    - B.1.3 SCR for REST.CapDis.Own.Individual.Capability Server..... 47
    - B.1.4 SCR for REST.CapDis.Contact.Capabilities Server ..... 47
- APPENDIX C. APPLICATION/X-WWW-FORM-URLENCODED REQUEST FORMAT FOR POST OPERATIONS (NORMATIVE) ..... 48**
- APPENDIX D. JSON EXAMPLES (INFORMATIVE) ..... 49**
  - D.1 RETRIEVE A LIST WITH STATUS OF ALL OWN SERVICE CAPABILITIES (SECTION 6.1.3.1)..... 49**
  - D.2 RETRIEVE A LIST WITH STATUS OF ALL OWN SERVICE CAPABILITIES USING A FILTER (SECTION 6.1.3.2) ..... 50**
  - D.3 CREATE A NEW SERVICE CAPABILITY SOURCE USING ‘TEL’ URI, RESPONSE WITH A COPY OF CREATED RESOURCE (SECTION 6.1.5.1) ..... 50**
  - D.4 CREATE A NEW SERVICE CAPABILITY SOURCE USING ‘ACR’ URI, RESPONSE WITH A COPY OF CREATED RESOURCE (SECTION 6.1.5.2) ..... 51**
  - D.5 CREATE A NEW SERVICE CAPABILITY SOURCE, RESPONSE WITH A LOCATION OF CREATED RESOURCE (SECTION 6.1.5.3)..... 52**
  - D.6 CREATING A NEW CAPABILITY SOURCE FAILS (SECTION 6.1.5.4)..... 52**
  - D.7 RETRIEVE SERVICE CAPABILITIES REGISTERED FOR A PARTICULAR CAPABILITY SOURCE (SECTION 6.2.3.1) .... 53**
  - D.8 RETRIEVING SERVICE CAPABILITIES FOR NON-EXISTENT CAPABILITY SOURCE (SECTION 6.2.3.2)..... 53**
  - D.9 ENABLE SERVICE CAPABILITIES FOR A PARTICULAR CAPABILITY SOURCE (SECTION 6.2.4.1) ..... 54**
  - D.10 CREATE (REGISTER) A NEW SERVICE CAPABILITY FOR A PARTICULAR CAPABILITY SOURCE (SECTION 6.2.4.2). ..... 55**
  - D.11 DEREGISTER SERVICE CAPABILITY SOURCE (SECTION 6.2.6.1)..... 55**
  - D.12 RETRIEVE AN INDIVIDUAL OWN SERVICE CAPABILITY DATA (SECTION 6.3.3.1)..... 56**
  - D.13 ENABLE AN INDIVIDUAL OWN SERVICE CAPABILITY (SECTION 6.3.4.1) ..... 56**
  - D.14 CREATE (REGISTER) AN INDIVIDUAL OWN SERVICE CAPABILITY (SECTION 6.3.4.2) ..... 57**
  - D.15 REGISTRATION OF AN INDIVIDUAL OWN SERVICE CAPABILITY FAILS (SECTION 6.3.4.3) ..... 57**
  - D.16 DEREGISTER AN OWN SERVICE CAPABILITY (SECTION 6.3.6.1)..... 58**
  - D.17 RETRIEVE SERVICE CAPABILITIES FOR A CONTACT (SECTION 6.4.3.1)..... 58**
  - D.18 CHECK WHETHER A CONTACT HAS A SPECIFIC SERVICE CAPABILITY (SECTION 6.4.3.2)..... 58**
  - D.19 CHECK WHETHER A CONTACT IS AN RCSE USER OR NOT, RESPONSE POSITIVE (SECTION 6.4.3.3) ..... 59**
  - D.20 CHECK WHETHER A CONTACT IS AN RCSE USER OR NOT, RESPONSE NEGATIVE (SECTION 6.4.3.4) ..... 59**
  - D.21 RETRIEVING SERVICE CAPABILITIES FOR A CONTACT FAILS (SECTION 6.4.3.5)..... 60**
- APPENDIX E. OPERATIONS MAPPING TO A PRE-EXISTING BASELINE SPECIFICATION (INFORMATIVE)..... 61**
- APPENDIX F. LIGHT-WEIGHT RESOURCES (INFORMATIVE) ..... 62**
- APPENDIX G. AUTHORIZATION ASPECTS (NORMATIVE) ..... 63**
  - G.1 USE WITH OMA AUTHORIZATION FRAMEWORK FOR NETWORK APIS..... 63**

G.1.1 Scope values ..... 63  
     G.1.1.1 Definitions..... 63  
     G.1.1.2 Downscoping ..... 63  
     G.1.1.3 Mapping with resources and methods..... 64  
     G.1.2 Use of ‘acr:auth’ ..... 66  
**APPENDIX H. FEATURE TAG MAPPING TABLE (NORMATIVE)..... 67**

## Figures

**Figure 1 Resource structure defined by this specification..... 12**  
**Figure 2 Management of own service capabilities ..... 21**  
**Figure 3 Management of an individual own service capability ..... 22**  
**Figure 4 Retrieving service capabilities for a contact..... 23**

## Tables

**Table 1: Scope values for RESTful Capability Discovery API ..... 63**  
**Table 2: Required scope values for: Management of own service capabilities..... 65**  
**Table 3: Required scope values for: Retrieving of service capabilities for a contact..... 65**  
**Table 4: Feature Tag Mapping Table ..... 68**

# 1. Scope

This specification defines a RESTful API for Capability Discovery using HTTP protocol bindings.

## 2. References

### 2.1 Normative References

- [**IETF\_ACR\_draft**] “The acr URI for anonymous users”, S.Jakobsson, K.Smith, January 2010, URL: <http://tools.ietf.org/html/draft-uri-acr-extension-04>
- [**REST\_NetAPI\_Common**] “Common definitions for RESTful Network APIs”, Open Mobile Alliance™, OMA-TS-REST\_NetAPI\_Common-V1\_0, URL: <http://www.openmobilealliance.org/>
- [**REST\_SUP\_CapabilityDiscovery**] “XML schema for the RESTful Network API for Capability Discovery”, Open Mobile Alliance™, OMA-SUP-XSD\_rest\_netapi\_capabilitydiscovery-V1\_0, URL: <http://www.openmobilealliance.org/>
- [**RFC2119**] “Key words for use in RFCs to Indicate Requirement Levels”, S. Bradner, March 1997, URL:<http://www.ietf.org/rfc/rfc2119.txt>
- [**RFC2616**] “Hypertext Transfer Protocol -- HTTP/1.1”, R. Fielding et. al, January 1999, URL:<http://www.ietf.org/rfc/rfc2616.txt>
- [**RFC3966**] “The tel URI for Telephone Numbers”, H.Schulzrinne, December 2004, URL: <http://www.ietf.org/rfc/rfc3966.txt>
- [**RFC3986**] “Uniform Resource Identifier (URI): Generic Syntax”, R. Fielding et. al, January 2005, URL:<http://www.ietf.org/rfc/rfc3986.txt>
- [**RFC4627**] “The application/json Media Type for JavaScript Object Notation (JSON)”, D. Crockford, July 2006, URL: <http://www.ietf.org/rfc/rfc4627.txt>
- [**SCRRULES**] “SCR Rules and Procedures”, Open Mobile Alliance™, OMA-ORG-SCR\_Rules\_and\_Procedures, URL: <http://www.openmobilealliance.org/>
- [**XMLSchema1**] W3C Recommendation, XML Schema Part 1: Structures Second Edition, URL: <http://www.w3.org/TR/xmlschema-1/>
- [**XMLSchema2**] W3C Recommendation, XML Schema Part 2: Datatypes Second Edition, URL: <http://www.w3.org/TR/xmlschema-2/>

### 2.2 Informative References

- [**OMADICT**] “Dictionary for OMA Specifications”, Version 2.9, Open Mobile Alliance™, OMA-ORG-Dictionary-V2\_9, URL:<http://www.openmobilealliance.org/>
- [**REST\_WP**] “Guidelines for RESTful Network APIs”, Open Mobile Alliance™, OMA-WP-Guidelines\_for\_RESTful\_Network\_APIs, URL:<http://www.openmobilealliance.org/>

## 3. Terminology and Conventions

### 3.1 Conventions

The key words “MUST”, “MUST NOT”, “REQUIRED”, “SHALL”, “SHALL NOT”, “SHOULD”, “SHOULD NOT”, “RECOMMENDED”, “MAY”, and “OPTIONAL” in this document are to be interpreted as described in [RFC2119].

All sections and appendixes, except “Scope” and “Introduction”, are normative, unless they are explicitly indicated to be informative.

### 3.2 Definitions

For the purpose of this TS, all definitions from the OMA Dictionary apply [OMADICT].

<b>Capability Source</b>	An entity that on behalf of a user is managing user’s service capabilities which are valid only a certain time unless they are refreshed.  In the context of this specification a Capability Source refers to an instance of service capabilities of the user on the server, which are registered from a particular user application instance (device).
<b>Heavy-weight Resource</b>	A resource which is identified by a resource URL which is then used by HTTP methods to operate on the entire data structure representing the resource
<b>Light-weight Resource</b>	A subordinate resource of a Heavy-weight Resource which is identified by its own resource URL which is then used by HTTP methods to operate on a part of the data structure representing the Heavy-weight Resource. The Light-weight Resource URL can be seen as an extension of the Heavy-weight Resource URL.  There could be several levels of Light-weight Resources below the ancestor Heavy-weight Resource, depending on the data structure

### 3.3 Abbreviations

<b>ACR</b>	Anonymous Customer Reference
<b>API</b>	Application Programming Interface
<b>HTTP</b>	HyperText Transfer Protocol
<b>JSON</b>	JavaScript Object Notation
<b>OMA</b>	Open Mobile Alliance
<b>REST</b>	REpresentational State Transfer
<b>SCR</b>	Static Conformance Requirements
<b>TS</b>	Technical Specification
<b>URI</b>	Uniform Resource Identifier
<b>URL</b>	Uniform Resource Locator
<b>XML</b>	eXtensible Markup Language
<b>XSD</b>	XML Schema Definition

## 4. Introduction

The Technical Specification of the RESTful Network API for Capability Discovery contains HTTP protocol bindings for Capability Discovery, using the REST architectural style. The specification provides resource definitions, the HTTP verbs applicable for each of these resources, and the element data structures, as well as support material including flow diagrams and examples using the various supported message body formats (i.e. XML and JSON).

### 4.1 Version 1.0

Version 1.0 of this specification supports the following operations:

- Register/de-register own service capabilities
- Enable/disable registered own capabilities
- Retrieve service capabilities of a contact
- Discover what type of user is a contact (e.g. RCSe user or not)

In addition, this specification provides:

- Support for scope values used with authorization framework defined in [Autho4API\_10]
- Support for Anonymous Customer Reference (ACR) as an end user identifier
- Support for “acr:auth” as a reserved keyword in a resource URL variable that identifies an end user

## 5. Capability Discovery API definition

This section is organized to support a comprehensive understanding of the Capability Discovery API design. It specifies the definition of all resources, definition of all data structures, and definitions of all operations permitted on the specified resources.

Common data types, naming conventions, fault definitions and namespaces are defined in [REST\_NetAPI\_Common].

The remainder of this document is structured as follows:

Section **Error! Reference source not found.** starts with a diagram representing the resources hierarchy followed by a table listing all the resources (and their URL) used by this API, along with the data structure and the supported HTTP verbs (section 5.1). What follows are the data structures (section 5.2). A sample of typical use cases is included in section 5.3, described as high level flow diagrams.

Section 6 contains detailed specification for each of the resources. Each such subsection defines the resource, the request URL variables that are common for all HTTP commands, and the supported HTTP verbs. For each supported HTTP verb, a description of the functionality is provided, along with an example of a request and an example of a response. For each unsupported HTTP verb, the returned HTTP error status is specified, as well as what should be returned in the Allow header.

All examples in section 6 use XML as the format for the message body, while JSON examples are provided in Appendix D..

Section 7 contains fault definition details such as Service Exceptions and Policy Exceptions.

Appendix B provides the Static Conformance Requirements (SCR).

Appendix C provides application/x-www-form-urlencoded examples, where applicable.

Appendix E provides the operations mapping to a pre-existing baseline specification, where applicable.

Appendix F provides a list of all Light-Weight resources, where applicable.

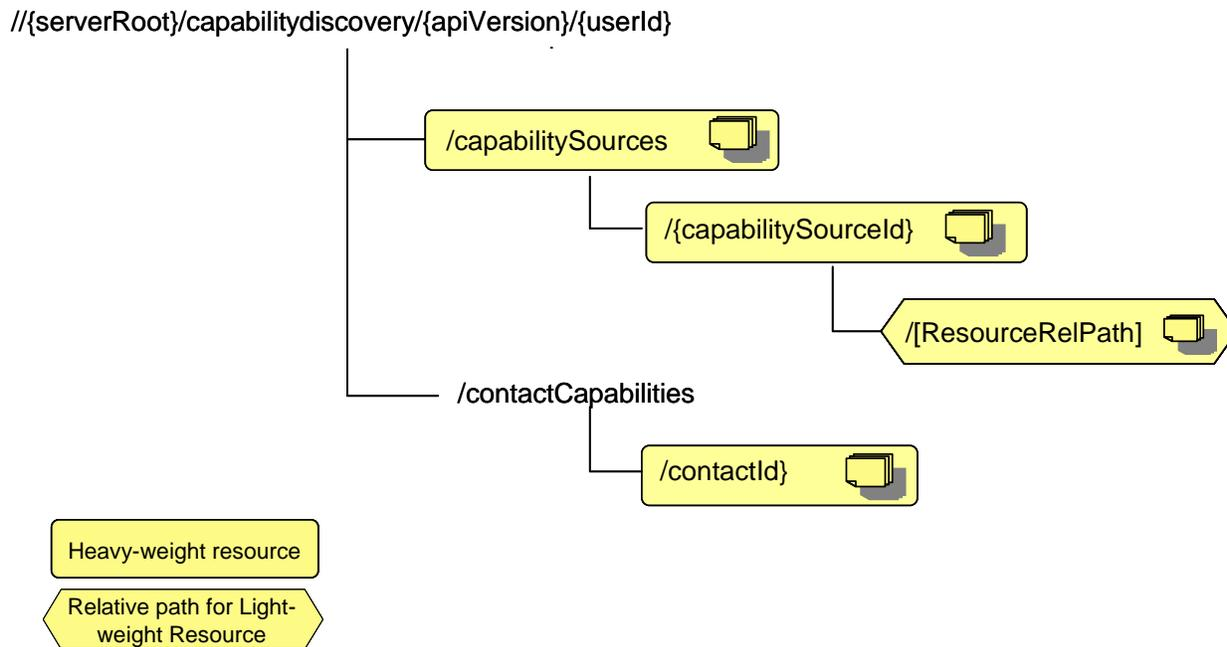
Appendix G defines authorization aspects to control access to the resources defined in this specification.

Note: Throughout this document client and application can be used interchangeably.

### 5.1 Resources Summary

This section summarizes all the resources used by the RESTful Network API for Capability Discovery.

The "apiVersion" URL variable SHALL have the value "v1" to indicate that the API corresponds to this version of the specification. See [REST\_NetAPI\_Common] which specifies the semantics of this variable.



**Figure 1 Resource structure defined by this specification**

The following tables give a detailed overview of the resources defined in this specification, the data type of their representation and the allowed HTTP methods.

**Purpose: To allow application to manage own service capabilities**

Resource	URL Base URL: http://{serverRoot}/capability discovery/{apiVersion}	Data Structures	HTTP verbs			
			GET	PUT	POST	DELETE
Service Capability Sources	/userId/capabilitySources	<p>CapabilitySourceList (used for GET)</p> <p>CapabilitySource (used for POST)</p> <p>common:ResourceReference (OPTIONAL alternative for POST response)</p>	<p>Retrieves all own registered service capabilities with a status</p> <p>Note: Query string parameter can be used to select either enabled or disabled capabilities.</p>	no	<p>Defines (registers) a new own service Capability Source (i.e. registering service capabilities for a new device)</p>	
Individual service Capability Source	/userId/capabilitySources/{capabilitySourceId}	CapabilitySource (used for GET and PUT)	Retrieves all own service capabilities with a status for a specified service Capability Source	<p>Updates capability information for a specified Capability Source (i.e. add/remove service capabilities, or enable/disable registered service capabilities)</p> <p>Note: When removing the last service capability registered for a particular Capability Source, it is up to the server policy whether the Capability Source will be removed or not.</p>	no	<p>Removes (deregisters) all own service capabilities registered for a specified service Capability Source</p> <p>Note that after the completion of this operation the Capability Source will be removed.</p>

Resource	URL Base URL: http://{serverRoot}/capability discovery/{apiVersion}	Data Structures	HTTP verbs			
			GET	PUT	POST	DELETE
Individual service capability data	{userId}/capabilitySources/{capabilitySourceId}/[ResourceRel Path]	The data structure corresponds to an element within the CapabilitySource structure pointed out by the resource URL.  (used for PUT/GET)	Retrieves individual own service capability information registered for a specified service Capability Source	Creates or updates capability information for a specified service capability (i.e. add new service capability, or enable/disable registered service capability)  Note: Update/refresh of duration time for a specified Capability Source is possible if such option is supported by service provider)	no	Removes (deregisters) specified service capability registered for a specified service Capability Source  Note: When removing the last service capability registered for a particular Capability Source, it is up to the server policy whether the Capability Source will be removed or not.

**Purpose: To allow application to retrieve service capabilities of a contact**

Resource	URL Base URL: http://{serverRoot}/capability discovery/{apiVersion}	Data Structures	HTTP verbs			
			GET	PUT	POST	DELETE
Service capabilities for a contact	{userId}/contactCapabilities/{contactId}	ContactServiceCapabilities	Retrieves list of service capabilities defined for a specified contact (response includes only enabled capabilities)  Note: Query string parameters can be	no	no	no

Resource	URL Base URL: http://{serverRoot}/capability discovery/{apiVersion}	Data Structures	HTTP verbs			
			GET	PUT	POST	DELETE
			used to filter query request, e.g. to query for a specific capability, or to check what type of a user is a contact (e.g. whether the contact is an RCSe user or not)			

## 5.2 Data Types

### 5.2.1 XML Namespaces

The XML namespace for the Capability Discovery data types is:

```
urn:oma:xm1:rest:netapi:capabilitydiscovery:1
```

The 'xsd' namespace prefix is used in the present document to refer to the XML Schema data types defined in XML Schema [XMLSchema1, XMLSchema2]. The 'common' namespace prefix is used in the present document to refer to the data types defined in [REST\_NetAPI\_Common]. The use of namespace prefixes such as 'xsd' is not semantically significant.

The XML schema for the data structures defined in the section below is given in [REST\_SUP\_CapabilityDiscovery].

### 5.2.2 Structures

The subsections of this section define the data structures used in the Capability Discovery API.

Some of the structures can be instantiated as so-called root elements, i.e. they define the type of a representation of a so-called Heavy-weight Resource.

The column [ResourceRelPath] in the tables below, if used, includes relative resource paths for Light-weight Resource URLs that are used to access individual elements in the data structure (so-called Light-weight Resources). A string from this column needs to be appended to the corresponding Heavy-weight Resource URL in order to create Light-weight Resource URL for that particular element in the data structure. "Not applicable" means that individual access to that element is not supported. The root element and data type of the resource associated with the [ResourceRelPath] are defined by the Element and Type columns in the row that defines the [ResourceRelPath].

For structures that contain elements which describe a user identifier, the statements in section 6 regarding 'tel', 'sip' and 'acr' URI schemes apply.

#### 5.2.2.1 Type: CapabilitySourceList

This type represents a list of own service Capability Sources.

Element	Type	Optional	Description
capabilitySource	CapabilitySource [0...unbounded]	Yes	A list of Capability Sources
resourceURL	xsd:anyURI	No	Self referring URL

A root element named capabilitySourceList of type CapabilitySourceList is allowed in response bodies.

#### 5.2.2.2 Type: CapabilitySource

This type represents a list of own service capabilities for a particular Capability Source.

Element	Type	Optional	[ResourceRelPath]	Description
serviceCapability	ServiceCapability [0...unbounded]	Yes	{capabilityId}	Array of service capabilities.  Sub-element 'capabilityId' of the type ServiceCapability is a key property of element serviceCapability and SHALL

				NOT be altered when accessed as Light-weight Resource.
clientCorrelator	xsd:string	Yes	Not applicable	<p>A correlator that the client can use to tag this particular resource representation during a request to create a resource on the server.</p> <p>This element SHOULD be present. Note: this allows the client to recover from communication failures during resource creation and therefore avoids duplicate Capability Source creation in such situations.</p> <p>In case the element is present, the server SHALL not alter its value, and SHALL provide it as part of the representation of this resource. In case the field is not present, the server SHALL NOT generate it.</p>
applicationTag	xsd:string	Yes	Not applicable	<p>A tag that the client MAY use to tag this particular resource on the server. In case the field is present, the server SHALL not alter its value, and SHALL provide it as part of the representation of this resource. In case the field is not present, the server SHALL NOT generate it.</p>
duration	xsd:int	Yes	duration	<p>Specifies the duration of the service Capability Source lifetime in seconds. When this time has elapsed the Capability Source will expire unless it has been refreshed.</p> <p>If the parameter is omitted during Capability Source creation, a default value specified by the server policy will be used.</p> <p>A too low value (including "0") will result in an error response. What is too low is defined by server policy. A too high requested value may be reduced by the server according to the service policy.</p> <p>In any case the server SHOULD inform the client about the agreed duration time in the response to the resource creation. If the parameter is not included in the response to the resource creation, it is assumed that the duration time for a service capability would be as long as the Capability Source exists.</p>
<any element>	< type is defined by the schema which	Yes	Not applicable	<p>Optional element that can be used to specify additional information relating to a particular Capability Source. It can be</p>

	implements the element> [0...unbounded]			any element from any other namespace (schema) than the target namespace. The type of such element is defined by the schema implementing the element.  In XML implementations, the element must be qualified with the namespace prefix.
resourceURL	xsd:anyURI	Yes	Not applicable	Self referring URL. The resourceURL SHALL NOT be included in POST requests by the client, but MUST be included in POST requests representing notifications by the server to the client, when a complete representation of the resource is embedded in the notification. The resourceURL MUST also be included in responses to any HTTP method that returns an entity body, and in PUT requests.

A root element named capabilitySource of type CapabilitySource is allowed in request and/or response bodies.

Note that the clientCorrelator is used for purposes of error recovery as specified in [REST\_NetAPI\_Common], and internal client purposes. The server is NOT REQUIRED to use the clientCorrelator value in any form in the creation of the URL of the resource. [REST\_NetAPI\_Common] provides a recommendation regarding the generation of the value of this field.

Note that applicationTag is used to enable a particular application instance to pick up a previously created resource (if it exists) and continue to operate on it. A typical usage is that a client will perform a GET on the parent resource and in the response receive a list of previously created resources from where the application is able to find its previously created resource. It is up to the client application how to construct the application tag. Please note that a typical usage of the client correlator is not enough for a stateless application to identify a previously created resource since it is uniquely generated every time a new resource is created.

### 5.2.2.3 Type: ServiceCapability

This type represents an individual service capability

Element	Type	Optional	[ResourceRelPath]	Description
capabilityId	xsd:token	No	Not applicable	Service capability name or identifier (e.g. feature-tag)  SHALL NOT be altered when included in Light-weight Resource URL  If capabilityId is also part of the request URL, the two MUST have the same value.
status	CapabilityStatus	Yes	{capabilityId}/status	Describes the status of a service capability.  During the registration of service capability, the application MAY specify the desired initial status of the service capability however it is up to the server policy to accept it or not. If not specified, default status will be "Disabled".  In any case the server SHALL include the accepted capability status in the response to

				service capability registration.
<any element>	< type is defined by the schema which implements the element> [0...unbounded]	Yes	Not applicable	Optional element that can be used to specify additional information about a service capability. It can be any element from any other namespace (schema) than the target namespace. The type of such element is defined by the schema implementing the element.  In XML implementations, the element must be qualified with the namespace prefix.

Editor Note: FFS to check whether for service capability identifiers should be used the existing feature-tags defined by GSMA RCS (and another standardization bodies) or these should be specific values defined for this API and mapped to/from RCS gateway.

#### 5.2.2.4 Type: ContactServiceCapabilities

This type represents service capabilities for a contact.

Element	Type	Optional	Description
serviceCapability	ServiceCapability [0...unbounded]	Yes	List of service capabilities for a contact.  Not included in response to queries which includes a filter for a user type only.
userType	UserType [0...unbounded]	Yes	Indicates what type of a user is a contact (e.g. RCSe user). Not included in response to queries which include a filter for a service capability only.
resourceURL	xsd:anyURI	No	Self referring URL

A root element named contactServiceCapabilities of type ContactServiceCapabilities is allowed in response bodies.

### 5.2.3 Enumerations

The subsections of this section define the enumerations used in the Capability Discovery API.

#### 5.2.3.1 Enumeration: CapabilityStatus

This enumeration defines possible values to describe the status of a particular service capability.

Enumeration	Description
Enabled	Indicates that a service capability is visible (discoverable) to other users.
Disabled	Indicates that a service capability SHALL NOT be visible to other users.

### 5.2.3.2 Enumeration: UserType

This enumeration defines possible values to describe the type of a user.

Enumeration	Description
RCS	Indicates an RCS user.
RCSe	Indicates an RCSe user.

### 5.2.4 Values of the Link “rel” attribute

The “rel” attribute of the Link element is a free string set by the server implementation, to indicate a relationship between the current resource and an external resource. The following are possible strings (list is non-exhaustive, and can be extended):

- CapabilitySourceList
- CapabilitySource
- ContactServiceCapabilities

These values indicate the kind of resource that the link points to.

## 5.3 Sequence Diagrams

The following subsections describe the resources, methods and steps involved in typical scenarios.

### 5.3.1 Retrieving and managing own service capabilities

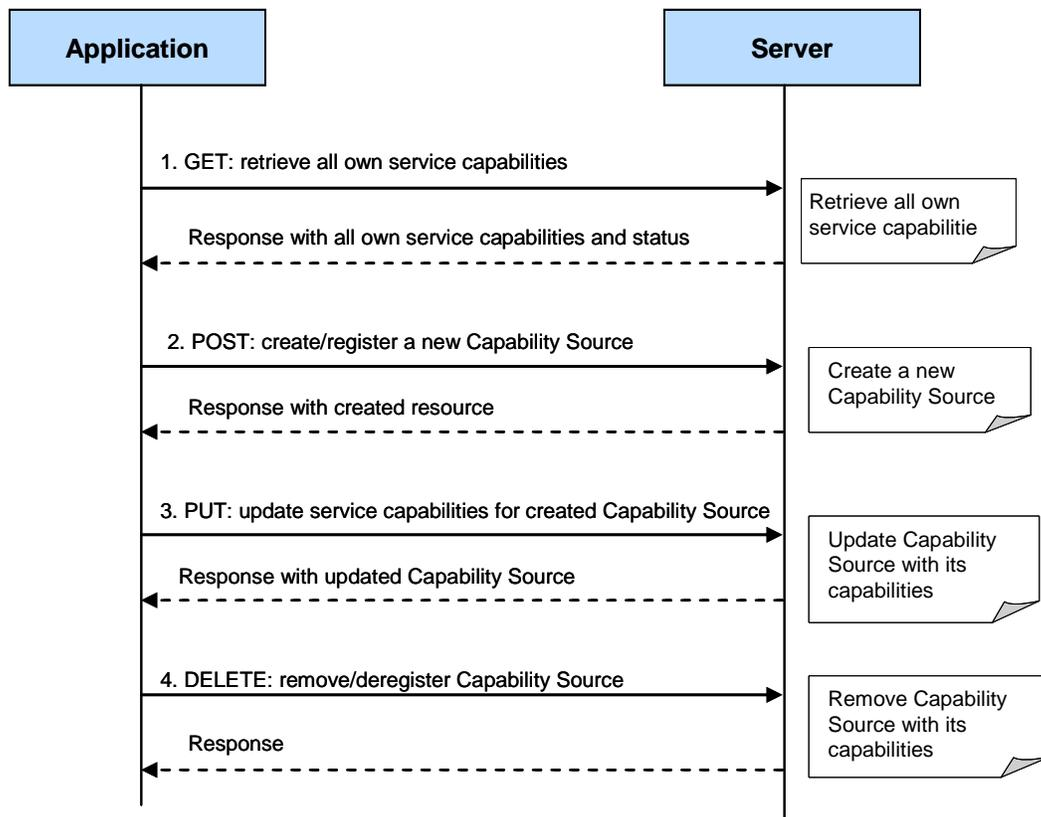
This figure below shows a scenario for retrieving and managing own service capabilities.

The resources:

- To retrieve a list and status of all own service capabilities (both enabled and disabled) , read resource under **http://{serverRoot}/capabilitydiscovery/{apiVersion}/{userId}/capabilitySources**

Note: a query string parameter can be used to filter query request and query for a specific capability status, e.g. for enabled, or disabled capabilities only.

- To define (register) a new Capability Source (with its service capabilities), create resource under **http://{serverRoot}/capabilitydiscovery/{apiVersion}/{userId}/capabilitySources**
- To retrieve all service capabilities for a particular Capability Source, read resource under **http://{serverRoot}/capabilitydiscovery/{apiVersion}/{userId}/capabilitySources/{capabilitySourceId}**
- To update created Capability Source (e.g. add/remove service capabilities or enable/disable service capabilities), update resource under **http://{serverRoot}/capabilitydiscovery/{apiVersion}/{userId}/capabilitySources/{capabilitySourceId}**
- To remove (deregister) Capability Source (including all its service capabilities), delete resource under **http://{serverRoot}/capabilitydiscovery/{apiVersion}/{userId}/capabilitySources/{capabilitySourceId}**



**Figure 2 Management of own service capabilities**

1. An application on behalf of a user requests a list and status of all own service capabilities by using GET method and receives the list of service capabilities (both disabled and enabled) from all registered Capability Sources for that particular user.
2. An application creates (defines, registers) a new Capability Source (with its service capabilities) for itself by using POST method and receives the resulting resource URL containing the Capability Source Id.
3. An application updates service capabilities for a particular Capability Source (e.g. add/removes service capabilities, or enables/disables service capabilities) by using PUT method and receives response with updated Capability Source.
4. An application deletes (deregisters) a Capability Source with its service capabilities by using DELETE method and receives response with the result of operation. Note that before performing this operation, the application SHOULD ensure that all service capabilities for that particular Capability Source are disabled.

### 5.3.2 Handling of individual service capability information with Lightweight Resources

This section describes an alternative method for handling of individual own service capability information by using Lightweight Resources.

The resources:

- To update (refresh) duration (lifetime) for a registered Capability Source (subject to service provider policy) the following resource is used:

**http://{serverRoot}/capabilitydiscovery/{apiVersion}/{userId}/capabilitySources/{capabilitySourceId}/[ResourceRelPath]**

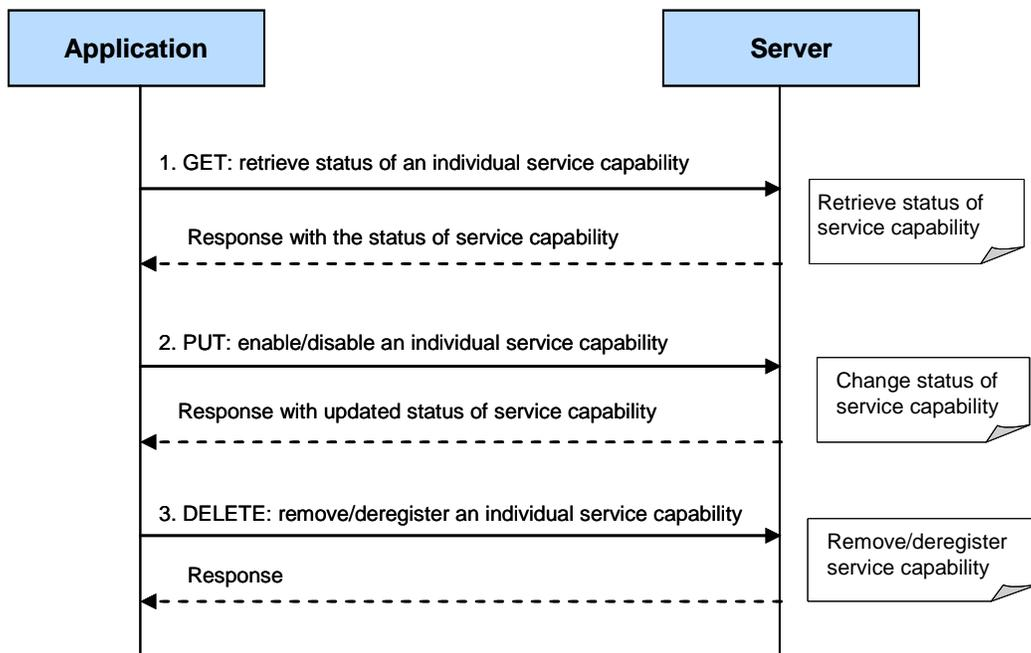
Where [ResourceRelPath] is a light-weight relative resource URL which shall be replaced with a string “duration” (see column [ResourceRelPath] in data types in section 5.2.2.2).

- For handling an individual service capability for a particular Capability Source the following resource is used:

**http://{serverRoot}/capabilitydiscovery/{apiVersion}/{userId}/capabilitySources/{capabilitySourceId}/[ResourceRelPath]**

Where [ResourceRelPath] is a light-weight relative resource URL which shall be replaced with an appropriate string from the column [ResourceRelPath] for data types in section 5.2.2, as follows:

- o To retrieve data for an individual service capability, replace [ResourceRelPath] with an appropriate capability Id for that particular capability (see variable “{capabilityId}” in section 5.2.2.2).
- o To update status (Enable or Disable) for an individual service capability, replace [ResourceRelPath] with “{capabilityId}/status”, where variable “{capabilityId}” is an identifier of the capability and shall be replaced with a real capability Id.
- o To add or remove an individual service capability, replace [ResourceRelPath] with an appropriate capability Id for that particular capability (see variable “{capabilityId}” in section 5.2.2.2).



**Figure 3 Management of an individual own service capability**

1. An application retrieves an individual own service capability by using GET on the Light-weight Resource and receives capability Id along with the status of the capability.
2. The application enables/disables an individual own service capability using PUT on the Light-weight Resource and receives capability Id along with updated status of the capability.
3. The application removes (deregisters) an individual own service capability.

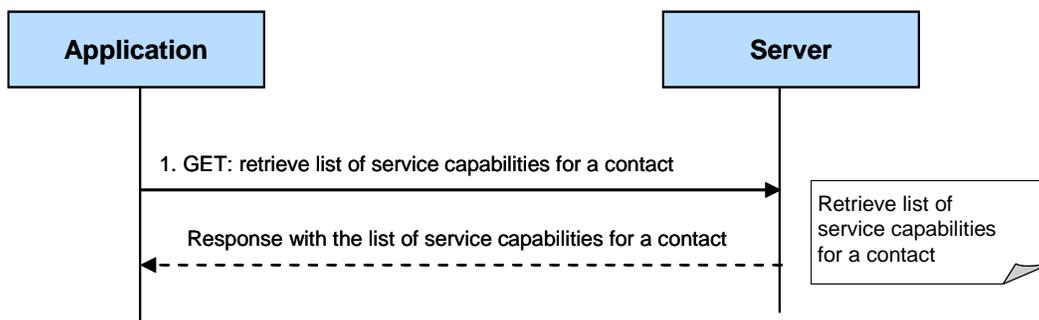
### 5.3.3 Retrieving service capabilities for a contact

This figure below shows a scenario for retrieving service capabilities registered for a contact (response includes only enabled capabilities)

The resource:

- To retrieve service capabilities for a specified contact, read the resource below with “{contactId}” identifying the targeted contact.
- Note: a query string parameters can be used to filter query request, e.g. to query for a specific capability, or to verify the user type for a contact (e.g. if a contact is an RCSe user).

**`http://{serverRoot}/capabilitydiscovery/{apiVersion}/{userId}/contactCapabilities/{contactId}`**



**Figure 4 Retrieving service capabilities for a contact**

Outline of flow:

1. An application requests service capabilities for a contact identified by “{contactId}” using GET and receives the list of service capabilities (capability Ids) enabled for a contact. To retrieve information on whether the contact has a specific service capability or to verify the user type for a contact (e.g. if the contact is an RCSe user), the application can filter the request by using query string parameters.

## 6. Detailed specification of the resources

The following applies to all resources defined in this specification regardless of the representation format (i.e. XML and JSON):

- Reserved characters in URL variables (parts of a URL denoted below by a name in curly brackets) **MUST** be percent-encoded according to [RFC3986]. Note that this always applies, no matter whether the URL is used as a Request URL or inside the representation of a resource (such as in “resourceURL” and “link” elements).
- If a user identifier (e.g. address, userId, etc) of type anyURI is in the form of an MSISDN, it **MUST** be defined as a global number according to [RFC3966] (e.g. tel:+19585550100) and the use of characters other than digits **SHOULD** be avoided in order to ensure uniqueness of the resource URL. This applies regardless of whether the user identifier appears in a URL variable or in a parameter in the body of an HTTP message.
- If a user identifier (e.g. address, userId, etc) of type anyURI is in the form of a SIP URI, it **MUST** be defined according to [RFC3261].
- If a user identifier (e.g. address, userId, etc) of type anyURI is in the form of an Anonymous Customer Reference (ACR), it **MUST** be defined according to [IETF\_ACR\_draft], i.e. it **MUST** include the protocol prefix 'acr:' followed by the ACR.
  - The ACR ‘auth’ is a supported reserved keyword, and **MUST NOT** be assigned as an ACR to any particular end user. See G.1.2 for details regarding the use of this reserved keyword.
- For requests and responses that have a body, the following applies: in the requests received, the server **SHALL** support JSON and XML encoding of the parameters in the body. The Server **SHALL** return either JSON or XML encoded parameters in the response body, according to the result of the content type negotiation as specified in [REST\_NetAPI\_Common]. In notifications to the Client, the server **SHALL** use either XML or JSON encoding, depending on which format the client has specified in the related subscription. The generation and handling of the JSON representations **SHALL** follow the rules for JSON encoding in HTTP Requests/Responses as specified in [REST\_NetAPI\_Common].

### 6.1 Resource: Service Capability Sources

The resource used is:

**http://{serverRoot}/capabilitydiscovery/{apiVersion}/{userId}/capabilitySources**

This resource is used by a client to retrieve registered own service capabilities from all Capability Sources as well as to create a new Capability Source.

#### 6.1.1 Request URL variables

The following request URL variables are common for all HTTP commands:

Name	Description
serverRoot	Server base url: hostname+port+base path. Port and base path are OPTIONAL. Example: example.com/exampleAPI
apiVersion	Version of the API client wants to use. The value of this variable is defined in section 5.1.
userId	Identifier of the user on whose behalf the application acts Examples: tel:+19585550100, acr:pseudonym123

See section 6 for a statement on the escaping of reserved characters in URL variables.

## 6.1.2 Response Codes and Error Handling

For HTTP response codes, see [REST\_NetAPI\_Common].

For Policy Exception and Service Exception fault codes applicable to Capability Discovery, see section 7.

## 6.1.3 GET

This operation is used for retrieval of a list with a status of own service capabilities.

Supported parameters in the query string of the Request URL are:

Name	Type/Values	Optional	Description
statusFilter	xsd:string	Yes	<p>Defines the level of information that shall be returned in the body of the GET response.</p> <p>If statusFilter is absent, GET response body SHALL include both enabled and disabled service capabilities.</p> <p>If statusFilter=Enabled, GET response body SHALL include only enabled service capabilities.</p> <p>If statusFilter=Disabled, GET response body SHALL include only disabled service capabilities.</p>

### 6.1.3.1 Example 1: Retrieve a list with status of all own service capabilities (Informative)

#### 6.1.3.1.1 Request

```
GET /exampleAPI/capabilitydiscovery/v1/tel%3A%2B19585550100/capabilitySources HTTP/1.1
Host: example.com
Accept: application/xml
```

#### 6.1.3.1.2 Response

```
HTTP/1.1 200 OK
Date: Thu, 04 Jun 2012 02:51:59 GMT
Content-Type: application/xml
Content-Length: nnnn

<?xml version="1.0" encoding="UTF-8"?>
<cd:capabilitySourceList xmlns:cd="urn:oma:xml:rest:netapi:capabilitydiscovery:1">
  <capabilitySource>
    <serviceCapability>
      <capabilityId>+g3gpp.iari-ref="urn%3Aurn-7%3A3gpp-application.ims.iari.rcse.im"</capabilityId>
      <status>Disabled</status>
    </serviceCapability>
    <clientCorrelator>123</clientCorrelator>
    <resourceURL>http://exampleAPI/capabilitydiscovery/v1/tel%3A%2B19585550100/capabilitySources/capsource001</resourceURL>
  </capabilitySource>
  <capabilitySource>
    <serviceCapability>
      <capabilityId>+g.3gpp.iari-ref="urn%3Aurn-7%3A3gpp-application.ims.gsma-is"</capabilityId>
      <status>Enabled</status>
```

```

</serviceCapability>
<serviceCapability>
<capabilityId>+g.3gpp.iari-ref="urn%3Aurn-7%3A3gpp-application.ims.iari.rcse.ft"</capabilityId>
<status>Disabled</status>
</serviceCapability>
<clientCorrelator>1234</clientCorrelator>
<resourceURL>http://exampleAPI/capabilitydiscovery/v1/tel%3A%2B19585550100/capabilitySources/capsource002</resourceURL>
</capabilitySource>
<resourceURL>http://exampleAPI/capabilitydiscovery/v1/tel%3A%2B19585550100/capabilitySources</resourceURL>
</cd:capabilitySourceList>

```

### 6.1.3.2 Example 2: Retrieve a list with status of all own service capabilities using a filter (Informative)

#### 6.1.3.2.1 Request

```

GET /exampleAPI/capabilitydiscovery/v1/tel%3A%2B19585550100/capabilitySources?statusFilter="Enabled" HTTP/1.1
Host: example.com
Accept: application/xml

```

#### 6.1.3.2.2 Response

```

HTTP/1.1 200 OK
Date: Thu, 04 Jun 2012 02:51:59 GMT
Content-Type: application/xml
Content-Length: nnnn

<?xml version="1.0" encoding="UTF-8"?>
<cd:capabilitySourceList xmlns:cd="urn:oma:xml:rest:netapi:capabilitydiscovery:1">
  <capabilitySource>
    <serviceCapability>
      <capabilityId>+g.3gpp.iari-ref="urn%3Aurn-7%3A3gpp-application.ims.gsm-a-is"</capabilityId>
      <status>Enabled</status>
    </serviceCapability>
    <clientCorrelator>1234</clientCorrelator>
    <resourceURL>http://exampleAPI/capabilitydiscovery/v1/tel%3A%2B19585550100/capabilitySources/capsource002</resourceURL>
  </capabilitySource>
  <resourceURL>http://exampleAPI/capabilitydiscovery/v1/tel%3A%2B19585550100/capabilitySources</resourceURL>
</cd:capabilitySourceList>

```

### 6.1.4 PUT

Method not allowed by the resource. The returned HTTP error status is 405. The server should also include the 'Allow:GET, POST' field in the response as per section 14.7 of [RFC 2616].

### 6.1.5 POST

This operation is used to create a new service Capability Source.

### 6.1.5.1 Example 1: Create a new service Capability Source using 'tel' URI, response with a copy of created resource (Informative)

#### 6.1.5.1.1 Request

```
POST /exampleAPI/capabilitydiscovery/v1/tel%3A%2B19585550100/capabilitySources HTTP/1.1
Host: example.com
Accept: application/xml
Content-Type: application/xml
Content-Length: nnnn

<?xml version="1.0" encoding="UTF-8"?>
<cd:capabilitySource xmlns:cd="urn:oma:xml:rest:netapi:capabilitydiscovery:1">
  <serviceCapability>
    <capabilityId>+g.3gpp.cs-voice</capabilityId>
  </serviceCapability>
  <clientCorrelator>12345</clientCorrelator>
</cd:capabilitySource>
```

#### 6.1.5.1.2 Response

```
HTTP/1.1 201 Created
Location: http://exampleAPI/capabilitydiscovery/v1/tel%3A%2B19585550100/capabilitySources/capsource003 HTTP/1.1
Date: Thu, 04 Jun 2012 02:51:59 GMT
Content-Type: application/xml
Content-Length: nnnn

<?xml version="1.0" encoding="UTF-8"?>
<cd:capabilitySource xmlns:cd="urn:oma:xml:rest:netapi:capabilitydiscovery:1">
  <serviceCapability>
    <capabilityId>+g.3gpp.cs-voice</capabilityId>
    <status>Disabled</status>
  </serviceCapability>
  <clientCorrelator>12345</clientCorrelator>
  <resourceURL>http://exampleAPI/capabilitydiscovery/v1/tel%3A%2B19585550100/capabilitySources/capsource003</resourceURL>
</cd:capabilitySource>
```

### 6.1.5.2 Example 2: Create a new service Capability Source using 'acr' URI, response with a copy of created resource (Informative)

#### 6.1.5.2.1 Request

```
POST /exampleAPI/capabilitydiscovery/v1/acr%3Apseudonym123/capabilitySources HTTP/1.1
Host: example.com
Accept: application/xml
Content-Type: application/xml
Content-Length: nnnn

<?xml version="1.0" encoding="UTF-8"?>
<cd:capabilitySource xmlns:cd="urn:oma:xml:rest:netapi:capabilitydiscovery:1">
  <serviceCapability>
    <capabilityId>+g.3gpp.cs-voice</capabilityId>
```

```

</serviceCapability>
<clientCorrelator>12345</clientCorrelator>
</cd:capabilitySource>

```

### 6.1.5.2.2 Response

HTTP/1.1 201 Created  
 Location: http://exampleAPI/capabilitydiscovery/v1/acr%3A%2B12345/capabilitySources/capsource003 HTTP/1.1  
 Date: Thu, 04 Jun 2012 02:51:59 GMT  
 Content-Type: application/xml  
 Content-Length: nnnn

```

<?xml version="1.0" encoding="UTF-8"?>
<cd:capabilitySource xmlns:cd="urn:oma:xml:rest:netapi:capabilitydiscovery:1">
  <serviceCapability>
    <capabilityId>+g.3gpp.cs-voice</capabilityId>
    <status>Disabled</status>
  </serviceCapability>
  <clientCorrelator>12345</clientCorrelator>
  <resourceURL>http://exampleAPI/capabilitydiscovery/v1/acr%3A%2B12345/capabilitySources/capsource003</resourceURL>
</cd:capabilitySource>

```

### 6.1.5.3 Example 3: Create a new service Capability Source, response with a location of created resource (Informative)

#### 6.1.5.3.1 Request

POST /exampleAPI/capabilitydiscovery/v1/tel%3A%2B19585550100/capabilitySources HTTP/1.1  
 Host: example.com  
 Accept: application/xml  
 Content-Type: application/xml  
 Content-Length: nnnn

```

<?xml version="1.0" encoding="UTF-8"?>
<cd:capabilitySource xmlns:cd="urn:oma:xml:rest:netapi:capabilitydiscovery:1">
  <serviceCapability>
    <capabilityId>+g.3gpp.cs-voice</capabilityId>
  </serviceCapability>
  <clientCorrelator>12345</clientCorrelator>
</cd:capabilitySource>

```

#### 6.1.5.3.2 Response

HTTP/1.1 201 Created  
 Location: http://exampleAPI/capabilitydiscovery/v1/tel%3A%2B19585550100/capabilitySources/capsource004 HTTP/1.1  
 Date: Thu, 04 Jun 2012 02:51:59 GMT  
 Content-Type: application/xml  
 Content-Length: nnnn

```

<?xml version="1.0" encoding="UTF-8"?>

```

```
<common:resourceReference xmlns:common="urn:oma:xml:rest:netapi:common:1">
<resourceURL>http://example.com/exampleAPI/capabilitydiscovery/v1/tel%3A%2B19585550100/capabilitySources/capsource004</reso
urceURL>
</common:resourceReference>
```

### 6.1.5.4 Example 4: Creating a new Capability Source fails (Informative)

#### 6.1.5.4.1 Request

```
POST /exampleAPI/capabilitydiscovery/v1/tel%3A%2B19585550100/capabilitySources HTTP/1.1
Host: example.com
Accept: application/xml
Content-Type: application/xml
Content-Length: nnnn

<?xml version="1.0" encoding="UTF-8"?>
<cd:capabilitySource xmlns:cd="urn:oma:xml:rest:netapi:capabilitydiscovery:1">
  <serviceCapability>
    <capabilityId>+g.3gpp.cs-voice</capabilityId>
  </serviceCapability>
  <serviceCapability>
    <capabilityId>+g.3gpp.iari-ref="urn%3Aurn-7%3A3gpp-application.ims.iari.rcse.im"</capabilityId>
  </serviceCapability>
  <clientCorrelator>12345</clientCorrelator>
</cd:capabilitySource>
```

#### 6.1.5.4.2 Response

```
HTTP/1.1 403 Forbidden
Date: Thu, 04 Jun 2012 02:51:59 GMT
Content-Type: application/xml
Content-Length: nnnn

<?xml version="1.0" encoding="UTF-8"?>
<common:requestError xmlns:common="urn:oma:xml:rest:netapi:common:1">
  <link rel="CapabilitySourceList"
    href="http://example.com/exampleAPI/capabilitydiscovery/v1/tel%3A%2B19585550100/capabilitySources"/>
  <policyException>
    <messageId>POL1021</messageId>
    <text>Maximum number of registered Capability Sources is exceeded</text>
  </policyException>
</common:requestError>
```

## 6.1.6 DELETE

Method not allowed by the resource. The returned HTTP error status is 405. The server should also include the 'Allow:GET, POST' field in the response as per section 14.7 of [RFC 2616].

## 6.2 Resource: Individual service Capability Source

The resource used is:

**http://{serverRoot}/capabilitydiscovery/{apiVersion}/{userId}/capabilitySources/{capabilitySourceId}**

This resource is used to manage an individual service Capability Source (e.g. retrieve service capabilities, add/remove service capabilities, or enable/disable service capabilities for that particular Capability Source)

### 6.2.1 Request URL variables

The following request URL variables are common for all HTTP commands:

Name	Description
serverRoot	Server base url: hostname+port+base path. Port and base path are OPTIONAL. Example: example.com/exampleAPI
apiVersion	Version of the API client wants to use. The value of this variable is defined in section 5.1.
userId	Identifier of the user on whose behalf the application acts Examples: tel:+19585550100, acr:pseudonym123
capabilitySourceId	Identifier of the service Capability Source (e.g. application/device) which is created by the server during the resource creation.

See section 6 for a statement on the escaping of reserved characters in URL variables.

### 6.2.2 Response Codes and Error Handling

For HTTP response codes, see [REST\_NetAPI\_Common].

For Policy Exception and Service Exception fault codes applicable to Capability Discovery, see section 7.

### 6.2.3 GET

This operation is used for retrieval of all own service capabilities registered for a particular service Capability Source.

#### 6.2.3.1 Example 1: Retrieve service capabilities registered for a particular Capability Source (Informative)

##### 6.2.3.1.1 Request

```
GET /exampleAPI/capabilitydiscovery/v1/tel%3A%2B19585550100/capabilitySources/capsource001 HTTP/1.1
Host: example.com
Accept: application/xml
```

### 6.2.3.1.2 Response

```

HTTP/1.1 200 OK
Date: Thu, 04 Jun 2012 02:51:59 GMT
Content-Type: application/xml
Content-Length: nnnn

<?xml version="1.0" encoding="UTF-8"?>
<cd:capabilitySource xmlns:cd="urn:oma:xml:rest:netapi:capabilitydiscovery:1">
  <serviceCapability>
    <capabilityId>+g3gpp.iari-ref="urn%3Aurn-7%3A3gpp-application.ims.iari.rcse.im"</capabilityId>
    <status>Disabled</status>
  </serviceCapability>
  <clientCorrelator>123</clientCorrelator>
  <resourceURL>http://exampleAPI/capabilitydiscovery/v1/tel%3A%2B19585550100/capabilitySources/capsource001</resourceURL>
</cd:capabilitySource>

```

### 6.2.3.2 Example 2: Retrieving service capabilities for non-existent Capability Source (Informative)

#### 6.2.3.2.1 Request

```

GET /exampleAPI/capabilitydiscovery/v1/tel%3A%2B19585550100/capabilitySources/capsource099 HTTP/1.1
Host: example.com
Accept: application/xml

```

#### 6.2.3.2.2 Response

```

HTTP/1.1 404 Not Found
Content-Type: application/xml
Content-Length: nnnn
Date: Thu, 04 Jun 2012 02:51:59 GMT

<?xml version="1.0" encoding="UTF-8"?>
<common:requestError xmlns:common="urn:oma:xml:rest:netapi:common:1">
  <link rel="capabilitySource"
    href="http://example.com/exampleAPI/capabilitydiscovery/v1/tel%3A%2B19585550100/capabilitySources/capsource099"/>
  <serviceException>
    <messageId>SVC1004</messageId>
    <text>Specified Capability Source, capsources099, is not defined</text>
  </serviceException>
</common:requestError>

```

## 6.2.4 PUT

This operation is used to update registered service Capability Source (e.g. enable/disable service capabilities, or add/remove service capabilities for that particular Capability Source).

### 6.2.4.1 Example 1: Enable service capabilities for a particular Capability Source (Informative)

#### 6.2.4.1.1 Request

```
PUT /exampleAPI/capabilitydiscovery/v1/tel%3A%2B19585550100/capabilitySources/capsource001 HTTP/1.1
Host: example.com
Accept: application/xml
Content-Type: application/xml
Content-Length: nnnn

<?xml version="1.0" encoding="UTF-8"?>
<cd:capabilitySource xmlns:cd="urn:oma:xml:rest:netapi:capabilitydiscovery:1">
  <serviceCapability>
    <capabilityId>+g3gpp.iari-ref="urn%3Aurn-7%3A3gpp-application.ims.iari.rcse.im"</capabilityId>
    <status>Enabled</status>
  </serviceCapability>
  <clientCorrelator>123</clientCorrelator>
  <resourceURL>http://exampleAPI/capabilitydiscovery/v1/tel%3A%2B19585550100/capabilitySources/capsource001</resourceURL>
</cd:capabilitySource>
```

#### 6.2.4.1.2 Response

```
HTTP/1.1 200 OK
Date: Thu, 04 Jun 2012 02:51:59 GMT
Content-Type: application/xml
Content-Length: nnnn

<?xml version="1.0" encoding="UTF-8"?>
<cd:capabilitySource xmlns:cd="urn:oma:xml:rest:netapi:capabilitydiscovery:1">
  <serviceCapability>
    <capabilityId>+g3gpp.iari-ref="urn%3Aurn-7%3A3gpp-application.ims.iari.rcse.im"</capabilityId>
    <status>Enabled</status>
  </serviceCapability>
  <clientCorrelator>123</clientCorrelator>
  <resourceURL>http://exampleAPI/capabilitydiscovery/v1/tel%3A%2B19585550100/capabilitySources/capsource001</resourceURL>
</cd:capabilitySource>
```

### 6.2.4.2 Example 2: Create (register) a new service capability for a particular Capability Source (Informative)

#### 6.2.4.2.1 Request

```
PUT /exampleAPI/capabilitydiscovery/v1/tel%3A%2B19585550100/capabilitySources/capsource001 HTTP/1.1
Host: example.com
Accept: application/xml
Content-Type: application/xml
Content-Length: nnnn
```

```
<?xml version="1.0" encoding="UTF-8"?>
<cd:capabilitySource xmlns:cd="urn:oma:xml:rest:netapi:capabilitydiscovery:1">
  <serviceCapability>
    <capabilityId>+g3gpp.iari-ref="urn%3Aurn-7%3A3gpp-application.ims.iari.rcse.im"</capabilityId>
    <status>Enabled</status>
  </serviceCapability>
  <serviceCapability>
    <capabilityId>+g.3gpp.iari-ref="urn%3Aurn-7%3A3gpp-application.ims.iari.rcse.sp"</capabilityId>
  </serviceCapability>
  <clientCorrelator>123</clientCorrelator>
  <resourceURL>http://exampleAPI/capabilitydiscovery/v1/te%3A%2B19585550100/capabilitySources/capsource001</resourceURL>
</cd:capabilitySource>
```

### 6.2.4.2.2 Response

```
HTTP/1.1 200 OK
Date: Thu, 04 Jun 2012 02:51:59 GMT
Content-Type: application/xml
Content-Length: nnnn
```

```
<?xml version="1.0" encoding="UTF-8"?>
<cd:capabilitySource xmlns:cd="urn:oma:xml:rest:netapi:capabilitydiscovery:1">
  <serviceCapability>
    <capabilityId>+g3gpp.iari-ref="urn%3Aurn-7%3A3gpp-application.ims.iari.rcse.im"</capabilityId>
    <status>Enabled</status>
  </serviceCapability>
  <serviceCapability>
    <capabilityId>+g.3gpp.iari-ref="urn%3Aurn-7%3A3gpp-application.ims.iari.rcse.sp"</capabilityId>
    <status>Disabled</status>
  </serviceCapability>
  <clientCorrelator>123</clientCorrelator>
  <resourceURL>http://exampleAPI/capabilitydiscovery/v1/te%3A%2B19585550100/capabilitySources/capsource001</resourceURL>
</cd:capabilitySource>
```

## 6.2.5 POST

Method not allowed by the resource. The returned HTTP error status is 405. The server should also include the ‘Allow: GET, PUT, DELETE’ field in the response as per section 14.7 of [RFC 2616].

## 6.2.6 DELETE

This operation is used for deregistration of a particular service Capability Source including all its registered service capabilities. To perform this operation, the application SHOULD ensure that all registered service capabilities for that particular Capability Source are disabled.

### 6.2.6.1 Example: Deregister service Capability Source (Informative)

#### 6.2.6.1.1 Request

```
DELETE /exampleAPI/capabilitydiscovery/v1/te%3A%2B19585550100/capabilitySources/capsource001 HTTP/1.1
```

Host: example.com  
Accept: application/xml

### 6.2.6.1.2 Response

HTTP/1.1 204 No Content  
Date: Thu, 04 Jun 2012 02:51:59 GMT

## 6.3 Resource: Individual service capability data

The resource used is:

**http://{serverRoot}/capabilitydiscovery/{apiVersion}/{userId}/ownCapabilities/{capabilitySourceId}/[ResourceRelPath]**

This resource is used by a client to manage individual data relating to its Capability Source or a service capability. The precondition to use this resource is that the Capability Source has already been registered as described in 6.1.5.

### 6.3.1 Request URL variables

The following request URL variables are common for all HTTP commands:

Name	Description
serverRoot	Server base url: hostname+port+base path. Port and base path are OPTIONAL. Example: example.com/exampleAPI
apiVersion	Version of the API client wants to use. The value of this variable is defined in section 5.1.
userId	Identifier of the user on whose behalf the application acts Examples: tel:+19585550100, acr:pseudonym123
capabilityId	Identifier of the service capability Example: +g.3gpp.cs-voice
[ResourceRelPath]	Relative resource path for a Light-weight Resource, consisting of a relative path down to an element in the data structure. For more information about the applicable values (strings) for this variable, see 6.3.1.1.

See section 6 for a statement on the escaping of reserved characters in URL variables.

#### 6.3.1.1 Light-weight relative resource paths

The following table describes the type of Light-weight Resources that can be accessed by using this resource, applicable methods, and the link to a data structure that contains values (strings) for those relative resource paths.

Light-weight Resource type	Method supported	Description
Individual Capability Source data	GET, PUT, DELETE	Enables access to duration parameter (lifetime) for a particular Capability Source. See column [ResourceRelPath] for element "duration"

		in section 5.2.2.2 for possible values for the light-weight relative resource path.
Individual service capability data	GET, PUT, DELETE	Enables access to individual service capability data. See column [ResourceRelPath] for elements “serviceCapability” in section 5.2.2.2, and “status” in section 5.2.2.3 for possible values of the light-weight relative resource path.

## 6.3.2 Response Codes and Error Handling

For HTTP response codes, see [REST\_NetAPI\_Common].

For Policy Exception and Service Exception fault codes applicable to Capability Discovery, see section 7.

### 6.3.3 GET

This operation is used for retrieval of data for an individual own service capability or retrieval of duration parameter information for a particular Capability Source.

#### 6.3.3.1 Example: Retrieve an individual own service capability data (Informative)

##### 6.3.3.1.1 Request

```
GET /exampleAPI/capabilitydiscovery/v1/tel%3A%2B19585550100/capabilitySources/capsource003/%2Bg.3gpp.cs-voice
HTTP/1.1
Host: example.com
Accept: application/xml
```

##### 6.3.3.1.2 Response

```
HTTP/1.1 200 OK
Date: Thu, 04 Jun 2012 02:51:59 GMT
Content-Type: application/xml
Content-Length: nnnn

<?xml version="1.0" encoding="UTF-8"?>
<cd:serviceCapability xmlns:cd="urn:oma:xml:rest:netapi:capabilitydiscovery:1">
  <capabilityId>+g.3gpp.cs-voice</capabilityId>
  <status>Disabled</status>
</cd:serviceCapability>
```

### 6.3.4 PUT

This operation is used to register a new own service capability, update the status of a service capability, or update/refresh duration time for a Capability Source.

### 6.3.4.1 Example 1: Enable an individual own service capability (Informative)

#### 6.3.4.1.1 Request

```
PUT /exampleAPI/capabilitydiscovery/v1/tel%3A%2B19585550100/capabilitySources/capsource003/%2Bg.3gpp.cs-voice/status
HTTP/1.1
```

```
Host: example.com
Accept: application/xml
Content-Type: application/xml
Content-Length: nnnn
```

```
<?xml version="1.0" encoding="UTF-8"?>
<cd:status xmlns:cd="urn:oma:xml:rest:netapi:capabilitydiscovery:1">Enabled</cd:status>
```

#### 6.3.4.1.2 Response

```
HTTP/1.1 200 OK
Date: Thu, 04 Jun 2012 02:51:59 GMT
Content-Type: application/xml
Content-Length: nnnn
```

```
<?xml version="1.0" encoding="UTF-8"?>
<cd:status xmlns:cd="urn:oma:xml:rest:netapi:capabilitydiscovery:1">Enabled</cd:status>
```

### 6.3.4.2 Example 2: Create (register) an individual own service capability (Informative)

#### 6.3.4.2.1 Request

```
PUT /exampleAPI/capabilitydiscovery/v1/tel%3A%2B19585550100/capabilitySources/capsource003/%2Bg.3gpp.iari-
ref%3D%22urn%3Aurn-7%3A3gpp-application.ims.iari.rcse.sp%22 HTTP/1.1
```

```
Host: example.com
Accept: application/xml
Content-Type: application/xml
Content-Length: nnnn
```

```
<?xml version="1.0" encoding="UTF-8"?>
<cd:serviceCapability xmlns:cd="urn:oma:xml:rest:netapi:capabilitydiscovery:1">
  <capabilityId>+g.3gpp.iari-ref="urn%3Aurn-7%3A3gpp-application.ims.iari.rcse.sp"</capabilityId>
</cd:serviceCapability>
```

#### 6.3.4.2.2 Response

```
HTTP/1.1 201 Created
Date: Thu, 04 Jun 2012 02:51:59 GMT
Content-Type: application/xml
Content-Length: nnnn
```

```
<?xml version="1.0" encoding="UTF-8"?>
```

```
<cd:serviceCapability xmlns:cd="urn:oma:xml:rest:netapi:capabilitydiscovery:1">
  <capabilityId>+g.3gpp.iari-ref="urn%3Aurn-7%3A3gpp-application.ims.iari.rcse.sp"</capabilityId>
  <status>Disabled</status>
</cd:serviceCapability>
```

### 6.3.4.3 Example 3: Registration of an individual own service capability fails (Informative)

#### 6.3.4.3.1 Request

```
PUT /exampleAPI/capabilitydiscovery/v1/tel%3A%2B19585550100/capabilitySources/capsource003/%2Bg.3gpp.cs-video HTTP/1.1
Host: example.com
Accept: application/xml
Content-Type: application/xml
Content-Length: nnnn

<?xml version="1.0" encoding="UTF-8"?>
<cd:serviceCapability xmlns:cd="urn:oma:xml:rest:netapi:capabilitydiscovery:1">
  <capabilityId>+3gpp.cs-video</capabilityId>
</cd:serviceCapability>
```

#### 6.3.4.3.2 Response

```
HTTP/1.1 403 Forbidden
Content-Type: application/xml
Content-Length: nnnn
Date: Thu, 04 Jun 2012 02:51:59 GMT

<?xml version="1.0" encoding="UTF-8"?>
<common:requestError xmlns:common="urn:oma:xml:rest:netapi:common:1">
  <link rel="serviceCapability"
    href="http://example.com/exampleAPI/capabilitydiscovery/v1/tel%3A%2B19585550100/capabilitySources/capsource003/+3gpp.cs-video"/>
  <policyException>
    <messageId>POL1022</messageId>
    <text>Specified service capability, +3gpp.cs-video, is not supported</text>
  </policyException>
</common:requestError>
```

### 6.3.5 POST

Method not allowed by the resource. The returned HTTP error status is 405. The server should also include the ‘Allow: GET, PUT, DELETE’ field in the response as per section 14.7 of [RFC 2616].

### 6.3.6 DELETE

This operation is used for deregistration of an individual own service capability. To perform this operation, the service capability SHOULD be in status “Disabled”.

### 6.3.6.1 Example: Deregister an own service capability (Informative)

#### 6.3.6.1.1 Request

```
DELETE /exampleAPI/capabilitydiscovery/v1/tel%3A%2B19585550100/capabilitySources/capsource001/%2Bg.3gpp.cs-voice HTTP/1.1
Host: example.com
Accept: application/xml
```

#### 6.3.6.1.2 Response

```
HTTP/1.1 204 No Content
Date: Thu, 04 Jun 2012 02:51:59 GMT
```

## 6.4 Resource: Service capabilities for a contact

The resource used is:

**http://{serverRoot}/capabilitydiscovery/{apiVersion}/{userId}/contactCapabilities/{contactId}**

This resource is used for discovery (query) of service capabilities for a contact.

### 6.4.1 Request URL variables

The following request URL variables are common for all HTTP commands:

Name	Description
serverRoot	Server base url: hostname+port+base path. Port and base path are OPTIONAL. Example: example.com/exampleAPI
apiVersion	Version of the API client wants to use. The value of this variable is defined in section 5.1.
userId	Identifier of the user on whose behalf the application acts Examples: tel:+19585550100, acr:pseudonym123
contactId	Identifier of the contact Examples: tel:+19585550101

See section 6 for a statement on the escaping of reserved characters in URL variables.

### 6.4.2 Response Codes and Error Handling

For HTTP response codes, see [REST\_NetAPI\_Common].

For Policy Exception and Service Exception fault codes applicable to Capability Discovery, see section 7.

### 6.4.3 GET

This operation is used for retrieval (query) of service capabilities for a contact..

Supported parameters in the query string of the Request URL are:

Name	Type/Values	Optional	Description
capabilityFilter	xsd:string	Yes	Defines for which particular service capability the query is. For capabilityFilter value, any valid capability identifier can be used (e.g. feature tag), If a match is found, the response will include the capability Id, otherwise not.
userTypeFilter	xsd:string	Yes	Defines for which type of users the query is. (For example, if userTypeFilter=RCSe, it indicates request to check whether the specified contact is an RCSe user or not). Supported values for userTypeFilter are listed in the enumeration UserType (section 5.2.3.2). If a match is found, the response will include the user type the query is for, otherwise not

See section 6 for a statement on the escaping of reserved characters in URL.

### 6.4.3.1 Example 1: Retrieve service capabilities for a contact (Informative)

#### 6.4.3.1.1 Request

```
GET /exampleAPI/capabilitydiscovery/v1/tel%3A%2B19585550100/contactCapabilities/tel%3A%2B19585550101
HTTP/1.1
Host: example.com
Accept: application/xml
```

#### 6.4.3.1.2 Response

```
HTTP/1.1 200 OK
Date: Thu, 04 Jun 2012 02:51:59 GMT
Content-Type: application/xml
Content-Length: nnnn

<?xml version="1.0" encoding="UTF-8"?>
<cd:contactServiceCapabilities xmlns:cd="urn:oma:xml:rest:netapi:capabilitydiscovery:1">
  <serviceCapability>
    <capabilityId>+g.3gpp.cs-voice</capabilityId>
  </serviceCapability>
</resourceURL>http://exampleAPI/capabilitydiscovery/v1/tel%3A%2B19585550100/contactCapabilities/tel%3A%2B19585550101</resourceURL>
</cd:contactServiceCapabilities>
```

### 6.4.3.2 Example 2: Check whether a contact has a specific service capability (Informative)

#### 6.4.3.2.1 Request

```
GET
/exampleAPI/capabilitydiscovery/v1/tel%3A%2B19585550100/contactCapabilities/tel%3A%2B19585550101?capabilityFilter=%2Bg.3gpp.cs-voice HTTP/1.1
```

Host: example.com  
Accept: application/xml

#### 6.4.3.2.2 Response

```
HTTP/1.1 200 OK
Date: Thu, 04 Jun 2012 02:51:59 GMT
Content-Type: application/xml
Content-Length: nnnn

<?xml version="1.0" encoding="UTF-8"?>
<cd:contactServiceCapabilities xmlns:cd="urn:oma:xml:rest:netapi:capabilitydiscovery:1">
  <serviceCapability>
    <capabilityId>+g.3gpp.cs-voice</capabilityId>
  </serviceCapability>
  <resourceURL>http://exampleAPI/capabilitydiscovery/v1/tel%3A%2B19585550100/contactCapabilities/tel%3A%2B19585550101</resourceURL>
</cd:contactServiceCapabilities>
```

#### 6.4.3.3 Example 3: Check whether a contact is an RCSe user or not, response positive (Informative)

##### 6.4.3.3.1 Request

```
GET /exampleAPI/capabilitydiscovery/v1/tel%3A%2B19585550100/contactCapabilities/tel%3A%2B19585550101?userTypeFilter=RCSe
HTTP/1.1
Host: example.com
Accept: application/xml
```

##### 6.4.3.3.2 Response

```
HTTP/1.1 200 OK
Date: Thu, 04 Jun 2012 02:51:59 GMT
Content-Type: application/xml
Content-Length: nnnn

<?xml version="1.0" encoding="UTF-8"?>
<cd:contactServiceCapabilities xmlns:cd="urn:oma:xml:rest:netapi:capabilitydiscovery:1">
  <userType>RCSe</userType >
  <resourceURL>http://exampleAPI/capabilitydiscovery/v1/tel%3A%2B19585550100/contactCapabilities/tel%3A%2B19585550101</resourceURL>
</cd:contactServiceCapabilities>
```

### 6.4.3.4 Example 4: Check whether a contact is an RCSe user or not, response negative (Informative)

#### 6.4.3.4.1 Request

```
GET /exampleAPI/capabilitydiscovery/v1/tel%3A%2B19585550100/contactCapabilities/tel%3A%2B19585550109?userTypeFilter=RCS
HTTP/1.1
Host: example.com
Accept: application/xml
```

#### 6.4.3.4.2 Response

```
HTTP/1.1 200 OK
Date: Thu, 04 Jun 2012 02:51:59 GMT
Content-Type: application/xml
Content-Length: nnnn

<?xml version="1.0" encoding="UTF-8"?>
<cd:contactServiceCapabilities xmlns:cd="urn:oma:xml:rest:netapi:capabilitydiscovery:1">
  <resourceURL>http://exampleAPI/capabilitydiscovery/v1/tel%3A%2B19585550100/contactCapabilities/tel%3A%2B19585550109</resourceURL>
</cd:contactServiceCapabilities>
```

### 6.4.3.5 Retrieving service capabilities for a contact fails (Informative)

#### 6.4.3.5.1 Request

```
GET /exampleAPI/capabilitydiscovery/v1/tel%3A%2B19585550100/contactCapabilities/tel%3A%2B19585550101 HTTP/1.1
Host: example.com
Accept: application/xml
```

#### 6.4.3.5.2 Response

```
HTTP/1.1 403 Forbidden
Date: Thu, 04 Jun 2012 02:51:59 GMT
Content-Type: application/xml
Content-Length: nnnn

<?xml version="1.0" encoding="UTF-8"?>
<common:requestError xmlns:common="urn:oma:xml:rest:netapi:common:1">
  <link rel="contactServiceCapabilities"
    href="http://example.com/exampleAPI/capabilitydiscovery/v1/tel%3A%2B19585550100/contactCapabilities/tel%3A%2B19585550101"/>
  <policyException>
    <messageId>POL2005</messageId>
    <text>Maximum number of requests for a given time period is exceeded</text>
  </policyException>
</common:requestError>
```

#### **6.4.4 PUT**

Method not allowed by the resource. The returned HTTP error status is 405. The server should also include the 'Allow:GET' field in the response as per section 14.7 of [RFC 2616].

#### **6.4.5 POST**

Method not allowed by the resource. The returned HTTP error status is 405. The server should also include the 'Allow:GET' field in the response as per section 14.7 of [RFC 2616].

#### **6.4.6 DELETE**

Method not allowed by the resource. The returned HTTP error status is 405. The server should also include the 'Allow:GET' field in the response as per section 14.7 of [RFC 2616].

## 7. Fault definitions

### 7.1 Service Exceptions

For common Service Exceptions refer to [REST\_NetAPI\_Common].

The following additional Service Exception codes are defined for the RESTful Capability Discovery API.

#### 7.1.1 SVC1004: Capability Source does not exist

Name	Description
MessageID	SVC1004
Text	Specified Capability Source, %1, is not defined.
Variables	%1 - Capability Source Id
HTTP status code(s)	404 Not found

### 7.2 Policy Exceptions

For common Policy Exceptions refer to [REST\_NetAPI\_Common].

The following additional Policy Exception codes are defined for the RESTful Capability Discovery API.

#### 7.2.1 POL1021: Maximum number of Capability Sources exceeded

Name	Description
MessageID	POL1021
Text	Maximum number of registered Capability Sources is exceeded.
Variables	None
HTTP status code(s)	403 Forbidden

#### 7.2.2 POL1022: Service capability not supported

Name	Description
MessageID	POL1022
Text	Specified service capability, %1, is not supported.
Variables	%1 - service capability Id
HTTP status code(s)	403 Forbidden

## Appendix A. Change History

(Informative)

### A.1 Approved Version History

Reference	Date	Description
n/a	n/a	No prior version –or- No previous version within OMA

### A.2 Draft/Candidate Version 1.0 History

Document Identifier	Date	Sections	Description
Draft Version: REST_NetAPI_CapabilityDiscovery-V1_0	13 Mar 2012	all	Initial baseline. Incorporates input to committee: OMA-ARC-2012-0058- INP_BaselineREST_NetAPI_CapabilityDiscoveryTS
	25 Jun 2012	4, 5, 6, 7, Appendix G	Incorporated: OMA-ARC-REST-CapDis-2012-0001-CR_Resources and Data Structures
	16 Jul 2012	2, 4, 5, 6, Appendix C	Incorporated CRs: OMA-ARC-REST-CapDis-2012-0003R02-CR_TS_updates_for_section_6 OMA-ARC-REST-CapDis-2012-0006R02-CR_TS_updates_for_section_5, OMA-ARC-REST-CapDis-2012-0009R01-CR_TS_removing_form_urlencoded_blueprint
	10 Sep 2012	3.2, 5.1, 5.2, 5.3, 6.1, 6.2	Incorporated CR: OMA-ARC-REST-CapDis-2012-0014R02-CR_CapDis_TS_adding_support_for_multiple_devices
	21 Sep 2012	3, 4, 5, 6, Appendix B, F, G	Incorporated CRs: OMA-ARC-REST-CapDis-2012-0004R02-CR_TS_input_for_Appendix_B OMA-ARC-REST-CapDis-2012-0015R02-CR_TS_adding_light_weight_resources
	31 Oct 2012	Many	Incorporated CR: OMA-ARC-REST-CapDis-2012-0018-CR_TS_CONRR_fixing_editorial_comments
	22 Nov 2012	Many	Incorporated CRs: OMA-ARC-REST-CapDis-2012-0021R01-CR_TS_CONRR_A016_SVC_and_POL_exceptions, OMA-ARC-REST-CapDis-2012-0022R01-CR_TS_CONRR_A014_XML_examples_for_error_responses, OMA-ARC-REST-CapDis-2012-0023R02-CR_TS_CONRR_resolving_Editor_Notes, OMA-ARC-REST-CapDis-2012-0024R01-CR_Appendix_D_with_JSON_examples, OMA-ARC-REST-CapDis-2012-0027-CR_modifying_sequence_diagrams_for_Capability_Discovery, OMA-ARC-REST-CapDis-2012-0028-CR_TS_removing_references_to_Notification_Channel, OMA-ARC-REST-CapDis-2012-0029-CR_TS_CONRR_A011_resolution
	28 Nov 2012		Incorporated CRs: OMA-ARC-REST-CapDis-2012-0031-CR_TS_CONRR_A009_change_string_to_token OMA-ARC-REST-CapDis-2012-0033-CR_implementing_blueprint_changes_for_authorization Small editorial changes such as uppercase/lowercase and grammar.
	Candidate Version: REST_NetAPI_CapabilityDiscovery-V1_0	11 Dec 2012	n/a

Document Identifier	Date	Sections	Description
Draft Version: REST_NetAPI_CapabilityDiscovery- V1_0	22 Feb 2013	Appendix H	Status changed to Draft. Incorporated CR: OMA-ARC-REST-NetAPI-2013-0020R01- CR_Feature_Tag_Mapping_Table Editorial change
Candidate Version: REST_NetAPI_CapabilityDiscovery- V1_0	05 Mar 2013	n/a	Status changed to Candidate by TP: Ref# OMA-TP-2013-0080- INP_REST_NetAPI_CapabilityDiscovery_V1.0_ERP_for_Candidate _re_approval

## Appendix B. Static Conformance Requirements (Normative)

The notation used in this appendix is specified in [SCRRULES].

### B.1 SCR for REST.CapDis Server

Item	Function	Reference	Requirement
REST-CAPDIS-SUPPORT-S-001-M	Support for the RESTful Capability Discovery API	<b>Error! Reference source not found., 6</b>	
REST-CAPDIS-SUPPORT-S-002-M	Support for the XML request & response format	6	
REST-CAPDIS-SUPPORT-S-003-M	Support for the JSON request & response format	6	

#### B.1.1 SCR for REST.CapDis.Own.CapabilitySources Server

Item	Function	Reference	Requirement
REST-CAPDIS-OWN-CAPSRC-S-001-M	Support for creation and retrieval of own Capability Source data	6.1	
REST-CAPDIS-OWN-CAPSRC-S-002-M	Retrieve own service capabilities from all Capability Sources - GET	6.1.3	
REST-CAPDIS-OWN-CAPSRC-S-003-M	Create (register) Capability Source data – POST (XML or JSON)	6.1.5	

#### B.1.2 SCR for REST.CapDis.Own.Single.CapabilitySource Server

Item	Function	Reference	Requirement
REST-CAPDIS-OWN-CAPS-S-001-M	Support for management of own service capabilities data from an individual Capability Source	6.2	
REST-CAPDIS-OWN-CAPS-S-002-M	Retrieve own service capabilities from an individual Capability Source - GET	6.2.3	
REST-CAPDIS-OWN-CAPS-S-003-M	Update (e.g. add (register) / remove (deregister), enable/disable) own service capabilities from an individual Capability Source – PUT (XML or JSON)	6.2.4	
REST-CAPDIS-OWN-CAPS-S-004-M	Deregister all own service capabilities for an individual Capability Source - DELETE	6.2.6	

### B.1.3 SCR for REST.CapDis.Own.Individual.Capability Server

Item	Function	Reference	Requirement
REST-CAPDIS-OWN-IND-CAP-S-001-O	Support for management of an individual own service capability data	6.3	REST-CAPDIS-OWN-OWN-CAP-S-003-O, REST-CAPDIS-OWN-IND-CAP-S-004-O
REST-CAPDIS-OWN-IND-CAP-S-002-O	Retrieve data of an individual own service capability - GET	6.3.3	
REST-CAPDIS-OWN-IND-CAP-S-003-O	Register or update status (enable/disable) for individual own service capability – PUT (XML or JSON)	6.3.4	
REST-CAPDIS-OWN-IND-CAP-S-004-O	Deregister an individual own service capability - DELETE	6.3.6	

### B.1.4 SCR for REST.CapDis.Contact.Capabilities Server

Item	Function	Reference	Requirement
REST-CAPDIS-CONTACT-CAPS-S-001-M	Support for capability discovery for a contact	6.4	
REST-CAPDIS-CONTACT-CAPS-S-002-M	Discover (retrieve) service capabilities for a specified contact - GET	6.4.3	
REST-CAPDIS-CONTACT-CAPS-S-003-O	Check whether a contact has a certain service capability - GET	6.4.3	
REST-CAPDIS-CONTACT-CAPS-S-004-M	Discover whether a contact belongs to a specified type(s) of users - GET	6.4.3	

## Appendix C. Application/x-www-form-urlencoded Request Format for POST Operations (Normative)

This specification does not define any API request based on application/x-www-form-urlencoded MIME type.

## Appendix D. JSON examples (Informative)

JSON (JavaScript Object Notation) is a light-weight, text-based, language-independent data interchange format. It provides a simple means to represent basic name-value pairs, arrays and objects. JSON is relatively trivial to parse and evaluate using standard JavaScript libraries, and hence is suited for REST invocations from browsers or other processors with JavaScript engines. Further information on JSON can be found at [RFC 4627].

The following examples show the request and response for various operations using the JSON data format. The examples follow the XML to JSON serialization rules in [REST\_NetAPI\_Common]. A JSON response can be obtained by using the content type negotiation mechanism specified in [REST\_NetAPI\_Common].

For full details on the operations themselves please refer to the section number indicated.

### D.1 Retrieve a list with status of all own service capabilities (section 6.1.3.1)

Request:

```
GET /exampleAPI/capabilitydiscovery/v1/tel%3A%2B19585550100/capabilitySources HTTP/1.1
Host: example.com
Accept: application/json
```

Response:

```
HTTP/1.1 200 OK
Date: Thu, 04 Jun 2012 02:51:59 GMT
Content-Type: application/json
Content-Length: nnnn

{"capabilitySourceList": {
  "capabilitySource": [
    {
      "clientCorrelator": "123",
      "resourceURL": "http://exampleAPI/capabilitydiscovery/v1/tel%3A%2B19585550100/capabilitySources/capsource001",
      "serviceCapability": {
        "capabilityId": "+g.3gpp.iari-ref=\urn%3Aurn-7%3A3gpp-application.ims.iari.rcse.im\"",
        "status": "Disabled"
      }
    },
    {
      "clientCorrelator": "1234",
      "resourceURL": "http://exampleAPI/capabilitydiscovery/v1/tel%3A%2B19585550100/capabilitySources/capsource002",
      "serviceCapability": [
        {
          "capabilityId": "+g.3gpp.iari-ref=\urn%3Aurn-7%3A3gpp-application.ims.gsma-is\"",
          "status": "Enabled"
        },
        {
          "capabilityId": "+g.3gpp.iari-ref=\urn%3Aurn-7%3A3gpp-application.ims.iari.rcse.ft\"",
          "status": "Disabled"
        }
      ]
    }
  ]
}
```

```

},
"resourceURL": "http://exampleAPI/capabilitydiscovery/v1/tel%3A%2B19585550100/capabilitySources"
}}

```

## D.2 Retrieve a list with status of all own service capabilities using a filter (section 6.1.3.2)

Request:

```

GET /exampleAPI/capabilitydiscovery/v1/tel%3A%2B19585550100/capabilitySources?statusFilter="Enabled" HTTP/1.1
Host: example.com
Accept: application/json

```

Response:

```

HTTP/1.1 200 OK
Date: Thu, 04 Jun 2012 02:51:59 GMT
Content-Type: application/json
Content-Length: nnnn

{"capabilitySourceList": {
  "capabilitySource": {
    "clientCorrelator": "1234",
    "resourceURL": "http://exampleAPI/capabilitydiscovery/v1/tel%3A%2B19585550100/capabilitySources/capsource002",
    "serviceCapability": {
      "capabilityId": "+g.3gpp.iari-ref=\urn%3Aurn-7%3A3gpp-application.ims.gsma-isl",
      "status": "Enabled"
    }
  }
},
"resourceURL": "http://exampleAPI/capabilitydiscovery/v1/tel%3A%2B19585550100/capabilitySources"
}}

```

## D.3 Create a new service Capability Source using 'tel' URI, response with a copy of created resource (section 6.1.5.1)

Request:

```

POST /exampleAPI/capabilitydiscovery/v1/tel%3A%2B19585550100/capabilitySources HTTP/1.1
Host: example.com
Accept: application/json
Content-Type: application/json
Content-Length: nnnn

{"capabilitySource": {
  "clientCorrelator": "12345",
  "serviceCapability": {"capabilityId": "+g.3gpp.cs-voice"}
}}

```

Response:

```
HTTP/1.1 201 Created
Location: http://exampleAPI/capabilitydiscovery/v1/tel%3A%2B19585550100/capabilitySources/capsource003 HTTP/1.1
Date: Thu, 04 Jun 2012 02:51:59 GMT
Content-Type: application/json
Content-Length: nnnn
```

```
{"capabilitySource": {
  "clientCorrelator": "12345",
  "resourceURL": "http://exampleAPI/capabilitydiscovery/v1/tel%3A%2B19585550100/capabilitySources/capsource003",
  "serviceCapability": {
    "capabilityId": "+g.3gpp.cs-voice",
    "status": "Disabled"
  }
}}
```

## D.4 Create a new service Capability Source using 'acr' URI, response with a copy of created resource (section 6.1.5.2)

Request:

```
POST /exampleAPI/capabilitydiscovery/v1/acr%3A%2B123/capabilitySources HTTP/1.1
Host: example.com
Accept: application/json
Content-Type: application/json
Content-Length: nnnn
```

```
{"capabilitySource": {
  "clientCorrelator": "12345",
  "serviceCapability": {"capabilityId": "+g.3gpp.cs-voice"}
}}
```

Response:

```
HTTP/1.1 201 Created
Location: http://exampleAPI/capabilitydiscovery/v1/acr%3A%2B123/capabilitySources/capsource003 HTTP/1.1
Date: Thu, 04 Jun 2012 02:51:59 GMT
Content-Type: application/json
Content-Length: nnnn
```

```
{"capabilitySource": {
  "clientCorrelator": "12345",
  "resourceURL": "http://exampleAPI/capabilitydiscovery/v1/acr%3A%2B123/capabilitySources/capsource003",
  "serviceCapability": {
    "capabilityId": "+g.3gpp.cs-voice",
    "status": "Disabled"
  }
}}
```

## D.5 Create a new service Capability Source, response with a location of created resource (section 6.1.5.3)

Request:

```
POST /exampleAPI/capabilitydiscovery/v1/tel%3A%2B19585550100/capabilitySources HTTP/1.1
Host: example.com
Accept: application/json
Content-Type: application/json
Content-Length: nnnn

{"capabilitySource": {
  "clientCorrelator": "12345",
  "serviceCapability": {"capabilityId": "+g.3gpp.cs-voice"}
}}
```

Response:

```
HTTP/1.1 201 Created
Location: http://exampleAPI/capabilitydiscovery/v1/tel%3A%2B19585550100/capabilitySources/capsource004 HTTP/1.1
Date: Thu, 04 Jun 2012 02:51:59 GMT
Content-Type: application/json
Content-Length: nnnn

{"resourceReference": {"resourceURL":
"http://example.com/exampleAPI/capabilitydiscovery/v1/tel%3A%2B19585550100/capabilitySources/capsource004"}}
```

## D.6 Creating a new Capability Source fails (section 6.1.5.4)

Request:

```
POST /exampleAPI/capabilitydiscovery/v1/tel%3A%2B19585550100/capabilitySources HTTP/1.1
Host: example.com
Accept: application/json
Content-Type: application/json
Content-Length: nnnn

{"capabilitySource": {
  "clientCorrelator": "12345",
  "serviceCapability": [
    {"capabilityId": "+g.3gpp.cs-voice"},
    {"capabilityId": "+g.3gpp.iari-ref=\urn%3Aurn-7%3A3gpp-application.ims.iari.rcse.im\""}
  ]
}}
```

Response:

```
HTTP/1.1 403 Forbidden
Date: Thu, 04 Jun 2012 02:51:59 GMT
Content-Type: application/json
Content-Length: nnnn
```

```
{
  "requestError": {
    "link": {
      "href": "http://example.com/exampleAPI/capabilitydiscovery/v1/tel%3A%2B19585550100/capabilitySources",
      "rel": "CapabilitySourceList"
    },
    "policyException": {
      "messageId": "POL1021",
      "text": "Maximum number of registered Capability Sources is exceeded"
    }
  }
}
```

## D.7 Retrieve service capabilities registered for a particular Capability Source (section 6.2.3.1)

Request:

```
GET /exampleAPI/capabilitydiscovery/v1/tel%3A%2B19585550100/capabilitySources/capsource001 HTTP/1.1
Host: example.com
Accept: application/json
```

Response:

```
HTTP/1.1 200 OK
Date: Thu, 04 Jun 2012 02:51:59 GMT
Content-Type: application/json
Content-Length: nnnn

{"capabilitySource": {
  "clientCorrelator": "123",
  "resourceURL": "http://exampleAPI/capabilitydiscovery/v1/tel%3A%2B19585550100/capabilitySources/capsource001",
  "serviceCapability": {
    "capabilityId": "+g3gpp.iari-ref=\urn%3Aurn-7%3A3gpp-application.ims.iari.rcse.im\"",
    "status": "Disabled"
  }
}}
```

## D.8 Retrieving service capabilities for non-existent Capability Source (section 6.2.3.2)

Request:

```
GET /exampleAPI/capabilitydiscovery/v1/tel%3A%2B19585550100/capabilitySources/capsource099 HTTP/1.1
Host: example.com
Accept: application/json
```

Response:

```
HTTP/1.1 404 Not Found
Content-Type: application/json
```

```
Content-Length: nnnn
Date: Thu, 04 Jun 2012 02:51:59 GMT

{"requestError": {
  "link": {
    "href": "http://example.com/exampleAPI/capabilitydiscovery/v1/tel%3A%2B19585550100/capabilitySources/capsource099",
    "rel": "capabilitySource"
  },
  "serviceException": {
    "messageId": "SVC1004",
    "text": "Specified Capability Source, capsources099, is not defined"
  }
}}
```

## D.9 Enable service capabilities for a particular Capability Source (section 6.2.4.1)

### Request:

```
PUT /exampleAPI/capabilitydiscovery/v1/tel%3A%2B19585550100/capabilitySources/capsource001 HTTP/1.1
Host: example.com
Accept: application/json
Content-Type: application/json
Content-Length: nnnn

{"capabilitySource": {
  "clientCorrelator": "123",
  "resourceURL": "http://exampleAPI/capabilitydiscovery/v1/tel%3A%2B19585550100/capabilitySources/capsource001",
  "serviceCapability": {
    "capabilityId": "+g3gpp.iari-ref=\urn%3Aurn-7%3A3gpp-application.ims.iari.rcse.im\"",
    "status": "Enabled"
  }
}}
```

### Response:

```
HTTP/1.1 200 OK
Date: Thu, 04 Jun 2012 02:51:59 GMT
Content-Type: application/json
Content-Length: nnnn

{"capabilitySource": {
  "clientCorrelator": "123",
  "resourceURL": "http://exampleAPI/capabilitydiscovery/v1/tel%3A%2B19585550100/capabilitySources/capsource001",
  "serviceCapability": {
    "capabilityId": "+g3gpp.iari-ref=\urn%3Aurn-7%3A3gpp-application.ims.iari.rcse.im\"",
    "status": "Enabled"
  }
}}
```

## D.10 Create (register) a new service capability for a particular Capability Source (section 6.2.4.2)

Request:

```
PUT /exampleAPI/capabilitydiscovery/v1/tel%3A%2B19585550100/capabilitySources/capsource001 HTTP/1.1
Host: example.com
Accept: application/json
Content-Type: application/json
Content-Length: nnnn

{"capabilitySource": {
  "clientCorrelator": "123",
  "resourceURL": "http://exampleAPI/capabilitydiscovery/v1/tel%3A%2B19585550100/capabilitySources/capsource001",
  "serviceCapability": [
    {
      "capabilityId": "+g3gpp.iari-ref=\urn%3Aurn-7%3A3gpp-application.ims.iari.rcse.im\"",
      "status": "Enabled"
    },
    {"capabilityId": "+g.3gpp.iari-ref=\urn%3Aurn-7%3A3gpp-application.ims.iari.rcse.sp\"",
  ]
}}
```

Response:

```
HTTP/1.1 200 OK
Date: Thu, 04 Jun 2012 02:51:59 GMT
Content-Type: application/json
Content-Length: nnnn

{"capabilitySource": {
  "clientCorrelator": "123",
  "resourceURL": "http://exampleAPI/capabilitydiscovery/v1/tel%3A%2B19585550100/capabilitySources/capsource001",
  "serviceCapability": [
    {
      "capabilityId": "+g3gpp.iari-ref=\urn%3Aurn-7%3A3gpp-application.ims.iari.rcse.im\"",
      "status": "Enabled"
    },
    {
      "capabilityId": "+g.3gpp.iari-ref=\urn%3Aurn-7%3A3gpp-application.ims.iari.rcse.sp\"",
      "status": "Disabled"
    }
  ]
}}
```

## D.11 Deregister service Capability Source (section 6.2.6.1)

Request:

```
DELETE /exampleAPI/capabilitydiscovery/v1/tel%3A%2B19585550100/capabilitySources/capsource001 HTTP/1.1
Host: example.com
Accept: application/json
```

Response:

```
HTTP/1.1 204 No Content
Date: Thu, 04 Jun 2012 02:51:59 GMT
```

## D.12 Retrieve an individual own service capability data (section 6.3.3.1)

Request:

```
GET /exampleAPI/capabilitydiscovery/v1/tel%3A%2B19585550100/capabilitySources/capsource003/%2Bg.3gpp.cs-voice
HTTP/1.1
Host: example.com
Accept: application/json
```

Response:

```
HTTP/1.1 200 OK
Date: Thu, 04 Jun 2012 02:51:59 GMT
Content-Type: application/json
Content-Length: nnnn

{"serviceCapability": {
  "capabilityId": "+g.3gpp.cs-voice",
  "status": "Disabled"
}}
```

## D.13 Enable an individual own service capability (section 6.3.4.1)

Request:

```
PUT /exampleAPI/capabilitydiscovery/v1/tel%3A%2B19585550100/capabilitySources/capsource003/%2Bg.3gpp.cs-voice/status HTTP/1.1
Host: example.com
Accept: application/json
Content-Type: application/json
Content-Length: nnnn

{"status": "Enabled"}
```

Response:

```
HTTP/1.1 200 OK
Date: Thu, 04 Jun 2012 02:51:59 GMT
Content-Type: application/json
Content-Length: nnnn

{"status": "Enabled"}
```

## D.14 Create (register) an individual own service capability (section 6.3.4.2)

Request:

```
PUT /exampleAPI/capabilitydiscovery/v1/tel%3A%2B19585550100/capabilitySources/capsource003/%2Bg.3gpp.iari-ref%3D%22urn%3Aurn-7%3A3gpp-application.ims.iari.rcse.sp%22 HTTP/1.1
Host: example.com
Accept: application/json
Content-Type: application/json
Content-Length: nnnn

{"serviceCapability": {"capabilityId": "+g.3gpp.iari-ref=\\"urn%3Aurn-7%3A3gpp-application.ims.iari.rcse.sp\\"}}
```

Response:

```
HTTP/1.1 201 Created
Date: Thu, 04 Jun 2012 02:51:59 GMT
Content-Type: application/json
Content-Length: nnnn

{"serviceCapability": {
  "capabilityId": "+g.3gpp.iari-ref=\\"urn%3Aurn-7%3A3gpp-application.ims.iari.rcse.sp\\" ,
  "status": "Disabled"
}}
```

## D.15 Registration of an individual own service capability fails (section 6.3.4.3)

Request:

```
PUT /exampleAPI/capabilitydiscovery/v1/tel%3A%2B19585550100/capabilitySources/capsource003/%2Bg.3gpp.cs-video HTTP/1.1
Host: example.com
Accept: application/json
Content-Type: application/json
Content-Length: nnnn

{"serviceCapability": {"capabilityId": "+3gpp.cs-video"}}
```

Response:

```
HTTP/1.1 403 Forbidden
Content-Type: application/json
Content-Length: nnnn
Date: Thu, 04 Jun 2012 02:51:59 GMT

{"requestError": {
  "link": {
    "href": "http://example.com/exampleAPI/capabilitydiscovery/v1/tel%3A%2B19585550100/capabilitySources/capsource003/+3gpp.cs-video",
    "rel": "serviceCapability"
  },
}
```

```
"policyException": {  
  "messageId": "POL1022",  
  "text": "Specified service capability, +3gpp.cs-video, is not supported"  
}  
}}
```

## D.16 Deregister an own service capability (section 6.3.6.1)

Request:

```
DELETE /exampleAPI/capabilitydiscovery/v1/tel%3A%2B19585550100/capabilitySources/capsource001/%2Bg.3gpp.cs-voice HTTP/1.1  
Host: example.com  
Accept: application/json
```

Response:

```
HTTP/1.1 204 No Content  
Date: Thu, 04 Jun 2012 02:51:59 GMT
```

## D.17 Retrieve service capabilities for a contact (section 6.4.3.1)

Request:

```
GET /exampleAPI/capabilitydiscovery/v1/tel%3A%2B19585550100/contactCapabilities/tel%3A%2B19585550101  
HTTP/1.1  
Host: example.com  
Accept: application/json
```

Response:

```
HTTP/1.1 200 OK  
Date: Thu, 04 Jun 2012 02:51:59 GMT  
Content-Type: application/json  
Content-Length: nnnn  
  
{"contactServiceCapabilities": {  
  "resourceURL": "http://exampleAPI/capabilitydiscovery/v1/tel%3A%2B19585550100/contactCapabilities/tel%3A%2B19585550101",  
  "serviceCapability": {"capabilityId": "+g.3gpp.cs-voice"}  
}}
```

## D.18 Check whether a contact has a specific service capability (section 6.4.3.2)

Request:

```
GET  
/exampleAPI/capabilitydiscovery/v1/tel%3A%2B19585550100/contactCapabilities/tel%3A%2B19585550101?capabilityFilter=%2Bg.3gpp.cs-
```

```
voice HTTP/1.1
Host: example.com
Accept: application/json
```

**Response:**

```
HTTP/1.1 200 OK
Date: Thu, 04 Jun 2012 02:51:59 GMT
Content-Type: application/json
Content-Length: nnnn

{"contactServiceCapabilities": {
  "resourceURL": "http://exampleAPI/capabilitydiscovery/v1/tel%3A%2B19585550100/contactCapabilities/tel%3A%2B19585550101",
  "serviceCapability": {"capabilityId": "+g.3gpp.cs-voice"}
}}
```

## D.19 Check whether a contact is an RCSe user or not, response positive (section 6.4.3.3)

**Request:**

```
GET /exampleAPI/capabilitydiscovery/v1/tel%3A%2B19585550100/contactCapabilities/tel%3A%2B19585550101?userTypeFilter=RCSe
HTTP/1.1
Host: example.com
Accept: application/json
```

**Response:**

```
HTTP/1.1 200 OK
Date: Thu, 04 Jun 2012 02:51:59 GMT
Content-Type: application/json
Content-Length: nnnn

{"contactServiceCapabilities": {
  "resourceURL": "http://exampleAPI/capabilitydiscovery/v1/tel%3A%2B19585550100/contactCapabilities/tel%3A%2B19585550101",
  "userType": "RCSe"
}}
```

## D.20 Check whether a contact is an RCSe user or not, response negative (section 6.4.3.4)

**Request:**

```
GET /exampleAPI/capabilitydiscovery/v1/tel%3A%2B19585550100/contactCapabilities/tel%3A%2B19585550109?userTypeFilter=RCS
HTTP/1.1
Host: example.com
Accept: application/json
```

**Response:**

```
HTTP/1.1 200 OK
Date: Thu, 04 Jun 2012 02:51:59 GMT
Content-Type: application/json
Content-Length: nnnn
```

```
{"contactServiceCapabilities": {"resourceURL":
"http://exampleAPI/capabilitydiscovery/v1/tel%3A%2B19585550100/contactCapabilities/tel%3A%2B19585550109"}}
```

## D.21 Retrieving service capabilities for a contact fails (section 6.4.3.5)

Request:

```
GET /exampleAPI/capabilitydiscovery/v1/tel%3A%2B19585550100/contactCapabilities/tel%3A%2B19585550101 HTTP/1.1
Host: example.com
Accept: application/json
```

Response:

```
HTTP/1.1 403 Forbidden
Date: Thu, 04 Jun 2012 02:51:59 GMT
Content-Type: application/json
Content-Length: nnnn
```

```
{"requestError": {
  "link": {
    "href":
"http://example.com/exampleAPI/capabilitydiscovery/v1/tel%3A%2B19585550100/contactCapabilities/tel%3A%2B19585550101",
    "rel": "contactServiceCapabilities"
  },
  "policyException": {
    "messageId": "POL2005",
    "text": "Maximum number of requests for a given time period is exceeded"
  }
}}
```

## Appendix E. Operations mapping to a pre-existing baseline specification (Informative)

As this specification does not have a baseline specification, this appendix is empty.

## Appendix F. Light-weight resources (Informative)

The following table lists all Capability Discovery data structure elements that can be accessed individually as light-weight resources. For each light-weight resource, the following information is provided: corresponding root element name, root element type and [ResourceRelPath] string.

Type of light-weight resources (and references to data structures)	Element/attribute that can be accessed as light-weight resource	Root element name for the light-weight resource	Root element type for the light-weight resource	[ResourceRelPath] string that needs to be appended to the corresponding heavy-weight resource URL
Capability Source information (5.2.2.2)	duration	duration	xsd:int	duration
Individual service capability information (5.2.2.2, and 5.2.2.3)	serviceCapability	serviceCapability	ServiceCapability	{capabilityId}
	status	status	CapabilityStatus	{capabilityId}/status

Note: When appending [ResourceRelPath] string to its Heavy-weight Resource URL, variable within curly brackets “{}” such as: {capabilityId} has to be replaced with its real value.

## Appendix G. Authorization aspects (Normative)

This appendix specifies how to use the RESTful Capability Discovery API in combination with some authorization frameworks.

### G.1 Use with OMA Authorization Framework for Network APIs

The RESTful Capability Discovery API MAY support the authorization framework defined in [Autho4API\_10].

A RESTful Capability Discovery API supporting [Autho4API\_10]:

- SHALL conform to section D.1 of [REST\_NetAPI\_Common];
- SHALL conform to this section G.1.

#### G.1.1 Scope values

##### G.1.1.1 Definitions

In compliance with [Autho4API\_10], an authorization server serving clients requests for getting authorized access to the resources exposed by the RESTful Capability Discovery API:

- SHALL support the scope values defined in the table below;
- MAY support scope values not defined in this specification.

Scope value	Description	For one-time access token
oma_rest_capabilitydiscovery.all_{apiVersion}	Provide access to all defined operations on the resources in this version of the API. The {apiVersion} part of this identifier SHALL have the same value as the “apiVersion” URL variable which is defined in section 5.1. This scope value is the union of the other scope values listed in next rows of this table.	No
oma_rest_capabilitydiscovery_own	Provide access to all operations defined for management of own service capabilities.	No
oma_rest_capabilitydiscovery_contact	Provide access to all operations defined for checking of service capabilities for a contact.	No

**Table 1: Scope values for RESTful Capability Discovery API**

##### G.1.1.2 Downscoping

In the case where the client requests authorization for “oma\_rest\_capabilitydiscovery.all\_{apiVersion}” scope, the authorization server and/or resource owner MAY restrict the granted scope to some of the following scope values:

- “oma\_rest\_capabilitydiscovery\_own”
- “oma\_rest\_capabilitydiscovery\_contact”

### G.1.1.3 Mapping with resources and methods

Tables in this section specify how the scope values defined in section G.1.1.1 for the RESTful Capability Discovery API map to the REST resources and methods of this API. In these tables, the root “oma\_rest\_capabilitydiscovery.” of scope values is omitted for readability reasons

Resource	URL Base URL: http://{serverRoot}/capabilitydiscovery/{apiVersion}	Section reference	HTTP verbs			
			GET	PUT	POST	DELETE
Service Capability Sources	/ {userId}/capabilitySources	6.1	all_{apiVersion}, or own	all_{apiVersion}, or own	all_{apiVersion}, or own	all_{apiVersion}, or own
Individual service Capability Source	/ {userId}/capabilitySources/{capabilitySourceId}	6.3	all_{apiVersion}, or own	all_{apiVersion}, or own	n/a	all_{apiVersion}, or own
Individual service capability data	/ {userId}/capabilitySources/{capabilitySourceId}/[ResourceRelPath]	6.3	all_{apiVersion}, or own	all_{apiVersion}, or own		all_{apiVersion}, or own

**Table 2: Required scope values for: Management of own service capabilities**

Resource	URL Base URL: http://{serverRoot}/capabilitydiscovery/{apiVersion}	Section reference	HTTP verbs			
			GET	PUT	POST	DELETE
Service capabilities for a contact	/ {userId}/contactCapabilities/{contactId}	6.4	all_{apiVersion}, or contact	n/a	n/a	n/a

**Table 3: Required scope values for: Retrieving of service capabilities for a contact**

## G.1.2 Use of 'acr:auth'

This section specifies the use of 'acr:auth' in place of an end user identifier in a resource URL path.

An 'acr' URI of the form 'acr:auth', where 'auth' is a reserved keyword MAY be used to avoid exposing a real end user identifier in the resource URL path.

A client MAY use 'acr:auth' in a resource URL in place of the {userId} resource URL variable in the resource URL path, when the RESTful Capability Discovery API is used in combination with [Autho4API\_10].

In the case the RESTful Capability Discovery API supports [Autho4API\_10], the server:

- SHALL accept 'acr:auth' as a valid value for the resource URL variable {userId}.

SHALL conform to [REST\_Common\_TS] section 5.8.1.1 regarding the processing of 'acr:auth'

## Appendix H. Feature Tag Mapping Table (Normative)

In order to make the use of the Capability Discovery API for developers simpler and less error-prone, it is proposed that developers just need to use the proposed strings in the first row. The server SHALL map the strings to the respective Tags dependent on which of both, the SIP OPTIONS or Presence Capability Discovery mechanism, is used.

Feature Tag Mapping Table		
String identifying the Service at API level	Tag	SIP OPTIONS Tag
	Service Tuple	Presence Service Tuple
StandaloneMessaging	Tag	+g.3gpp.icsi-ref="urn:urn-7:3gpp-service.ims.icsi.oma.cpm.msg; urn:urn-7:3gpp-service.ims.icsi.oma.cpm.largemsg"
	Service Tuple	Service-id: org.3gpp.urn:urn-7:3gpp-application.ims.iari.rcs.sm Version: 1.0
Chat	Tag	+g.3gpp.iari-ref="urn:urn-7:3gpp-application.ims.iari.rcse.im"
	Service Tuple	Service-id: org.openmobilealliance:IM-session Version : 1.0
StoreAndForwardGroupChat	Tag	+g.3gpp.iari-ref="urn:urn-7:3gpp-application.ims.iari.rcs.fullsfgroupchat"
	Service Tuple	Service-Id: org.3gpp.urn:urn-7:3gpp-application.ims.iari.rcs.fullsfgroupchat Version: 1.0
FileTransfer	Tag	+g.3gpp.iari-ref="urn:urn-7:3gpp-application.ims.iari.rcse.ft"
	Service Tuple	Service-id: org.openmobilealliance:File-Transfer Version : 1.0
FileTransferThumbnail	Tag	+g.3gpp.iari-ref="urn:urn-7:3gpp-application.ims.iari.rcs.ftthumb"
	Service Tuple	Service-id: org.3gpp.urn:urn-7:3gpp-application.ims.iari.rcs.ftthumb Version : 1.0
FileTransferStoreAndForward	Tag	+g.3gpp.iari-ref="urn:urn-7:3gpp-application.ims.iari.rcs.ftstandfw"
	Service Tuple	Service-id: org.openmobilealliance:File-Transfer Version : 2.0
FileTransferViaHTTP	Tag	+g.3gpp.iari-ref="urn:urn-7:3gpp-application.ims.iari.rcs.fthttp"
	Service Tuple	Service-id: org.openmobilealliance:File-Transfer-HTTP Version : 1.0
ImageShare	Tag	+g.3gpp.iari-ref="urn:urn-7:3gpp-application.ims.iari.gsma-is"
	Service Tuple	Service-id: org.gsma.imageshare Version: 1.0
VideoShareDuringACall	Tag	+g.3gpp.cs-voice
	Service Tuple	Service-id: org.gsma.videoshare Version: 1.0
VideoShareOutsideOfAVoiceCall	Tag	+g.3gpp.iari-ref="urn:urn-7:3gpp-application.ims.iari.gsma-vs"
	Service Tuple	Service-id: org.gsma.videoshare Version: 2.0

SocialPresenceInfo	Tag	+g.3gpp.iari-ref="urn%3Aurn-7%3A3gpp-application.ims.iari.rcse.sp"
	Service Tuple	Service-id: org.3gpp.urn:urn-7:3gpp-application.ims.iari.rcse.sp Version: 1.0
CapabilityDiscoveryViaPresence	Tag	+g.3gpp.iari-ref="urn%3Aurn-7%3A3gpp-application.ims.iari.rcse.dp"
	Service Tuple	Service-id: org.3gpp.urn:urn-7:3gpp-application.ims.iari.rcse.dp Version: 1.0
IPVoiceCall	Tag	+g.3gpp.icsi-ref="urn%3Aurn-7%3A3gpp-service.ims.icsi.mmtel"
	Service Tuple	Service-id: org.3gpp.urn:urn-7:3gpp-service.ims.icsi.mmtel Version: 1.0 Media capabilities: audio, duplex
IPVideoCall	Tag	+g.3gpp.icsi-ref="urn%3Aurn-7%3A3gpp-service.ims.icsi.mmtel";video
	Service Tuple	Service-id: org.3gpp.urn:urn-7:3gpp-service.ims.icsi.mmtel Version: 1.0 Media capabilities: audio, video, duplex
GeolocationPull	Tag	+g.3gpp.iari-ref="urn%3Aurn-7%3A3gpp-application.ims.iari.rcs.geopull"
	Service Tuple	Service-id: org.3gpp.urn:urn-7:3gpp-application.ims.iari.rcs.geopull Version: 1.0
GeolocationPullUsingFileTransfer	Tag	+g.3gpp.iari-ref="urn%3Aurn-7%3A3gpp-application.ims.iari.rcs.geopullft"
	Service Tuple	Service-id: org.3gpp.urn:urn-7:3gpp-application.ims.iari.rcs.geopullft Version: 1.0
GeolocationPush	Tag	+g.3gpp.iari-ref="urn%3Aurn-7%3A3gpp-application.ims.iari.rcs.geopush"
	Service Tuple	Service-id: org.3gpp.urn:urn-7:3gpp-application.ims.iari.rcs.geopush Version: 1.0

Table 4: Feature Tag Mapping Table