

# OMA Device Management Standardized Objects Candidate Version 1.3 – 09 Oct 2012

Open Mobile Alliance OMA-TS-DM\_StdObj-V1\_3-20121009-C

Use of this document is subject to all of the terms and conditions of the Use Agreement located at http://www.openmobilealliance.org/UseAgreement.html.

Unless this document is clearly designated as an approved specification, this document is a work in process, is not an approved Open Mobile Alliance<sup>TM</sup> specification, and is subject to revision or removal without notice.

You may use this document or any part of the document for internal or educational purposes only, provided you do not modify, edit or take out of context the information in this document in any manner. Information contained in this document may be used, at your sole risk, for any purposes. You may not use this document in any other manner without the prior written permission of the Open Mobile Alliance. The Open Mobile Alliance authorizes you to copy this document, provided that you retain all copyright and other proprietary notices contained in the original materials on any copies of the materials and that you comply strictly with these terms. This copyright permission does not constitute an endorsement of the products or services. The Open Mobile Alliance assumes no responsibility for errors or omissions in this document.

Each Open Mobile Alliance member has agreed to use reasonable endeavors to inform the Open Mobile Alliance in a timely manner of Essential IPR as it becomes aware that the Essential IPR is related to the prepared or published specification. However, the members do not have an obligation to conduct IPR searches. The declared Essential IPR is publicly available to members and non-members of the Open Mobile Alliance and may be found on the "OMA IPR Declarations" list at <a href="http://www.openmobilealliance.org/ipr.html">http://www.openmobilealliance.org/ipr.html</a>. The Open Mobile Alliance has not conducted an independent IPR review of this document and the information contained herein, and makes no representations or warranties regarding third party IPR, including without limitation patents, copyrights or trade secret rights. This document may contain inventions for which you must obtain licenses from third parties before making, using or selling the inventions. Defined terms above are set forth in the schedule to the Open Mobile Alliance Application Form.

NO REPRESENTATIONS OR WARRANTIES (WHETHER EXPRESS OR IMPLIED) ARE MADE BY THE OPEN MOBILE ALLIANCE OR ANY OPEN MOBILE ALLIANCE MEMBER OR ITS AFFILIATES REGARDING ANY OF THE IPR'S REPRESENTED ON THE "OMA IPR DECLARATIONS" LIST, INCLUDING, BUT NOT LIMITED TO THE ACCURACY, COMPLETENESS, VALIDITY OR RELEVANCE OF THE INFORMATION OR WHETHER OR NOT SUCH RIGHTS ARE ESSENTIAL OR NON-ESSENTIAL.

THE OPEN MOBILE ALLIANCE IS NOT LIABLE FOR AND HEREBY DISCLAIMS ANY DIRECT, INDIRECT, PUNITIVE, SPECIAL, INCIDENTAL, CONSEQUENTIAL, OR EXEMPLARY DAMAGES ARISING OUT OF OR IN CONNECTION WITH THE USE OF DOCUMENTS AND THE INFORMATION CONTAINED IN THE DOCUMENTS.

 $\ensuremath{\text{@}}$  2012 Open Mobile Alliance Ltd. All Rights Reserved.

Used with the permission of the Open Mobile Alliance Ltd. under the terms set forth above.

# **Contents**

1. SCOPE	4
2. REFERENCES	5
2.1 NORMATIVE REFERENCES	5
2.2 Informative References	5
3. TERMINOLOGY AND CONVENTIONS	6
3.1 CONVENTIONS	
3.2 DEFINITIONS	
3.3 ABBREVIATIONS	
4. INTRODUCTION	
5. STANDARDIZED OBJECTS	
5.1 MANAGEMENT OBJECTS	
5.2 MANAGEMENT OBJECTS STANDARDIZED BY OTHER ORGANIZATIONS	
5.3 THE OMA DM MANAGEMENT OBJECTS	
5.3.1 The DM Account management object	
5.3.3 The DevInio management object	
5.3.4 Inbox	
APPENDIX A. (INFORMATIVE)	
A.1 Approved Version History	25
A.2 DRAFT/CANDIDATE VERSION 1.3 HISTORY	
APPENDIX B. STATIC CONFORMANCE REQUIREMENTS (NORMATIVE)	28
B.1 SCR FOR DM CLIENT	28
B.2 SCR FOR DM SERVER	28
APPENDIX C. MAPPING OF DEVICE MANAGEMENT PARAMETERS	29
Figures	
Figure 1: The DM Account Management Object	9
Figure 2: The DevInfo management object	16
Figure 3: The DevDetail management object	20
Tables	
Table 1: AAuthLevel Values	13
Table 2: AAuthType Values	14

# 1. Scope

This document defines a set of management objects. Some of these are mandatory for all OMA DM compliant devices and others are optional. The objects are defined using the OMA DM Device Description Framework.

### 2. References

### 2.1 Normative References

[DevDetailDDF] "OMA Device Management Detail Information Management Object DDF, Version 1.3". Open Mobile

Alliance™. OMA-SUP-MO\_DM\_DevDetail-V1\_3.

URL:http://www.openmobilealliance.org

[DevInfoDDF] "OMA Device Management Information Management Object DDF, Version 1.3". Open Mobile

Alliance<sup>TM</sup>. OMA-SUP-MO\_DM\_DevInfo-V1\_3.

URL:http://www.openmobilealliance.org

[DMAccDDF] "OMA Device Management Account Management Object DDF, Version 1.3". Open Mobile Alliance™.

OMA-SUP-MO\_DM\_DMAcc-V1\_3. URL:http://www.openmobilealliance.org

[DMBOOT] "OMA Device Management Bootstrap, Version 1.3". Open Mobile Alliance<sup>TM</sup>.

OMA-TS-DM Bootstrap-V1 3.

URL:http://www.openmobilealliance.org

[DMDICT] "OMA Device Management Dictionary", Draft Version 1.0, Open Mobile Alliance<sup>TM</sup>,

URL:http://www.openmobilealliance.org/

[DMNOTI] "OMA Device Management Notification Initiated Session, Version 1.3". Open Mobile Alliance<sup>TM</sup>.OMA-

TS-DM\_Notification-V1\_3.

URL:http://www.openmobilealliance.org

[DMPRO] "OMA Device Management Protocol, Version 1.3". Open Mobile Alliance™.

OMA-TS-DM\_Protocol-V1\_3.

URL:http://www.openmobilealliance.org

[DMREPPRO] "OMA Device Management Representation Protocol, Version 1.3". Open Mobile Alliance<sup>TM</sup>.

OMA-TS-DM\_RepPro-V1\_3,

URL:http://www.openmobilealliance.org

[DMSEC] "OMA Device Management Security, Version 1.3". Open Mobile Alliance™.

OMA-TS-DM\_Security-V1\_3.

URL:http://www.openmobilealliance.org

[DMTND] "OMA Device Management Tree and Description, Version 1.3". Open Mobile Alliance™. OMA-TS-

DM\_TND-V1\_3.

URL:http://www.openmobilealliance.org

[DMTNDS] "OMA Device Management Tree and Description Serialization, Version 1.3". Open Mobile Alliance™.

OMA-TS-DM\_TNDS-V1\_3.

URL:http://www.openmobilealliance.org

[ERELDCP] "Enabler Release Definition for OMA Client Provisioning Specifications, version 1.1". Open Mobile

 $Alliance^{\text{TM}}.\ OMA\text{-}ERELD\text{-}ClientProvisioning\text{-}V1\_1.$ 

URL:http://www.openmobilealliance.org

[RFC1766] "Tags for the Identification of Languages". H. Alvestrand. March 1995.

URL:http://www.ietf.org/rfc/rfc1766.txt

[RFC2119] "Key words for use in RFCs to Indicate Requirement Levels", S. Bradner, March 1997,

URL:http://www.ietf.org/rfc/rfc2119.txt

[SCRRULES] "SCR Rules and Procedures", Open Mobile Alliance™, OMA-ORG-SCR\_Rules\_and\_Procedures,

URL:http://www.openmobilealliance.org/

[w7] "OMA w7 Application Characteristic for DM Version 1.0". Open Mobile Alliance™.

 $OMA-w7-Application-Characteristic-for-DM-V1\_0.$ 

URL:http://www.openmobilealliance.org

### 2.2 Informative References

None.

# 3. Terminology and Conventions

### 3.1 Conventions

The key words "MUST", "MUST NOT", "REQUIRED", "SHALL", "SHALL NOT", "SHOULD", "SHOULD NOT", "RECOMMENDED", "MAY", and "OPTIONAL" in this document are to be interpreted as described in [RFC2119].

All sections and appendixes, except "Scope" and "Introduction", are normative, unless they are explicitly indicated to be informative.

Any reference to components of the DTD's or XML snippets is specified in this typeface.

### 3.2 Definitions

Kindly consult [DMDICT] for all definitions used in this document.

### 3.3 Abbreviations

Kindly consult [DMDICT] for all abbreviations used in this document.

# 4. Introduction

Other OMA DM specifications define the syntax and semantics of the OMA DM protocol. However, the usefulness of such a protocol would be limited if the managed entities in devices required different data formats and displayed different behaviors. To avoid this situation this specification defines a number of mandatory management objects for various uses in devices.

# 5. Standardized Objects

# 5.1 Management Objects

This specification uses the graphical notation as defined in [DMTND]. All the MO defined in this specification uses the extended syntax in the DDF Files as defined in [DMTND].

### 5.2 Management objects standardized by other organizations

OMA DM has been designed so that existing management objects can be managed. These existing management objects have typically already been standardized by other standards organizations.

# 5.3 The OMA DM management objects

Clients implementing OMA DM MUST support DM Account management object, DevInfo management object, DevDetail management object and Inbox management object. OMA DM servers MUST support all four management objects as well.

Management Object	Client Support	Server Support	Description
DMAcc	MUST	MUST	Settings for the DM client in a managed device.
DevInfo	MUST	MUST	Device information for the OMA DM server. Sent from the client to the server.
DevDetail	MUST	MUST	General device information that benefits from standardization.
Inbox	MUST	MUST	Reserved URI where the device SHOULD use the management object identifier to identify the absolute URI.

The difference between DevInfo and DevDetail is that the DevInfo parameters are needed by the management server for problem free operation of the OMA DM protocol. The DevInfo object is sent from client to server in the beginning of every session.

DevDetail contains other device specific parameters that benefits from being standardized and mandatory. The only difference is that these parameters are not sent from client to server automatically. Instead, these parameters are managed by servers as any other parameters and can be manipulated using OMA DM commands.

# 5.3.1 The DM Account management object

The management object is used to manage settings for OMA DM protocol.

Management object identifier: urn:oma:mo:oma-dm-dmacc:1.1

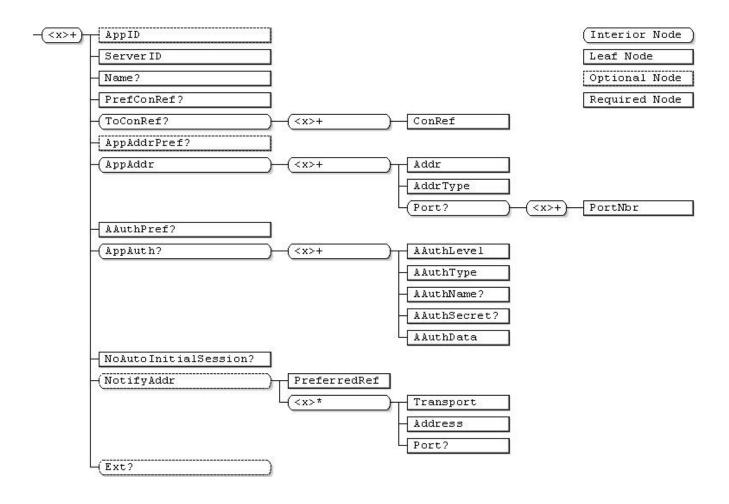


Figure 1: The DM Account Management Object

Parameters are also described in Device Management Application Characteristic registration document [w7] which is used as a part of OMA Client Provisioning specifications [ERELDCP]. General mapping rules of OMA Client Provisioning parameters are described in [DMBOOT]. When the DM Account parameters are derived from OMA Client Provisioning w7 document, see more information about parameter mapping in Appendix C.

The complete DDF description of this management object can be found in [DMAccDDF].

The DM Account Managed Object shown in Figure 1 may be located anywhere in the DM Tree. While there may be business cases for locating the DM Account Managed Object in a location other than at the root of the DM Tree, for most device management scenarios locating the DM Account Managed Object at the root of the DM Tree will meet the needs of the industry. Therefore it is recommended the DM Account Managed Object be located in the DM Tree as the URI 'DMAcc'.

An example for DM account URI under a fixed location is 'DMAcc/<x>/.....'.

The optional DMAcc node is an interior node acts as a placeholder for one or more DM Accounts as defined below:

Occurrence: ZeroOrOne

Format: Node

Access Types: Get

Values: N/A

#### .../<x>

Status	Occurrence	Format	Min. Access Types
Required	OneOrMore	node	Get

This interior node acts as a placeholder for one or more accounts or for a fixed node. Management Object Identifier for the DMAcc MO MUST be: "urn:oma:mo:oma-dm-dmacc:1.1".

#### **AppID**

Status	Occurrence	Format	Min. Access Types
Optional	One	chr	Get

This optional node specifies the application ID for device management account object. The value of this node, if present, MUST be 'w7'.

#### ServerID

Status	Occurrence	Format	Min. Access Types
Required	One	chr	Get

This node specifies a server identifier for management server used in the management session.

#### Name

Status	Occurrence	Format	Min. Access Types
Required	ZeroOrOne	chr	Get

This node specifies user displayable name for the management server.

#### **PrefConRef**

Status	Occurrence	Format	Min. Access Types
Required	ZeroOrOne	chr	Get

This node specifies a reference to preferred connectivity. It is expected that either a URI to proxy or NAP MO is specified, but other, implementation-specific connectoids MAY be referenced.

#### **ToConRef**

Status	Occurrence	Format	Min. Access Types
Required	ZeroOrOne	node	Get

This interior node is used to allow application to refer to a collection of connectivity definitions. Several connectoids MAY be listed for a given application under this interior node.

#### ToConRef/<x>

Status	Occurrence	Format	Min. Access Types
Required	OneOrMore	node	Get

This interior node acts as a placeholder for one or more connectivity parameters.

#### ToConRef/<x>/ConRef

Status	Occurrence	Format	Min. Access Types
Required	One	chr	Get

This node indicates the linkage to connectivity parameters, specified either as an URI to an MO or as an implementation-specific identifier.

#### AppAddrPref

Status	Occurrence	Format	Min. Access Types
Optional	ZeroOrOne	chr	Get

This node specifies a reference to preferred Management Server address. The preferred Management Server address is specified as a "AppAddr/<X>/Addr" URI in the node. The DM Client SHOULD connect to the address referenced from this node, but the DM Client MAY access to another Management Server address which is specified in the "AppAddr/<X>" in case of the preferred Management Server address is invalid or not available.

#### AppAddr

Status	Occurrence	Format	Min. Access Types
Required	One	node	Get

This interior node is used to specify multiple Management Server addresses.

#### AppAddr/<x>

Status	Occurrence	Format	Min. Access Types
Required	OneOrMore	node	Get

This interior node acts as a placeholder for separating one or more Server Addresses.

#### AppAddr/<x>/Addr

Status	Occurrence	Format	Min. Access Types
Required	One	chr	Get

This node specifies a Management Server address dependent upon AddrType.

#### AppAddr/<x>/AddrType

Status	Occurrence	Format	Min. Access Types
Required	One	chr	Get

This node specifies a Management Server address type. Valid values are: "URI", "IPv4" or "IPv6".

#### AppAddr/<x>/Port

Status	Occurrence	Format	Min. Access Types
Required	ZeroOrOne	node	Get

This interior node acts as a placeholder for aggregating one or more Port settings.

#### AppAddr/<x>/Port/<x>

Status	Occurrence	Format	Min. Access Types
Required	OneOrMore	node	Get

This interior node acts as a placeholder for aggregating one or more Port settings.

#### AppAddr/<x>/Port/<x>/PortNbr

Status	Occurrence	Format	Min. Access Types
Required	One	chr	Get

This node specifies port number. The port number MUST be a decimal number and must fit within the range of a 16 bit unsigned integer.

#### **AAuthPref**

Status	Occurrence	Format	Min. Access Types
Required	ZeroOrOne	chr	Get

This is a string-valued node whose possible value is exactly one of the names of the various possible authentication types (AAuthType values). E.g. "DIGEST". If this node is present, the client SHOULD use this authentication type when connecting to the server. The use of this node is intended to reduce the number of round trips between client and server that would be caused by authentication challenges. If the value is empty, the default behaviour is to indicate the authentication mechanism negotiated in the previous session if one exists.

See <x>/AppAuth/<x>/AAuthTypes in this section for possible values of this node.

#### **AppAuth**

Status	Occurrence	Format	Min. Access Types
Required	ZeroOrOne	node	Get

This node specifies authentication information.

#### AppAuth/<x>

Status	Occurrence	Format	Min. Access Types
Required	OneOrMore	node	Get

This interior node acts as a placeholder for one or more authentication settings.

To ensure against misalignment of credentials with their correct Authentication Level (<X>/AppAuth/<X>/AAuthLevel) and avoid unnecessary processing within Device, the node name used for this node SHOULD be the value of AAuthLevel node under it,

For example:

<NodeName>AppAuth</NodeName>

<NodeName>CLCRED</NodeName>

<NodeName>AAuthLevel</NodeName>

<Value>CLCRED</Value>

Note that this interior node SHOULD be appeared only once for each same AAuthLevel value.

#### AppAuth/<x>/AAuthLevel

Status	Occurrence	Format	Min. Access Types
Required	One	chr	Get

This node specifies the authentication level.

#### Values:

	Status	Interpretation
CLCRED	Optional	Credentials DM Client uses to authenticate itself to the OMA DM Server at the DM protocol level.
SRVCRED	Optional	Credentials DM Server uses to authenticate itself to the OMA DM Client at the DM protocol level.
NOTICRED	Optional	Credentials DM Server uses to authenticate itself to the OMA DM Client at the DM Notification message level
MACCRED	Optional	Credentials for MAC authentication.  See 'Transport Neutral Integrity' section of [DMSEC] for more detailed information.  NOTE: If this AAuthLevel is selected, only HMAC is valid value for AAuthType.
OBEX	Optional	Credentials for OBEX authentication.  NOTE: If this AAuthLevel is selected only HTTP-BASIC, HTTP-DIGEST and TRANSPORT are valid values for AAuthType.
НТТР	Optional	Credentials for HTTP (/WSP) authentication.  NOTE: If this AAuthLevel is selected only HTTP-BASIC, HTTP-DIGEST and TRANSPORT are valid values for AAuthType.

**Table 1: AAuthLevel Values** 

#### AppAuth/<x>/AAuthType

Status	Occurrence	Format	Min. Access Types
Required	One	chr	Get

This node specifies the authentication type.

#### Values:

	Status	Interpretation
HTTP-BASIC	Optional	HTTP basic authentication done according to RFC 2617.
HTTP-DIGEST	Optional	HTTP digest authentication done according to RFC 2617.
BASIC	Optional	DM 'syncml:auth-basic' authentication as specified in [DMSEC].
DIGEST	Optional	DM 'syncml:auth-md5' authentication as specified in [DMSEC].
DIGEST-SHA256	Optional	DM'syncml:auth-sha256' authentication as specified in [DMSEC], or digest calculation on DM Notification as specified in [DMNOTI] if AuthLevel is 'NOTICRED'
НМАС	Optional	DM 'syncml:auth-MAC' authentication as specified in [DMSEC].
TRANSPORT	Optional	Secure Transport authentication is used. Transport layer authentication is beyond the scope of OMA DM Security.

**Table 2: AAuthType Values** 

#### AppAuth/<x>/AAuthName

Status	Occurrence	Format	Min. Access Types
Required	ZeroOrOne	chr	Get

This node specifies the authentication name.

#### AppAuth/<x>/AAuthSecret

Status	Occurrence	Format	Min. Access Types
Required	ZeroOrOne	chr	Get

This node specifies the authentication secret.

#### AppAuth/<x>/AAuthData

Status	Occurrence	Format	Min. Access Types
Required	One	bin	No Get

This node specifies the authentication data relating to the AAuthType.

#### **NoAutoInitialSession**

Status	Occurrence	Format	Min. Access Types
Required	ZeroOrOne	bool	Get

If the NoAutoInitialSession leaf node is set to true, following completion of the DM Bootstrap operation, the DM Client MUST NOT attempt an untriggered connection to the DM Server. If set to false or omitted, the DM Client MUST conform to the normal bootstrap connection rule.

#### NotifyAddr

	Status	Occurrence	Format	Min. Access Types
C	Optional	One	node	Get

This interior node is to store contact address information for receiving DM Notification.

#### NotifyAddr/PreferredRef

Status	Occurrence	Format	Min. Access Types
Required	One	chr	Get

This node indicates the URI to locate the preferred contact address for receiving DM Notification.

#### NotifyAddr/<x>

ſ	Status	Occurrence	Format	Min. Access Types
	Required	ZeroOrMore	node	Get

This interior node is an interior node to store contact address information for receiving DM Notification.

#### NotifyAddr/<x>/Transport

Status	Occurrence	Format	Min. Access Types
Required	One	chr	Get

Indicates the transport service to deliver the DM Notification message. The DM Client MUST support one of the following values. But the possible value for Transport node is not limited to pre-defined values.

Value	Description	
OMA-Push	OMA-Push transport is used.	
UDP	UDP transport is used.	

#### NotifyAddr/<x>/Address

Status	Occurrence	Format	Min. Access Types
Required	One	chr	Get

Indicates the address to reach the DM Client for sending DM Notification message.

#### NotifyAddr/<x>/Port

Status	Occurrence	Format	Min. Access Types
Required	ZeroOrOne	int	Get

Indicates the port number to reach the DM Client for sending DM Notification message if it is necessary for the transport.

#### Ext

Status	Occurrence	Format	Min. Access Types
Optional	ZeroOrOne	node	Get

This interior node is where child nodes pertaining to specialized DM Server behaviour and the vendor specific information about device management application are placed (vendor meaning application vendor, device vendor, OS vendor etc.). Use of this sub tree can be mandated by other enablers or external standards.

Vendor specific information MUST be identified by a vendor specific name. The tree structure under the vendor identified is not defined and can therefore include a non-standard sub-tree.

## 5.3.2 The DevInfo management object

Management object identifier: urn:oma:mo:oma-dm-devinfo:1.1 DevInfo MO MUST be associated with the following fixed URI: "./DevInfo".

The following figure shows an overview of the DevInfo management object.

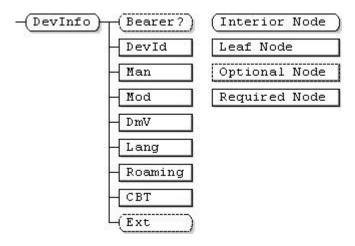


Figure 2: The DevInfo management object

The nodes making up DevInfo have the following meanings:

#### DevInfo

Status	Occurrence	Format	Min. Access Types
Required	One	node	Get

This required interior node specifies the unique object id of the DevInfo management object. Management Object Identifier for the DevInfo MO MUST be: "urn:oma:mo:oma-dm-devinfo:1.1".

#### DevInfo/Bearer

Status	Occurrence	Format	Min. Access Types
Optional	ZeroOrOne	node	Get

An optional, interior node in which items related to the bearer (CDMA, etc.) are stored. Use of this sub tree can be mandated by other standards.

#### DevInfo/DevId

Status	Occurrence	Format	Min. Access Types
Required	One	chr	Get

A unique identifier for the device. This value SHOULD be globally unique and MUST be formatted as a URN as specified for the <LocURI> element in [DMREPPRO].

#### DevInfo/Man

Status	Occurrence	Format	Min. Access Types
Required	One	chr	Get

The manufacturer identifier.

#### DevInfo/Mod

Status	Occurrence	Format	Min. Access Types
Required	One	chr	Get

A model identifier (manufacturer specified string).

#### DevInfo/DmV

Status	Occurrence	Format	Min. Access Types
Required	One	chr	Get

OMA device management client version identifier (manufacturer specified string).

#### DevInfo/Lang

Status	Occurrence	Format	Min. Access Types
Required	One	chr	Get

The current language setting of the device. The syntax of the language tags and their use are defined in [RFC1766]. Language codes are defined by ISO in the standard ISO639-2.

#### DevInfo/Roaming

Status	Occurrence	Format	Min. Access Types
Required	One	int	Get

This node indicated the current roaming status for the current DM session.

The following values are valid:

Value	Description	
0	Current DM session is not over a roaming connection.	
1	Current DM session is over a roaming connection	
2	It is unknown if the current DM Session is over a roaming connection.	

#### DevInfo/CBT

Status	Occurrence	Format	Min. Access Types
Required	One	int	Get

This node provides bearer type information over which the DM session is currently being carried. The content of this node is an integer with the value in range from 0 to 255, and currently the following values are allocated for different bearer types. For the bearer types not covered in this version of specification the value '0' (Other Bearer Type) MUST be used.

Bearer	Technology	Value
Other Bearer Type		0
3GPP Circuit Switched Bearer		1
3GPP Packet Switched Bearer	GERAN	2
	UTRAN / HSPA	3
	LTE	4
	LTE-Advanced	5
	I-WLAN 3GPP IP Access	6
	Other	7
3GPP2 CDMA Packet Data Bearer	1X / HRPD	8
	UMB	9
	Other	10
WLAN		11
DSL		12
WiMAX		13
Bluetooth		14
Ethernet		15
IrDA		16
LOCAL	DM Server on Smart Card	17

#### DevInfo/Ext

Status	Occurrence	Format	Min. Access Types
Optional	One	node	Get

An optional, interior node, designating the only branch of the DevInfo sub tree into which extensions can be added, permanently or dynamically.

The complete DDF description of this management object can be found in [DevInfoDDF].

### 5.3.3 The DevDetail management object

Management object identifier: urn:oma:mo:oma-dm-devdetail:1.1

DevDetail MO MUST be associated with the following fixed URI: "./DevDetail".

The following figure shows an overview of the DevDetail management object.

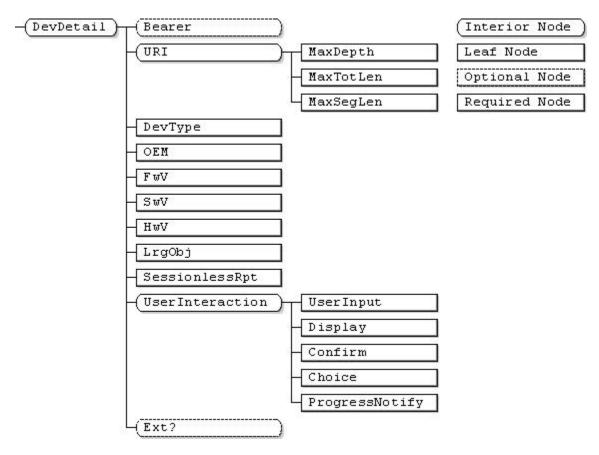


Figure 3: The DevDetail management object

The nodes making up DevDetail have the following meanings:

#### **DevDetail**

Status	Occurrence	Format	Min. Access Types
Required	One	node	Get

This interior node specifies the unique object id of the DevDetail management object. Management Object Identifier for the DevDetail MO MUST be: "urn:oma:mo:oma-dm-devdetail:1.1".

#### DevDetail/Bearer

Status	Occurrence	Format	Min. Access Types
Optional	One	node	Get

An optional, interior node, designating a branch of the DevDetail sub tree into which items related to the bearer (CDMA, etc.) are stored. Use of this sub tree can be mandated by other standards.

#### DevDetail/URI

Status	Occurrence	Format	Min. Access Types
Required	One	node	Get

This interior node holds URI related information.

#### DevDetail/URI/MaxDepth

Status	Occurrence	Format	Min. Access Types
Required	One	chr	Get

Specifies the maximum depth of the management tree supported by the device. The maximum depth of the tree is defined as the maximum number of URI segments that the device supports. The value is a 16 bit, unsigned integer encoded as a numerical string. The value '0' means that the device supports a tree of 'unlimited' depth.

#### DevDetail/URI/MaxTotLen

Status	Occurrence	Format	Min. Access Types
Required	One	chr	Get

Specifies the maximum total length of any URI used to address a node or node property. The maximum total length of a URI is defined as the largest total number of characters making up the URI which the device can support. Note that depending on the character set this might not be the same as the number of bytes. The value is a 16 bit, unsigned integer encoded as a numerical string. The value '0' means that the device supports URI of 'unlimited' length.

#### DevDetail/URI/MaxSegLen

Status	Occurrence	Format	Min. Access Types
Required	One	chr	Get

Specifies the maximum total length of any URI segment in a URI used to address a node or node property.

The maximum total length of a URI segment is defined as the largest number of characters which the device can support in a single URI segment. Note that depending on the used character set this might not be the same as the number of bytes. The value is a 16 bit, unsigned integer encoded as a numerical string. The value '0' means that the device supports URI segments of 'unlimited' length.

#### DevDetail/DevType

Status	Occurrence	Format	Min. Access Types
Required	One	chr	Get

Device type, for example PDA, pager, or phone.

#### DevDetail/OEM

Status	Occurrence	Format	Min. Access Types
Required	One	chr	Get

Original Equipment Manufacturer of the device.

#### DevDetail/FwV

Ī	Status	Occurrence	Format	Min. Access Types
Ī	Required	One	chr	Get

Firmware version of the device.

#### DevDetail/SwV

Status	Occurrence	Format	Min. Access Types
Required	One	chr	Get

Software version of the device.

#### DevDetail/HwV

Status	Occurrence	Format	Min. Access Types
Required	One	chr	Get

Hardware version of the device.

#### DevDetail/LrgObj

Status	Occurrence	Format	Min. Access Types	
Required	One	bool	Get	

Indicates whether the device supports the OMA DM Large Object Handling specification, as defined in [DMPRO].

#### DevDetail/SessionlessRpt

Status	Occurrence	Format	Min. Access Types	
Required	One	bool	Get	

This node indicates whether or not the DM Client supports the sessionless reporting feature.

#### **DevDetail/UserInteraction**

Status	Occurrence	Format	Min. Access Types
Required	One	node	Get

This interior node is a placeholder for the user interaction leaf nodes.

#### DevDetail/UserInteraction/UserInput

Status	Occurrence	Format	Min. Access Types
Required	One	bool	Get

Indicates whether the device supports the User Input Alert, as defined in [DMPRO].

#### DevDetail/UserInteraction/Display

Status	Occurrence	Format	Min. Access Types
Required	One	bool	Get

Indicates whether the device supports the Display Alert, as defined in [DMPRO].

#### DevDetail/UserInteraction/Confirm

Status	Occurrence	Format	Min. Access Types
Required	One	bool	Get

Indicates whether the device supports the Confirmation Alert, as defined in [DMPRO].

#### DevDetail/UserInteraction/Choice

	Status	Occurrence	Format	Min. Access Types
ĺ	Required	One	bool	Get

Indicates whether the device supports the Choice Alert, as defined in [DMPRO].

#### DevDetail/UserInteraction/ProgressNotify

Status	Occurrence	Format	Min. Access Types
Required	One	bool	Get

Indicates whether the device supports the Progress Notification Alert, as defined in [DMPRO].

#### DevDetail/Ext

Status	Occurrence	Format	Min. Access Types	
Optional	ZeroOrOne	node	Get	

An optional, interior node, designating the only branch of the DevDetail sub tree into which extensions can be added, permanently or dynamically.

It is RECOMMENDED that the combination of HwV, SwV, FwV, Man, Mod, and OEM provide a unique signature identifying the specific version of software, thus providing a means for other implementations to make special provisions based on that identification.

The complete DDF description of this management object can be found in [DevDetailDDF].

#### 5.3.4 Inbox

Management object identifier: urn:oma:mo:oma-dm-inbox:1.0

Inbox is designed to be used when the DM Server wants the DM Client to choose where to create a management object in the management tree. To have the DM Client perform this action, the DM Server will add a MO using TNDS to the 'Inbox' URI, and the DM Client MUST add this MO into the DM tree using a location of DM Client's choice.

For example, an operator would put a DMAcc and some connectivity MO into a single TNDS object, which in turn would be the data for an Add operation in a Bootstrap Message. This Bootstrap Message could then be provided via WAP Push or via a smartcard to a device for the DM Client to process. Since the DM Server may not know precisely where the DMAcc needs to reside, it will use the Inbox for the destination of the Add. How the DM Client will decide the location of the MO in the DM Tree is up to the DM Client, but might be chosen by the MOID of the new MO.

Inbox MUST be associated with the following fixed URI: "Inbox" Inbox MUST be supported by the DM Client.

DM Clients MUST only permit the *Add* operation on "Inbox". A DM Client MUST return the status code "Command not allowed" (405) in response to any command other than Add with targets "Inbox".

Inbox MUST support the ACL Runtime Property. The Inbox ACL property MUST be used to set access rights to DM Servers that are allowed to use this feature.

Inbox MUST only be used with TNDS objects [DMTNDS] - non-TNDS objects MUST be rejected with "Unsupported media type or format." (415).

Inbox MUST NOT support any child nodes. Commands that address child nodes of Inbox MUST be rejected with "Forbidden" (403).

The DM Client MUST copy the location of the new MO into the TargetRef element [DMREPPRO] in the returned Status command.

An example that illustrates the usage of the Inbox functionality is provided below

```
<Add>
  <CmdID>4</CmdID>
  <Ttem>
    <Target>
       <LocURI>Inbox</LocURI>
    </Target>
    <Meta>
       <Format xmlns='syncml:metinf'>xml</Format>
       <Type xmlns='syncml:metinf'>
           application/vnd.syncml.dmtnds+xml
       </Type>
    </Meta>
    <Data>
        ... TNDS encoded Object ...
    </Data>
  </Item>
</Add>
```

# Appendix A.

# (Informative)

# A.1 Approved Version History

Reference	Date	Description
N/A	N/A	No prior 1.3 version

# A.2 Draft/Candidate Version 1.3 History

Document Identifier	Date	Sections	Description
Draft versions	15 Oct 2008	All	Baseline to v1.3., using OMA-TS-DM_StdObj-V1_2_1-20080617-A
OMA-TS-DM_StdObj-V1_3	13 Apr 2009	5.3	Applied OMA-DM-DM13-2009-0005-CR_Bootstrap_Connect
	06 Jul 2009	5.3.1.8	Applied OMA-DM-DM13-2009-0036R02- CR_DMAcc_Authentication_Node_Naming
			OMA-DM-DM13-2009-0040-CR_DMAcc_Diagram
	09 Sep 2009	All	Applied OMA-DM-DM13-2009-0059R02-CR_Enhance_DevDetail
	28 Oct 2009	All	Applied OMA-DM-DM13-2009-0105R01-CR_Inbox_Only_Add
			OMA-DM-DM13-2009-0092-CR_Inbox_Not_Optional
			OMA-DM-DM13-2009-0074R02-CR_Add_StdObj_Tables
	17 Nov 2009	All	Applied OMA-DM-DM13-2009-0047R04-CR_DMAcc_Node_Name_Rooting OMA-DM-DM13-2009-0088R01-CR_StdObj_Bug_Fixes,
			OMA-DM-DM13-2009-0109R01-CR_StdObj_Cleanup
	02 Dec 2009	All	Corrected tables for node descriptions.
	28 Dec 2009	All	Applied OMA-DM-DM13-2009-0129-CR_StdObj_Missing_Nodes
	29 Dec 2009		Moved the URI text to the correct spot of DevDetail.
	13 Jan 2010	All	Applied OMA-DM-DM13-2009-0140R01-CR_StdObj_Diagrams
			DSO editorial clean-up
	14 Jan 2010	5.3.3	Applied OMA-DM-DM13-2010-0003-CR_DevDetail_Missing_Nodes
	04 Feb 2010	5.3.3	Applied OMA-DM-DM13-2010-0007R05-CR_Bearer_Type OMA-DM-DM13-2010-0005-CR_StdObj_SCR_Version_Fix OMA-DM-DM13-2009-0124R01-CR_RoamingInfo
			OMA-DM-DM13-2009-0120R02-CR_Inbox_Usage_Clarification.doc OMA-DM-DM13-2010-0032R01-CR_Inbox_Fixes.doc OMA-DM-DM13-2010-0019- CR_Correct_Description_For_Inbox_Mandatory.zip
	11 Feb 2010	All	Editorial clean-up of formatting by DSO
	15 Apr 2010	All	Applied OMA-DM-DM13-2010-0041-CR_StdObj_Cleanup
			OMA-DM-DM13-2010-0058-CR_Improve_Inbox_in_StdObj
	16 Apr 2010	All	Really applied OMA-DM-DM13-2010-0058-CR_Improve_Inbox_in_StdObj.
	26 Apr 2010	2.1	Formatting of one hyperlink
	04 May 2010	All	Applied OMA-DM-DM13-2010-0073-CR_Remove_Nonce_Resync
			Formatting of a few tables borders, double quotes changed to single quotes
Candidate version OMA-TS-DM_StdObj-V1_3	25 May 2010	N/A	Status changed to Candidate by TP  Ref # OMA-TP-2010-0221- INP_DM_V1.3_ERP_and_ETR_for_Candidate_approval

Document Identifier	Date	Sections	Description
Draft version	25 Aug 2010	5.3.3	Applied
OMA-TS-DM_StdObj-V1_3	201148 2010	0.0.0	OMA-DM-DM13-2010-0052R02-CR_BearerTypeTable
Candidate version	07 Dec 2010	N/A	Status changed to Candidate by TP
OMA-TS-DM_StdObj-V1_3	0, 200 2010	1,11	Ref #OMA-TP-2010-0502-
			INP_DM_V1_3_ERP_and_ETR_for_Candidate_re_approval
Draft versions	18 Jul 2011	5.3.3	Applied
OMA-TS-DM_StdObj-V1_3			OMA-DM-DM13-2011-0065-CR_Remove_Obex_bearer
			Editorial: 2011 template
	20 Jul 2011	5.3.1	Applied
		5.3.3	OMA-DM-DM13-2011-0064-CR_AuthLevelForNotification
			As per AI DM-2011-A034: BlueTooth changed to Bluetooth
	15 Sep 2011	5.3.1	Applied
			OMA-DM-DM13-2011-0077-CR_Name_Case_Cleanup
			OMA-DM-DM13-2011-0078R01- CR_Bug_fix_for_DM_Account_MO
	21 Oct 2011	5.3, App C	Applied
	21 001 2011	3.3, Арр С	OMA-DM-DM13-2011-0097-CR_Sec5_3_Fix
			OMA-DM-DM13-2011-0079R02-CR_Preferred_Connection_Address
	28 Nov 2011	2.1, 5.3.2,	Applied
	2011012011	5.3.3	OMA-DM-DM13-2011-0103R02-CR_Deleting_Roaming_and_CBT
			Sorting of references in alphabetical and numerical order
	23 Dec 20111	5.3.3	Applied
			OMA-DM-DM13-2011-0123-
			CR_Sessionless_Reporting_Support_in_DevDetail
	17 Jan 2012	2, 3, 5.3	Applied
			OMA-DM-DM13-2011-0138R03-CR_CONR_StdObj
	Feb 31 Jan 2012	All	Applied OMA-DM-DM13-2012-0016- CR_CONR_Add_MACCRED_AAuthLevel
			Applied 2012 TS template according to AI DM-2012-A008 + added reference to SCRRULES and deleted reference to IOPPROC accordingly
			Restored cross-references in the whole document.
			Applied 2012 template to introduction section.
			Removed unused reference according to Action Item DM-2012-A015.
	07 Feb 2012	5.1	Applied
			OMA-DM-DM13-2012-0023R01-CR_StdObj_DDFNotation_Graph
	08 Feb 2012	5.1	Applied
			OMA-DM-DM13-2012-0032R01-CR_DMStdObj_Move_DDFNotation
	15 Feb 2012	All	Applied
			OMA-DM-DM13-2012-0005R04-CR_ReformatDM13StdObjs
			(according to comment made in the DM R&A)
			OMA-DM-DM13-2012-0064-CR_CBT_node_DevInfobugFix Modified the blue background color of the example box in 5.3.3
	22 Feb 2012	5.3.2	Applied  Applied
	22 100 2012	3.3.4	OMA-DM13-2012-0082-CR_StdObj_Editorials
			OMA-DM-DM13-2012-0062-CK_StdObj_Editorials OMA-DM-DM13-2012-0083R01-CR_TS_StdObj_URI
			OMA-DM-DM13-2012-0090-
			CR_Updated_definition_for_DMAcc_Ext
	23 and 24 Feb 2012	All	Changes made online and agreed during the DM F2F meeting in Barcelona
	25 Feb	All	Changes made online and agreed during the DM F2F meeting in Barcelona
			Section 4.1 header removed by DSO according to Action Item DM-2012-A030
	26 Feb 2012	5.3.1	Applied
			OMA-DM-DM13-2012-0010R03-CR_NotifyAddrInStdObj
			Diagram updated accordingly, using the dedicated tool

Document Identifier	Date	Sections	Description
	27 Feb 2012	5.3.1	Re-application of CR
			OMA-DM-DM13-2012-0010R03-CR_NotifyAddrInStdObj
			Figure 1 updated accordingly
Candidate version	06 Mar 2012	N/A	Status changed to Candidate by TP
OMA-TS-DM_StdObj-V1_3			Ref # OMA-TP-2012-0084-
			INP_DM_V1_3_ERP_and_ETR_for_Candidate_re_approval
Draft Version	02 Oct 2012	5.3.4	Re-application of CR
OMA-TS-DM_StdObj-V1_3			OMA-DM-DM13-2012-0083R01-CR_TS_StdObj_URI
			Missing changes updated accordingly
Candidate Version	09 Oct 2012	n/a	Status changed to Candidate by TP
OMA-TS-DM_StdObj-V1_3			TP Ref # OMA-TP-2012-0368R01-
			INP_DM_V1_3_ERP_and_ETR_for_Candidate_re_approval

# Appendix B. Static Conformance Requirements

(Normative)

The notation used in this appendix is specified in [SCRRULES].

### **B.1** SCR for DM Client

Item	Function	Reference	Requirement
SCR-DM-STDOBJ-C-001-M	Support of DevInfo object	Section 5.3.2	
SCR-DM-STDOBJ-C-002- M	Support of DevDetail Object	Section 5.3.3	
SCR-DM-STDOBJ-C-003-M	Support of DM Account Object	Section 5.3.1	
SCR-DM-STDOBJ-C-004- M	Support of Inbox Object	Section 5.3.4	

### B.2 SCR for DM Server

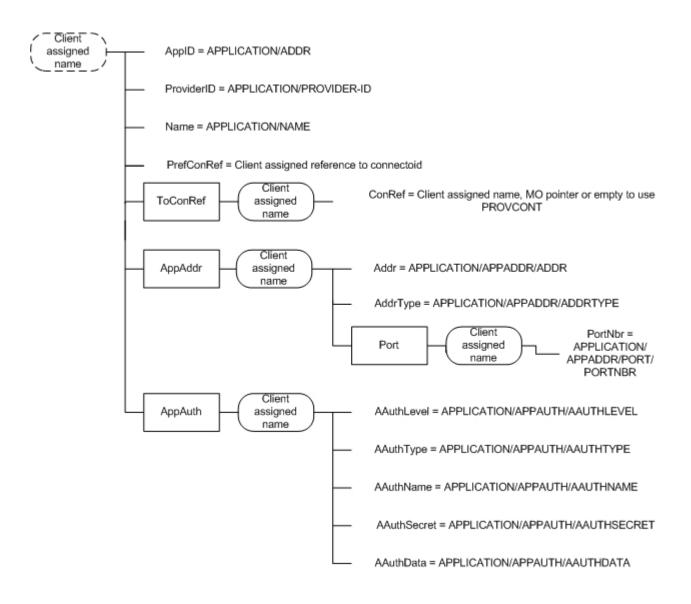
Item	Function	Reference	Requirement
SCR-DM-STDOBJ-S-001-M	Support of DevInfo object	Section 5.3.2	
SCR-DM-STDOBJ-S- 002-M	Support of DevDetail Object	Section 5.3.3	
SCR-DM-STDOBJ-S- 003-M	Support of DM Account Object	Section 5.3.1	
SCR-DM-STDOBJ-S- 004-M	Support of Inbox Object	Section 5.3.4	

# Appendix C. Mapping of Device Management parameters

In the below table the Device Management Account Management Object and Device Management Provisioning Content Application characteristic (w7) parameter correspondence is shown.

DEVICE MANAGEMENT ACCOUNT MANAGEMENT OBJECT	DM PROVISIONING CONTENT APPLICATION CHARACTERISTIC (w7)
AppID	APPID
ServerID	PROVIDER-ID
Name	NAME
PrefConRef, if multiple ToConRef/ <x>/ConRef</x>	TO-PROXY
PrefConRef, if multiple ToConRef/ <x>/ConRef</x>	TO-NAPID
AppAddrPref	N/A
AppAddr/ <x>/Addr</x>	APPADDR/ADDR
AppAddr/ <x>/AddrType</x>	APPADDR/ADDRTYPE
AppAddr/ <x>/Port/<x>/PortNbr</x></x>	APPADDR/PORT/PORTNBR
AAuthPref	N/A
AppAuth/ <x>/AAuthLevel</x>	APPAUTH/AAUTHLEVEL
AppAuth/ <x>/AAuthType</x>	APPAUTH/AAUTHTYPE
AppAuth/ <x>/AAuthName</x>	APPAUTH/AAUTHNAME
AppAuth/ <x>/AAuthSecret</x>	APPAUTH/AAUTHSECRET
AppAuth/ <x>/AAuthData</x>	APPAUTH/AAUTHDATA

The following diagram shows how information from the provisioning content and the w7 characteristic are mapped to the management tree.



Requirements for DM client when it converts the w7 APPLICATION characteristic to the management tree:

- DM Client MUST assign a unique name for the <X> (DMAcc Interior node) as specified in Section 5.3.2 in [DMBOOT]. Management server can modify this node name in some subsequent DM session.
- The DM Client MUST grant Get, Replace and Delete ACL rights to the specified ServerId for the <X> (DMAcc Interior node) as specified in Section 5.3.4 in [DMBOOT]. The provisioning server MAY modify this ACL to provide broader or narrower access in a subsequent DM session.

The values of each leaf in the DMAcc object is derived from a w7 APPLICATION characteristic as follows:

- **AppID** takes the value of the APPLICATION/APPID = w7.
- **ServerID** takes the value of APPLICATION/PROVIDER-ID
- Name takes the value of APPLICATION/NAME

- **PrefConRef** client assigned reference to connectoid, e.g. Connectivity MO or connection information maintained outside of the management tree, for example as specified within PXLOGICAL and NAPDEF.
- ToConRef/<X>/ConRef client assigned name, MO pointer or may be left empty by the DM client to use connection information maintained outside of the management tree, for example as specified within PXLOGICAL and NAPDEF.
- **AppAddr/<X>/Addr** takes the value of APPLICATION/APPADDR/ADDR
- AppAddr/<X>/AddrType takes the value of APPLICATION/APPADDR/ADDRTYPE
- AppAddr/<X>/Port/<X>/PortNbr takes the value of APPLICATION/APPADDR/PORT/PORTNBR
- AppAuth/<X>/AAuthLevel correspondence to APPLICATION/APPAUTH/AAUTHLEVEL values is as follows:

w7 APPLICATION/APPAUTH/AAUTHLEVEL	DMAcc AppAuth/ <x>/AAuthLevel</x>
APPSRV	CLCRED
CLIENT	SRVCRED
OBEX	OBEX

- AppAuth/<X>/AAuthType takes the value of APPLICATION/APPAUTH/AAUTHTYPE
- AppAuth/<X>/AAuthName takes the value of APPLICATION/APPAUTH/AAUTHNAME
- AppAuth/<X>/AAuthSecret takes the value of APPLICATION/APPAUTH/AAUTHSECRET
- AppAuth/<X>/AAuthData takes the value of APPLICATION/APPAUTH/AAUTHDATA